

Original artwork of Thomas Edison with globe. By Alexandra Galbraith, © 2018 All Rights Reserved

This image or any replica of it may not be copied, manipulated, used or reproduced in any way without express permission of the owner, Alexandra Galbraith.

Table of contents:

Foreword	Page 5
Product Disclamer	 Page 6
Metalware Finishes	 Page 7
LAMPS	
- Table Lights	Page 10 - 31
- Floor Stanards	 Page 32 - 35
WALL LIGHTING	
- Lanterns	 Page 36 - 41
- Brackets	 Page 42 - 79
ACCESSORIES	
- Shades	 Page 80 - 119
- Parts, Globes & Flush fittings	 Page 120 - 143
CEILING LIGHTS	
- Suspensions	 Page 144 - 197
- Float Lamps	 Page 198 - 203
- Lanterns	 Page 204 - 231
- Pendants	 Page 232 - 283
Glosson	Daga 204 207
Glossary	Page 296 - 297
Freight Information	 Page 298
Terms and Conditions	 Page 299 - 300
Privacy Policy	Page 301 - 302

FOREWORD

It is with great pleasure that I announce our 6th Edition of 'Catalogue of Lighting' in 2019.

Robert Kitto Lighting is continuously working on adding new fittings to our already extensive range. You may have already seen some of these lights, however, many of our fittings have been created recently, and we are proud to give them the attention they deserve, alongside some of our classics like the Frome pendant and wall bracket.

Robert Kitto's aim is to provide the best quality residential light fittings in the country. In doing so we focus on a combination of custom in house assembly, hand finished to order, by our selected team of skilled craftsmen.

We also offer a select range of imported fittings, pre-assembled ready to ship, built by companies who uphold similar values of skilled craftmenship and quality materials. I sincerely hope you enjoy browsing the pages of this 6th edition of our catalogue.





Henry Kitto *Henry Kitto*Managing Director





READ FIRST

Check the dimensions before you order, Your fitting will be made to order, so it is essential the right model and finish are chosen. It is unlikely you will be able to cancel, exchange or refund your order once production has commenced. We will not restock products which are incorrectly ordered, as in most cases the light you receive is one made especially for you.

Dimensions, Sizing and Proportions;

It's important to note that all images Robert Kitto Pty. Ltd. displays, including images on our website, in emails we send, our brochures and all other printed images have not necessarily been created to scale with each other and may not be all in correct proportions. It is your responsibility to check the correct size and shape of fittings before you place your order.

To assist in understanding the shape and size of the fittings we offer, measurements are provided in millimetres. If you ever require more information about a certain product, visit our website or contact us, we will try with our best efforts to explain the shape size, colour and materials which are used in our products.

WIDTH

The width of the fitting is between the centre of the globe holders without the shade. Shade widths are measured at the widest cross section. (Width in round items is the diameter).

DEPTH

The depth of a wall bracket or wall lantern is also known as the projection which is measured from the wall to the centre of globe holder, (not including the shade).

HEIGHT

The height of the fitting from the point where the suspension rod connects to the fitting to the lowest point, this doesn't include the shade height (unless otherwise stated), as the shades are usually your choice. The height of a table lamp or floor lamp is from the base to the globe holder.

SUSPENSION

The suspension is the diameter x length of tube for rod fittings. e.g. 12.7 x 750, would refer to a suspension 12.7mm in diameter and 750mm in height. (This may be variable, e.g. in counterweight cord suspensions).

WEIGHT

The gross weight of the fitting in kilograms. This may vary slightly by process and finish. (Weights don't include separate glasses or shades).

Please note: to get the total height for any given fitting, you will need to sum the suspension with the height, Then the height of the shades chosen may also need to be added to this.



Polished Brass (-PB)

A traditional lustrous finish high-lighting the brilliant compound of which our fittings are made from. We carefully polish each piece of brass and coat it in an UV protective, high gloss lacquer, to prevent the finish from ageing.

To maintain polished brass metal, never rub anything abrasive to the surface, and dust lightly with a soft cloth.

Old Brass (-OB)

An aged effect with character and soul. Old brass metalware is lightly buffed and prepared for treating, which we carefully apply by hand ageing chemicals to give the brass a deep honey coloured texture. The finish varies with each fitting made, not unlike wine vintages, due to different chemical strengths and temperatures. The old brass metalware is unique to each fitting. Also coated in a UV protective, high gloss lacquer, to prevent the finish from changing its appearance from its first days. To maintain old brass metal, never rub anything abrasive to the surface, and dust lightly with a soft cloth.



Black Bronze (-BB)

A traditional deep dark glossy finish which stands out on smooth surfaces and modestly masks overly decorative designs. The gleam of the chemically treated brass lustres with a coating of UV protective, high gloss lacquer, to prevent the finish from tarnishing or oxidising further.

To maintain bronze finished metal, never rub anything abrasive to the surface, and dust lightly with a soft cloth.

Antique Bronze (-AB)

An aged effect with character and soul, brass metalware is lightly roughened and prepared for treating, which we carefully apply by hand, with ageing chemicals to give the metal a rich chocolate coloured finish, the finish varies with each fitting made, not unlike wine vintages, due to different chemical strengths and temperatures. Unlike other metalware finishes, antique bronze is not lacquered, allowing the finish to continue to naturally age and patina. To care for antique bronze metal, only lightly dust it. Avoid touching the metalware as there is no lacquer to prevent finger marks. Otherwise allow the fitting to naturally patina.



Antique Nickel (-AN)

A traditional electroplated finish. We carefully polish each piece of brass, plate it in pearl satin nickel, then carefully and lightly buff the plated metal to highlight the detail in the pieces. This takes away the flat, dull finish and results in a beautiful warm antique finish, which has an excellent balance of lustre and old world feel.

To maintain antique nickel metal, never rub anything abrasive to the surface, and dust lightly with a soft cloth. Antique nickel can occasionally be cleaned with Silvo to refresh the finish.



A modern brushed dull effect, designed to enhance sleek lines and smooth contemporary components. Satin Nickel metalware is buffed and prepared for electroplating, which we then sizal to provide depth to the finish adding the modern brushed lines whilst maintaining the contemporary satin colour. Also coated in a UV protective, high gloss lacquer, to protect the finish and its smooth appearance. To maintain satin nickel metalware, never rub anything abrasive to the surface, and dust lightly with a soft cloth.





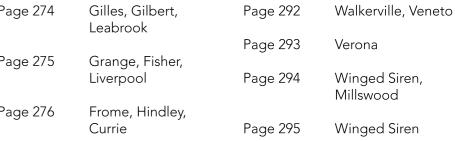
Bright Chrome (-BC)


A modern lustrous finish highlighting in detail the ornateness of decorative castings or the sleek smooth lines of simple pressed pieces. We carefully prepare each piece of brass and have it electroplated in this bright finish. The finish is bonded tightly to the raw material making it extremely durable, hence it is often recommended in humid areas including kitchens and bathrooms. To maintain bright chrome metal, never rub anything abrasive to the surface, and wipe lightly with a soft cloth.

Lamps		Wall Lig	hting	Wall Lig	hting
Page 12	Seymour, Kilkenny	Page 46	Carrington (exterior), Chesser (exterior)	Page 69	Mayo, Lincoln
Page 13	Christine, Suzanne	Do 22 17	Bellmore, Medford	Page 70	Library, Kenton
Page 14	Isobel, Chatswood,	Page 47		Page 71	Blackburn
D 45	Randwick, Bronte	Page 48	Magill, Highgate	Page 72	Chelsea, Dover,
Page 15	Bellevue, Watson, Waverley	Page 49	Magill, St. Louis, Kentish, Mackinnon	D 70	Netherby
Page 16	Cremorne, Lonsdale	Page 50	McLaren	Page 73	Glenbrook, Hurtle, Edward
Page 17	Dulwich, Cheltenham	Page 51	Coromandel,	Pages 74	Wall Sconces
Page 18	Brompton, Elliot		Regent, Kew	Page 76	Twickenham
Page 19	Clayton, Lucinda, Loxton	Page 52	Paddington (exterior), Clarendon (exterior)	Page 77	Verandah, Twickenham
Page 20	Ashbourne, Lyndhurst	Page 53	Hamlet, Vincent	Page 78	Whitmore, Wellington
Page 21	Lindfield, Killara	Page 54	Surface Mounts	Page 79	Wellington,
Page 22	Beverley, Findon	Page 56	Carrington, Gawler, Leigh, Halifax	3	Woollahra, Vintage
Page 23	Henley, Kidman	Page 57	Grange, Gilles,	Page 80	Murray, Morgan, Callington
Page 24	Gilberton, Thorngate, Camden		Gilbert, Hindley, Waymouth		
Page 25	Henry, Hamish,	Page 58	Fisher, Pirie, Liverpool		
rage 23	Harold	Page 59	Clarendon, Frome, Hindmarsh		
Page 26	Stewart, Harvey,	Page 60	Killara, Lindfield	HIII A	
Page 27	John, Norman, Maxwell	. 490 00	Walkerville		
Page 28	Russell, James, George, Philip	Page 61	Burnside, Norwood, Hyde		
Page 29	Annabel, Victoria	Page 62	Brighton, Glenelg		
Page 30	Monroe, Timothy	Page 63	Malvern, Hawthorn, Aldgate	700	
Page 31	Lydon, Samuel, Denva Nova, Nelson,	Page 64	Winged Siren, Stratford		
-	Winslow	Page 65	Juliet, Veneto,	///	
Page 34	Osmond, Eton, Hamilton	Page 66	Buxton, Millswood		
Page 35	Owen, Ferguson, Cheltenham	Page 67	Hertfordshire		
Page 36	Wall Lanterns	Page 68	Goodwood, Wayville, Blackwood		

Ceiling Lighting

Page 246	Plumbing pendants	Page 274	Gilles, Gilbert, Leabrook	
Page 248	Basket chandeliers	Page 275	Grange, Fisher,	
Page 250	Stepped basket	1 age 2/3	Liverpool	
Page 251	Chandelier	Page 276	Frome, Hindley, Currie	
Page 252	Rustic chandelier		Cume	





Page 289

Page 290


Page 291

Norwood

Aldgate

Glenelg, Brighton

Ascot, Flemington



Page 270

Page 271

Page 272

Page 273

Stirling

Lindfield

Fulham, McLaren

Killara, Paddington





Seymour bright chrome table lamp shown with an **\$1130** shade. Bases and shades only available in sets of two.

ROBERT KITTO

Wiring: 1x B22 (BC), 100 watt maximum globe holder(s). With 2.1 metres of black PVC cable with inline switch and plug.

Lamp shade dimensions: Width: 400mm Depth: 400mm Height: 550mm Weight: 2.3Kg.

Total Height: 690mm.

Table lamp base dimensions: Width: 320mm Depth: 320mm Height: 216mm. Weight: 0.7Kg





TLC1

Kilkenny table lamp shown in old brass with an SMD150 old brass shade. Hand finished in either polished brass (-PB), old brass (-OB), black bronze (-BB), satin nickel (-SN), or bright chrome (-BC).

Wiring: 1x B22 (BC), 40 watt maximum switched globe holder(s). With two metre cable and plug. Approved to Australian standards.

Width: 143mm Depth: 143mm Height: 545mm Weight: 2.0Kg.



TLC3

Christine table lamp shown in old brass with an SP1168 shade. Hand finished in either polished brass (-PB), old brass (-OB), black bronze (-BB), antique nickel (-AN), or bright chrome (-BC).

> **Wiring**: 1x B22 (BC), 60 watt maximum switched globe holder(s). With two metre cable and plug. Approved to Australian standards.

> > Width: 165mm Depth: 165mm Height: 600mm Weight: 2.9Kg.





TLC4

Suzanne table lamp shown in old brass with an **SP1SL** shade. Hand finished in either polished brass (-PB), old brass (-OB), black bronze (-BB), antique nickel (-AN), or bright chrome (-BC).

Wiring: 1x B22 (BC), 60 watt maximum switched globe

With two metre cable and plug. Approved to Australian standards.

Width: 165mm Depth: 165mm Height: 480mm Weight: 1.5Kg.





Isobel table lamp shown in old brass with an **\$504** glass shade. Hand finished in either polished brass (-PB), old brass (-OB), black bronze (-BB), antique nickel (-AN),or bright chrome (-BC).

Wiring: 1x B22 (BC), 60 watt maximum switched globe holder(s). With two metre cordset and plug. Approved to Australian standards.

Width: 160mm Depth: 160mm Height: 460mm Weight: 2.6Kg.



Bronte table lamp shown in polished brass with a **G2F** polished brass gallery and an **S501-1** glass shade. Hand finished in either polished brass (-PB), old brass (-OB), black bronze (-BB), antique nickel (-AN), or bright chrome (-BC).

Wiring: 1x B22 (BC), 60 watt maximum globe holder(s). With two metre switched cordset and plug. Approved to Australian standards.

Width: 120mm Depth: 120mm Height: 530mm Weight: 2.3Kg.



TLC7

Chatswood table lamp shown in antique nickel with an **\$3004** glass shade. Hand finished in either polished brass (-PB), old brass (-OB), black bronze (-BB), antique nickel (-AN), or bright chrome (-BC).

Wiring: 1x B22 (BC), 60 watt maximum globe holder(s). With two metre switched cordset and plug. Approved to Australian standards.

Width: 120mm Depth: 120mm Height: 310mm Weight: 1.5Kg.

TLC8

Randwick table lamp shown in antique nickel with an **\$1509** glass shade

Hand finished in either polished brass (-PB), old brass (-OB),

black bronze (-BB), antique nickel (-AN), or bright chrome (-BC).

Wiring: 1x B22 (BC), 60 watt maximum globe holder(s). With two metre switched cordset and plug. Approved to Australian standards.

Width: 120mm Depth: 120mm Height: 310mm Weight: 1.5Kg.



TLC9

Bellevue table lamp shown in polished brass. Hand finished in either polished brass (-PB), old brass (-OB), black bronze (-BB), antique nickel (-AN), or bright chrome (-BC).

Wiring: 1x B22 (BC), 60 watt maximum switched globe holder(s). With two metre cable and plug. Approved to Australian standards.

Width: 130mm Depth: 130mm Height: 420mm Weight: 1.2Kg.



TLC10

Watson table lamp shown in antique nickel.
Hand finished in either polished brass (-PB),
old brass (-OB), black bronze (-BB),
antique nickel (-AN), or bright chrome (-BC).

Wiring: 1x B22 (BC), 60 watt maximum switched globe holder(s). With two metre cable and plug. Approved to Australian standards.

Width: 130mm Depth: 130mm Height: 390mm Weight: 1.3Kg.



TLC11

Waverley table lamp shown in antique nickel. Hand finished in either polished brass (-PB), old brass (-OB), black bronze (-BB), antique nickel (-AN), or bright chrome (-BC).

Wiring: 1x B22 (BC), 60 watt maximum switched globe holder(s). With two metre cable and plug. Approved to Australian standards.

Width: 130mm Depth: 130mm Height: 420mm Weight: 1.1Kg.



Cremorne table lamp shown in antique bronze. Hand finished in either polished brass (-PB), old brass (-OB), black bronze (-BB), antique bronze (-AB), antique nickel (-AN), bright chrome (-BC) or powder coated (-PC).

ROBERT KITTO

Wiring: 1x B22 (BC), 60 watt maximum switched globe holder(s). With two metre cable and plug. Approved to Australian standards.

Width: 120mm Depth: 120mm Height: 340mm Weight: 1.8Kg.





TLC13

Lonsdale table lamp shown in old brass. Hand finished in either polished brass (-PB), old brass (-OB), black bronze (-BB), antique nickel (-AN), or bright chrome (-BC).

> Wiring: 1x B22 (BC), 60 watt maximum switched globe holder(s). With two metre cable and plug. Approved to Australian standards.

> > Width: 120mm Depth: 120mm Height: 390mm Weight: 1.9Kg.

TLC14

Dulwich table lamp shown in old brass. Hand finished in either polished brass (-PB), old brass (-OB), black bronze (-BB), antique nickel (-AN), or bright chrome (-BC).

Wiring: 1x B22 (BC), 60 watt maximum switched globe holder(s). With two metre cable and plug. Approved to Australian standards.

Width: 120mm Depth: 120mm Height: 410mm Weight: 2.6Kg.





TLC15

Cheltenham table lamp shown in old brass. Hand finished in either polished brass (-PB), old brass (-OB), black bronze (-BB), antique nickel (-AN), or bright chrome (-BC).

Wiring: 1x B22 (BC), 60 watt maximum switched globe holder(s). With two metre cable and plug. Approved to Australian standards.

Width: 135mm Depth: 135mm Height: 550mm Weight: 1.9Kg.





ROBERT KITTO

Brompton table lamp shown in old brass. Hand finished in either polished brass (-PB), old brass (-OB), black bronze (-BB), antique nickel (-AN), or bright chrome (-BC).

Wiring: 1x B22 (BC), 60 watt maximum switched globe holder(s). With two metre cable and plug. Approved to Australian standards.

Width: 145mm Depth: 145mm Height: 370mm Weight: 1.6Kg.



Elliot table lamp shown in old brass with a T.SH706-CR fabric shade. Hand finished in either polished brass (-PB), old brass (-OB), black bronze (-BB), antique bronze (-AB), antique nickel (-AN), or bright chrome (-BC).

Wiring: 1x B22 (BC), 60 watt maximum switched globe holder(s). With two metre cable and plug. Approved to Australian standards.

> Width: 165mm Depth: 165mm Height: 520mm Weight: 1.8Kg.

TLC17

TLC18

Clayton table lamp shown in antique nickel. Hand finished in either polished brass (-PB), old brass (-OB), black bronze (-BB), antique nickel (-AN), or bright chrome (-BC).

Wiring: 1x B22 (BC), 60 watt maximum switched globe holder(s). With two metre cable and plug. Approved to Australian standards.

Width: 90mm Depth: 90mm Height: 410mm Weight: 0.6Kg.



Lucinda table lamp shown in polished brass. Hand finished in either polished brass (-PB), old brass (-OB), black bronze (-BB), antique nickel (-AN), or bright chrome (-BC).

Wiring: 1x B22 (BC), 60 watt maximum switched globe holder(s). With two metre cable and plug. Approved to Australian standards.

Width:110mm Depth: 110mm Height: 410mm Weight: 0.6Kg.

TLC20

Loxton table lamp shown in antique bronze. Hand finished in either polished brass (-PB), old brass (-OB), black bronze (-BB), antique bronze (-AB), antique nickel (-AN), or bright chrome (-BC).

Wiring: 1x B22 (BC), 60 watt maximum switched globe holder(s). With two metre cable and plug. Approved to Australian standards

> Width: 130mm Depth: 130mm Height: 430mm Weight: 1.5Kg.










Lindfield table lamp shown in old brass with a G2F old brass gallery and an \$8044-6 glass shade. Hand finished in either polished brass (-PB), old brass (-OB), black bronze (-BB), antique nickel (-AN), or bright chrome (-BC).

Wiring: 1x B22 (BC), 60 watt maximum switched globe holder(s). With two metre cable and plug. Approved to Australian standards.

Width: 120mm Depth: 120mm Height: 340mm Weight: 1.6Kg.







ROBERT KITTO

Findon table lamp shown in antique nickel with an **SMD150** antique nickel shade. Hand finished in either polished brass (-PB), old brass (-OB), black bronze (-BB), antique nickel (-AN), or bright chrome (-BC).

Wiring: 1x B22 (BC), 60 watt maximum globe holder(s). With two metre switched cordset and plug. Approved to Australian standards.

Width: 143mm Depth: 143mm Height: 545mm Weight: 3.3Kg.



TLC26

Beverley table lamp shown in polished brass with an **\$310** glass shade. Hand finished in either polished brass (-PB), old brass (-OB), black bronze (-BB), antique nickel (-AN), or bright chrome (-BC).

Wiring: 1x B22 (BC), 60 watt maximum globe holder(s). With two metre switched cordset and plug. Approved to Australian standards.

Width: 143mm Depth: 143mm Height: 545mm Weight: 3.3Kg.



Henley table lamp shown in antique nickel with an **\$944** faux leather shade. Hand finished in either polished brass (-PB), old brass (-OB), black bronze (-BB), antique nickel (-AN), or bright chrome (-BC).

Wiring: 1x B22 (BC), 60 watt maximum switched globe holder(s). With two metre cable and plug. Approved to Australian standards.

Width: 165mm Depth: 165mm Height: 340mm Weight: 1.3Kg.





TLC29

Kidman table lamp shown in old brass. Hand finished in either polished brass (-PB), old brass (-OB), black bronze (-BB), antique nickel (-AN), or bright chrome (-BC).

Wiring: 1x B22 (BC), 60 watt maximum switched globe holder(s). With two metre cable and plug. Approved to Australian standards.

Width: 165mm Depth: 165mm Height: 340mm Weight: 1.4Kg.





TLC30 TLC32

Gilberton table lamp shown in antique nickel. Hand finished in either polished brass (-PB), old brass (-OB), black bronze (-BB), antique nickel (-AN), orbright chrome (-BC).

Wiring: 1x B22 (BC), 60 watt maximum switched globe holder(s). With two metre cable and plug. Approved to Australian standards.

Width: 165mm Depth: 165mm Height: 570mm Weight: 2.6Kg.



TLC31

Camden table lamp shown in old brass. Hand finished in either polished brass (-PB), old brass (-OB), black bronze (-BB), antique nickel (-AN), orbright chrome (-BC).

Wiring: 1x B22 (BC), 60 watt maximum switched globe holder(s). With two metre cable and plug. Approved to Australian standards.

> Width: 112mm Depth: 112mm Height: 450mm Weight: 1.9Kg.



Thorngate table lamp shown in old brass. Hand finished in either polished brass (-PB), old brass (-OB), black bronze (-BB), antique nickel (-AN), or bright chrome (-BC).

Wiring: 1x B22 (BC), 60 watt maximum switched globe holder(s). With two metre cable and plug. Approved to Australian standards.

Width: 165mm Depth: 165mm Height: 480mm Weight: 2.5Kg.



TLC33

Hamish table lamp shown in polished brass with an SP1158 shade. Hand finished in either polished brass (-PB), old brass (-OB),

black bronze (-BB), antique nickel (-AN), or bright chrome (-BC).

Wiring: 1x B22 (BC), 60 watt maximum switched globe holder(s). With two metre cable and plug. Approved to Australian standards.

Width: 140mm Depth: 140mm Height: 320mm Weight: 3.0Kg.



TLC34

Henry table lamp shown in antique nickel with an \$601 glass shade. Hand finished in either polished brass (-PB), old brass (-OB), black bronze (-BB), antique nickel (-AN), or bright chrome (-BC).

Wiring: 1x B22 (BC), 60 watt maximum globe holder(s). With two metre switched cordset and plug. Approved to Australian standards.

Width: 140mm Depth: 140mm Height: 320mm Weight: 3.0Kg.





Harold table lamp shown in black bronze with a CG130 black bronze cast gimbal and an \$4747 glass shade. Hand finished in either polished brass (-PB), old brass (-OB), black bronze (-BB), antique nickel (-AN), or bright chrome (-BC).

Wiring: 1x B22 (BC), 60 watt maximum switched globe holder(s). With two metre cable and plug. Approved to Australian standards.

> Width: 140mm Depth: 140mm Height: 350mm Weight: 3.0Kg.







Stewart table lamp shown in antique nickel with a G2 antique nickel gallery and an \$3133 glass shade (left), and in antique nickel with a **G4** antique nickel gallery and an **\$54** glass shade (right). Hand finished in either polished brass (-PB), old brass (-OB), black bronze (-BB), antique nickel (-AN), or bright chrome (-BC).

Wiring: 1x B22 (BC), 60 watt maximum switched globe holder(s). With two metre cable and plug. Approved to Australian standards.

Width: 140mm Depth: 140mm Height: 330mm Weight: 2.0Kg.

TLC37

Harvey table lamp shown in polished brass with an ABG130 polished brass gimbal and a SGC12-OG glass shade. Hand finished in either polished brass (-PB), old brass (-OB), black bronze (-BB), antique nickel (-AN), or bright chrome (-BC).

Wiring: 1x B22 (BC), 60 watt maximum switched globe holder(s). With two metre cable and plug. Approved to Australian standards.

> Width: 140mm Depth: 140mm Height: 330mm.Weight: 2.0Kg.



TLC38

John table lamp shown in black bronze with a G2 black bronze gallery and an **\$901** glass shade. Hand finished in either polished brass (-PB), old brass (-OB), black bronze (-BB), antique nickel (-AN), or bright chrome (-BC).

Wiring: 1x B22 (BC), 60 watt maximum switched globe holder(s). With two metre cable and plug. Approved to Australian standards.

Width: 140mm Depth: 140mm Height: 330mm Weight: 2.2Kg.



TLC40

Maxwell table lamp shown in old brass with an SP61116 parchment shade. Hand finished in either polished brass (-PB), old brass (-OB), black bronze (-BB), antique nickel (-AN), or bright chrome (-BC).

Wiring: 1x B22 (BC), 60 watt maximum switched globe holder(s). With two metre cable and plug. Approved to Australian standards.

> Width: 300mm Depth: 140mm Height: 415mm Weight: 2.5Kg.





TLC39

Norman table lamp shown in polished brass with an **SF8-3** polished brass spider and an S4528-MO glass shade. Hand finished in either polished brass (-PB), old brass (-OB), black bronze (-BB), antique nickel (-AN), or bright chrome (-BC).

Wiring: 1x B22 (BC), 60 watt maximum switched globe holder(s). With two metre cable and plug. Approved to Australian standards.

> Width: 140mm Depth: 140mm Height: 330mm.Weight: 2.0Kg.



Russell table lamp shown in polished brass with a G2 polished brass gallery and an \$501-4 glass shade. Hand finished in either polished brass (-PB), old brass (-OB), black bronze (-BB), antique nickel (-AN), or bright chrome (-BC).

Wiring: 1x B22 (BC), 60 watt maximum switched globe holder(s). With two metre cable and plug. Approved to Australian standards.

Width: 140mm Depth: 140mm Height: 230mm Weight: 1.9Kg.

ROBERT KITTO

TLC42

James table lamp shown in black bronze with a **G2** black bronze gallery and an \$901 glass shade. Hand finished in either polished brass (-PB), old brass (-OB), black bronze (-BB), antique nickel (-AN), or bright chrome (-BC).

Wiring: 1x B22 (BC), 60 watt maximum switched globe holder(s). With two metre cable and plug. Approved to Australian standards.

> Width: 140mm Depth: 140mm Height: 230mm Weight: 1.9Kg.



TLC43

George table lamp shown in polished brass with a G2 polished brass gallery and an \$2170 glass shade. Hand finished in either polished brass (-PB), old brass (-OB), black bronze (-BB), antique nickel (-AN), or bright chrome (-BC).

Wiring: 1x B22 (BC), 60 watt maximum switched globe holder(s). With two metre cable and plug. Approved to Australian standards.

Width: 140mm Depth: 140mm Height: 230mm. Weight: 1.9Kg.

TLC44

Philip table lamp shown in polished brass with a G4 polished brass gallery and an \$94030 glass shade. Hand finished in either polished brass (-PB), old brass (-OB), black bronze (-BB), antique nickel (-AN), or bright chrome (-BC).

Wiring: 1x B22 (BC), 60 watt maximum switched globe holder(s). With two metre cable and plug. Approved to Australian standards.

> Width: 140mm Depth: 140mm Height: 230mm. Weight: 2.2Kg.





TLC45

Annabel table lamp shown in antique nickel with a G2F antique nickel gallery and an \$501-1 glass shade. Hand finished in either polished brass (-PB), old brass (-OB), black bronze (-BB), antique nickel (-AN), or bright chrome (-BC).

Wiring: 1x B22 (BC), 60 watt maximum switched globe holder(s). With two metre cable and plug. Approved to Australian standards.

Width: 140mm Depth: 140mm Height: 415mm. Weight: 2.0Kg.

TLC46

Victoria table lamp. Hand finished in either polished brass (-PB), old brass (-OB), black bronze (-BB), antique nickel (-AN), or bright chrome (-BC).

Wiring: 1x B22 (BC), 60 watt maximum switched globe holder(s). With two metre cable and plug. Approved to Australian standards.

> Width: 140mm Depth: 140mm Height: 370mm. Weight: 1.4Kg.











Monroe table lamp. Spun steel finished in satin nickel, with timber column.

Wiring: 1x B22 (BC), 60 watt maximum switched globe holder(s). With two metre cable and plug. Approved to Australian standards.

Width: 140mm Depth: 140mm Height: 420mm. Weight: 1.0Kg.

TL3

ROBERT KITTO

Samuel table lamp. Spun steel base and cigar shaped column finished in satin nickel.

Wiring: 1x B22 (BC), 60 watt maximum switched globe holder(s). With two metre cable and plug. Approved to Australian standards.

Width: 140mm Depth: 140mm Height: 350mm. Weight: 1.0Kg.

TL5

Timothy table lamp. Spun steel finished in satin nickel.

Wiring: 1x B22 (BC), 60 watt maximum switched globe holder(s). With two metre cable and plug. Approved to Australian standards.

Width: 140mm Depth: 140mm Height: 420mm. Weight: 0.9Kg.



TL2

28

Lyndon table lamp. Spun steel finished in satin nickel, with timber column.

Wiring: 1x B22 (BC), 60 watt maximum switched globe holder(s). With two metre cable and plug. Approved to Australian standards.

Width: 140mm Depth: 140mm Height: 420mm Weight: 1.1Kg.

TL4

Denva table lamp. Spun steel finished in satin nickel.

Wiring: 1x B22 (BC), 60 watt maximum switched globe holder(s). With two metre cable and plug. Approved to Australian standards.

Width: 140mm Depth: 140mm Height: 420mm Weight: 1.1Kg.

TL540CND

Nova table lamp. Oak wood base and column with tall candle.

Wiring: 1x B22 (BC), 60 watt maximum switched globe holder(s). With two metre cable and plug. Approved to Australian standards.

> Width: 130mm Depth: 130mm Height: 540mm. Weight: 1.0Kg.



TL515BAM

Winslow (short) table lamp. Oak bamboo base and column with tall candle.

Wiring: 1x B22 (BC), 60 watt maximum switched globe holder(s). With two metre cable and plug. Approved to Australian standards.

Width: 130mm Depth: 130mm Height: 515mm. Weight: 1.0Kg.



bamboo base and column with tall candle.

Wiring: 1x B22 (BC), 60 watt maximum switched globe holder(s). With two metre cable and plug. Approved to Australian standards.

> Depth: 130mm Height: 700mm. Weight: 1.2Kg.





cable and plug. Approved to

Width: 130mm Depth: 130mm

Australian standards.

Height: 610mm.

Weight: 1.9Kg.

Lamps - Floor


Utilising your floor for lighting in the house is a great way to make the most of your floor space, whilst also adding visual interest. Floor lamps are often neglected when planning lighting, but there is no denying that the look and ambience provided by floor lights are second to none. Take a look at our special catalogue of floor lamps that provide great illumination and add class and style to your rooms.

At Robert Kitto, we are aware of the importance of design, and each of our floor lights are designed to satisfy modern and emerging trends, as well as traditional styles to suit all ranges of décor.

For more simplistic or minimalist design, our Owen and Eton floor lamps are a perfect addition in this style. These renowned, time-tested designs work well in any setting, and are available with your choice of our range of hand metal finishes including aged nickel, antique bronze, polished brass, old brass and bright chrome. While the Eton lamp is extremely simple in design, the Owen has just a touch of decorativeness that can create an elegant, understated impact in your room. The sharp angles and edges of the Hamilton model make it truly versatile, and the opaque shade delivers a soft and subtle illumination. For those looking for more modern or contemporary styles, we have our special Cheltenham and Ferguson floor lamp models, both designed to fit perfectly in modern households. These lamps do away with curves and angles featuring straight, slender mounts with the light source fitted on top.

For a mix of traditional and modern styles, our Osmond floor lamp, which features an ornamentally designed cover for the light fixture is a perfect addition.

With our quality range of designs, it suffices to say that for high quality floor lights, Robert Kitto is the right place to look.



FS4





Eton floor lamp shown in old brass. Hand finished in either polished brass (-PB), old brass (-OB), black bronze (-BB), antique nickel (-AN), or bright chrome (-BC).

ROBERT KITTO

Wiring: 1x B22 (BC), 60 watt maximum switched globe

32



shown in antique nickel Hand finished in either polished brass (-PB),

old brass (-OB), black bronze (-BB), antique nickel (-AN), or bright chrome (-BC).

Wiring: 1x B22 (BC), 60 watt maximum switched globe holder(s). With two metre cable and plug. Approved to Australian standards.

Width: 240mm Depth: 240mm Height: 1500mm Weight: 9.5Kg.

Available with fluted tube in the Austin model, (FSF).



Cheltenham floor lamp shown in polished brass.

Hand finished in either polished brass (-PB), old brass (-OB), black bronze (-BB), antique nickel (-AN), or bright chrome (-BC).

Wiring: 1x B22 (BC), 60 watt maximum switched globe holder(s). With two metre cable and plug. Approved to Australian standards.

> Width: 240mm Depth: 240mm Height: 1500mm Weight: 9.5Kg.

FS3

Ferguson floor lamp shown in old brass with an SP61116 shade. Hand finished in either polished brass (-PB), old brass (-OB), black bronze (-BB), antique nickel (-AN), or bright chrome (-BC).

maximum switched globe holder(s). With two metre cable and plug. Approved to Australian standards.


Width: 240mm Depth: 240mm Height: 1500mm + flexible arm Weight: 9.1Kg.



Wall - Lanterns

Using wall lanterns is a great way to provide decorative lighting to a setting that needs it. For different parts of your exteriors, using a wall lantern doesn't just highlight and accent the walls of the building but it enlightens and improves the facades of the property. Wall lanterns carry a certain charisma and they possess old world charm, yet also enhance security and safety at night time. Lanterns bring the old-world charm and poise that has been associated with them for centuries and with the help of modern technology, wall lanterns can really be creatively used to enhance your exteriors or undercover outdoor areas. At Robert Kitto, we have a collection of delicately designed wall lanterns that will suit the tastes of even the most discerning users. Our products are constructed with long, durable use in mind, and we always use the best quality of materials available.

Our wall lanterns bring beautiful designs and comfortable, relaxed mood lighting to the table. For simplicity, take a look at our black wall lantern models. Made with reinforced metal and sporting a classy matte black finish, these lanterns can be effectively used both inside your house and outside. While the WL2011 design sports the classic box look, the WL2003 and WL-F10 designs are tapered, giving them a regal flavor. The WL102 has been a favourite of our users for years, sporting a classic design and an antique silver finish. The WL105 has a slight taper and crowning at the top, and you can choose between antique brass, bronze or nickel finishes for just the kind of look you want. The WL108 and WL2000 are perfect if you want a lantern for a retro-themed room, and the antique metal finishes will elevate and brighten surroundings. At Robert Kitto, we have a wide range of products to suit your wall lantern needs.





WL-F10-BZ

Black bronze frustum wall lantern with bevelled taperd glass panels, shown with VIN-ST64-60-ES (globe, separate item).

Wiring: 1x E27 (ES), 60 watt maximum globe holder(s).

Mounting plate dimensions: Width: 105mm Depth: 15mm Height: 200mm

> Total Dimensions: Width: 185mm Depth: 170mm Height: 335mm Weight: 1.3Kg. (Not tested for IP rating).





WL-F10-SN

Satin nickel frustum wall lantern with bevelled taperd glass panels, shown with VIN-ST64-60-ES (globe, separate item).

Wiring: 1x E27 (ES), 60 watt maximum globe holder(s).

Mounting plate dimensions:

Width: 105mm Depth: 15mm Height: 200mm

Total Dimensions:

Width: 185mm Depth: 170mm Height: 335mm Weight: 1.3Kg. (Not tested for IP rating).





WL2003

Matt black wall lantern with two side panes and a front pane of plain clear glass in a traditional styled hinged

Wiring: 1x E14 (SES), 60 watt maximum globe holder(s).

door for globe access.

Width: 260mm Depth: 275mm Height: 550mm Weight: 5.5Kg.

(Not tested for IP rating).





WL2000-AS



WL2000-MB



Wall lantern with two side and one front toughened plain clear glass panes in a traditional styled hinged door for globe access. Available in either matt black (-MB), antique brass (-AB), or antique silver (-AS).

Wiring: 1x E14 (SES), 60 watt maximum globe holder(s). (Meets IP44 standards).

Width: 288mm Depth: 175mm Height: 450mm Weight: 4.5Kg.



WL102



WL102-AS

Wall lantern with two side and one front toughened plain clear glass panes in a traditional styled hinged door for globe access. Available, and shown, in either matt black (-MB), antique brass (-AB), or antique silver (-AS).

Wiring: 2x E14 (SES), 60 watt maximum globe holder(s). (Meets IP44 standards).

Width: 330mm Depth: 230mm Height: 530mm Weight: 6.3Kg.



WL102-AB



WL105-AB

Antique brass wall lantern with two side and one front toughened plain clear glass panes in a traditional styled hinged door for globe access, shown with **VIN-LED-C35T-E14** (globe, separate item).

Wiring: 1x E14 (SES), 60 watt maximum globe holder(s).

Width: 140mm Depth: 170mm Height: 355mm Weight: 2.1Kg (Meets IP13 standards).



WL105-AS

Antique silver wall lantern with two side and one front toughened plain clear glass panes in a traditional styled hinged door for globe access, shown with **VIN-LED-C35T-E14** (globe, separate item).

Wiring: 1x E14 (SES), 60 watt maximum globe holder(s).

Width: 140mm Depth: 170mm Height: 355mm Weight: 2.1Kg (Meets IP13 standards).



Matt black wall lantern with two side and one front toughened plain clear glass panes in a traditional styled hinged door for globe access, shown with **VIN-LED-C35T-E14** (globe, separate item).

Wiring: 1x E14 (SES), 60 watt maximum globe holder(s).

Width: 140mm Depth: 170mm Height: 355mm Weight: 2.1Kg (Meets IP13 standards).



WL2011-AB

Antique brass wall lantern with two side and one front toughened plain clear glass panes in a traditional styled hinged door for globe access, shown with **VIN-LED-C35T-E14** (globe, separate item).

Wiring: 1x E14 (SES), 60 watt maximum globe holder(s).

Width: 200mm Depth: 110mm Height: 355mm Weight: 2.2Kg (Meets IP35 standards).



WL2011-AS

Antique silver wall lantern with two side and one front toughened plain clear glass panes in a traditional styled hinged door for globe access, shown with **VIN-LED-C35T-E14** (globe, separate item).

Wiring: 1x E14 (SES), 60 watt maximum globe holder(s).

Width: 200mm Depth: 110mm Height: 355mm Weight: 2.2Kg (Meets IP35 standards).

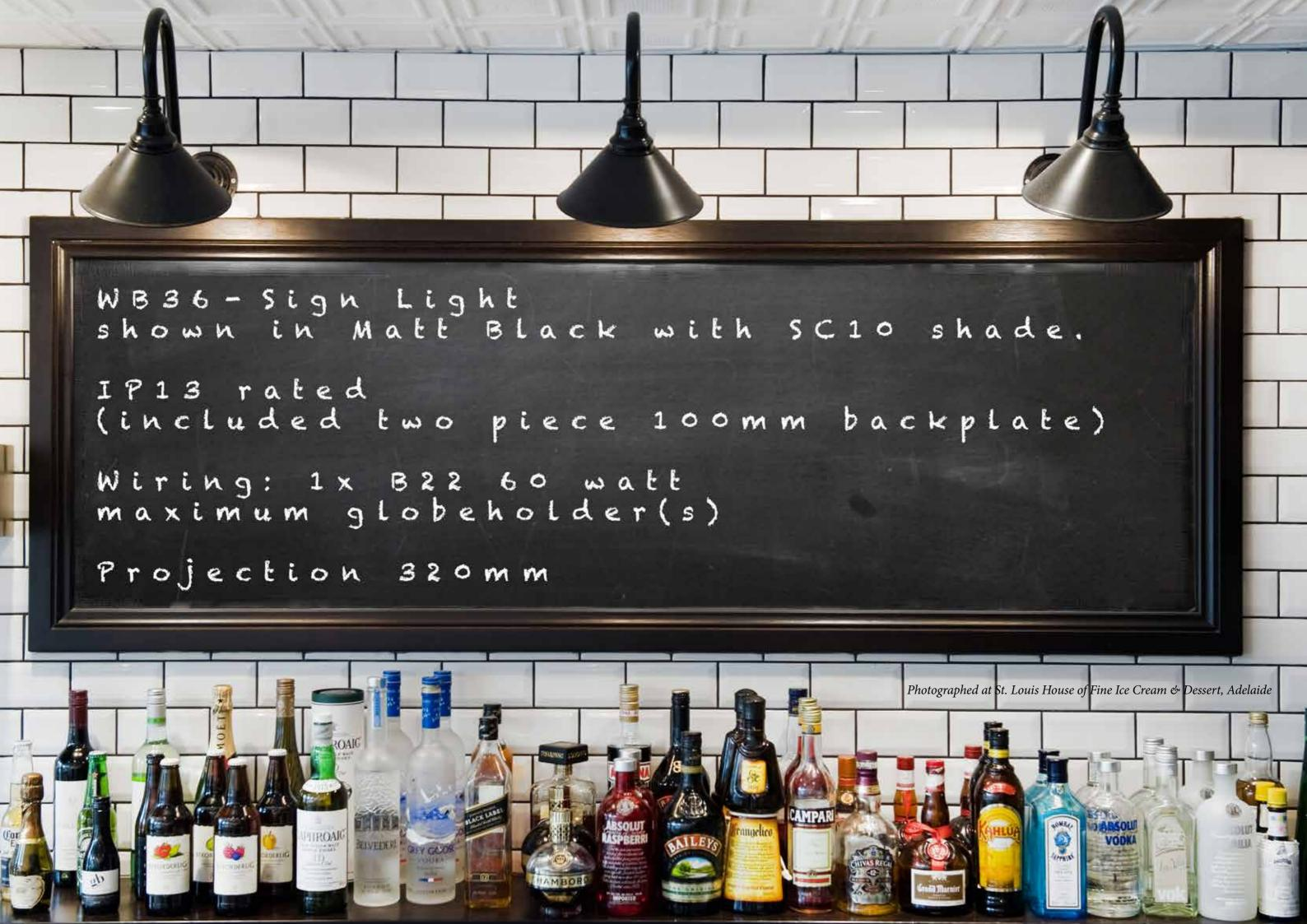


Matt black wall lantern with two side and one front toughened plain clear glass panes in a traditional styled hinged door for globe access, shown with **VIN-LED-C35T-E14** (globe, separate item).

Wiring: 1x E14 (SES), 60 watt maximum globe holder(s).

Width: 200mm Depth: 110mm Height: 355mm Weight: 2.2Kg (Meets IP35 standards).







ROBERT KITTO

Carrington exterior wall bracket with an integrated **G3DS** gallery, shown in powder coated matt black with an **SPH150-OG** glass shade. Meets IP44 standards. Hand finished in either polished brass (-PB), old brass (-OB), black bronze (-BB), antique bronze (-AB), antique nickel (-AN), bright chrome (-BC), or powder coated (-PC).

Wiring: 1x B22 (BC), 60 watt maximum globe holder(s). Width: 100mm Depth: 210mm Height: 140mm



WBU6-G3DS-E

Carrington exterior wall bracket with an integrated **G3DS** gallery, shown in powder coated matt black with an **S211** glass shade. Meets IP44 standards. Hand finished in either polished brass (-PB), old brass (-OB), black bronze (-BB), antique bronze (-AB), antique nickel (-AN), bright chrome (-BC), or powder coated (-PC).

Wiring: 1x B22 (BC), 60 watt maximum globe holder(s). Width: 100mm Depth: 210mm Height: 140mm

WBU348-G4DS-E

Chesser exterior wall bracket with an integrated **G4DS** gallery, shown in powder coated matt black with an **SPH200-OM** glass shade. Meets IP44 standards. Hand finished in either polished brass (-PB), old brass (-OB), black bronze (-BB), antique bronze (-AB), antique nickel (-AN), bright chrome (-BC), or powder coated (-PC).

Wiring: 1x B22 (BC), 60 watt maximum globe holder(s). Width: 108mm Depth: 270mm Height: 190mm



Medford Cast aluminium wall bracket powder coated in satin black. Includes blown glass small with ring and finial.

Wiring: 1x B22 (BC), 60 watt maximum globe holder(s). Meets IP44 standards.

Width: 140mm Depth: 185mm Height: 350mm

Also available in larger size with medium blown glass, **WB400-BGSM**:

Width: 140mm Depth: 230mm Height: 435mm or with a larger blown glass, WB400-BGL: Width: 140mm Depth: 255mm Height: 510mm

The Medford is also available as a brass casting, the Bellmore model, in varying sizes, WB100-BGS, WB300-BGM, WB-300-BGL, with a larger range of finishes.



WB300-BGM-E

Bellmore Cast brass wall bracket shown in polished brass. Includes medium blown glass with brass ring and finial. Hand finished in either polished brass (-PB), old brass (-OB), black bronze (-BB), antique bronze (-AB), antique nickel (-AN),

bright chrome (-BC) or powder coated (-PC).

Wiring: 1x B22 (BC), 60 watt maximum globe holder(s). Meets IP44 standards.

Width: 140mm Depth: 230mm Height: 435mm

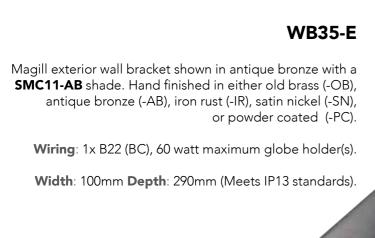
Also available in a smaller size, **WB100-BGS: Width**: 140mm **Depth**: 185mm **Height**: 350mm

or with larger glass, ring and finial, **WB300-BGL: Width**: 140mm **Depth**: 255mm **Height**: 510mm

The Bellmore is also available in a powder coated satin black aluminium fitting as the Medford model in varying sizes, WB200-BGS, WB400-BGM, WB400-BGL.







ROBERT KITTO



WB35-E

Magill exterior wall bracket shown in iron rust with a SML10-IR shade. Hand finished in either old brass (-OB), antique bronze (-AB), iron rust (-IR), satin nickel (-SN), or powder coated (-PC).

Wiring: 1x B22 (BC), 60 watt maximum globe holder(s).

Width: 100mm Depth: 290mm (Meets IP13 standards).



Width: 100mm (Meets IP13 standards)





Mackinnon exterior wall bracket shown in old brass with an SMD150-OB shade. Hand finished in either polished brass (-PB), old brass (-OB), black bronze (-BB), antique bronze (-AB), antique nickel (-AN), or bright chrome (-BC).

Wiring: 1x B22 (BC), 60 watt maximum globe holder(s).

Width: 100mm Depth: 620mm Height: 620mm (Meets IP13 standards)



WB35-G2DS-E

Magill exterior wall bracket with an integrated G2DS gallery, shown in antique bronze with a SGC10-OG shade. Hand finished in either polished brass (-PB), old brass (-OB), black bronze (-BB), antique bronze (-AB), antique nickel (-AN), bright chrome (-BC), iron rust (-IR) or powder coated (-PC).

Wiring: 1x B22 (BC), 60 watt maximum globe holder(s).

Width: 100mm Depth: 290mm (Meets IP13 standards).



St. Louis sign light wall bracket shown in powderocated gloss black with a **SMC10-PC** gloss black shade. Waterproof back plate.

Wiring: 1x B22 (BC), 60 watt maximum globe holder(s).

Width: 100mm



WB38-E

Kentish exterior wall bracket shown in antique nickel with an SMC150-AN shade.

Hand finished in either polished brass (-PB), old brass (-OB), black bronze (-BB), antique bronze (-AB), antique nickel (-AN),

or bright chrome (-BC).

Wiring: 1x B22 (BC), 60 watt maximum globe

Width: 100mm Depth: 570mm Height: 570mm (Meets IP13 standards).





Wiring: 1x B22 (BC), 60 watt maximum globe holder(s).

Width: 100mm
Depth: 210mm
Height: 145mm
(Meets IP44 standards).

or powder coated (-PC).

WBSN-G3DS-E

McLaren exterior wall bracket with an integrated **G3DS** gallery, shown in powder coated gloss black with an **SPH150-OG** glass shade Hand finished in either polished brass (-PB), old brass (-OB), black bronze (-BB), antique bronze (-AB), antique nickel (-AN), bright chrome (-BC), or powder coated (-PC).

Wiring: 1x B22 (BC), 60 watt maximum globe holder(s).

Width: 100mm Depth: 210mm

Height: 145mm (Meets IP44 standards).



WBGN-E

Regent exterior wall bracket shown in powder coated classic cream with an **SMC8-PC** cream shade.

Wiring: 1x B22 (BC), 60 watt maximum globe holder(s).

Width: 100mm Depth: 240mm Height: 120mm (Meets IP13 standards).







WBH2-E

Paddington exterior wall bracket shown in antique bronze with a **SMC11-AB** shade.

Wiring: 1x B22 (BC), 60 watt maximum globe holder(s).

Width: 100mm Depth: 290mm

Height: 130mm

(Meets IP13 standards).



WBR2DS-E

Clarendon exterior wall bracket shown in powder coated gloss black with an **SMC10-PC** gloss black shade. Hand finished in either polished brass (-PB), old brass (-OB), black bronze (-BB), antique bronze (-AB), antique nickel (-AN), bright chrome (-BC), or powder coated (-PC).

Wiring: 1x B22 (BC), 60 watt maximum globe holder(s).

Width: 100mm Depth: 230mm Height: 120mm (Meets IP13 standards).



WBZ1080

Hamlet die cast wall bracket picture light shown in polished brass. Hand finished in either polished brass (-PB), old brass (-OB), black bronze (-BB), antique bronze (-AB), antique nickel (-AN), bright chrome (-BC) or powder coated (-PC). 90mm die cast back plate.

Wiring: 2x B22 (BC), 40 watt maximum globe holder(s). **Width**: 305mm **Depth**: 220mm **Height**: 150mm.

WBPL

Vincent wall bracket picture light shown in polished brass. Hand finished in either polished brass (-PB), old brass (-OB), black bronze (-BB), antique bronze (-AB), antique nickel (-AN), bright chrome (-BC) or powder coated (-PC). 80mm pressed back plate.

Wiring: 2x B22 (BC), 40 watt maximum globe holder(s).

Width: 330mm Depth: 210mm Height:





Vincent wide wall bracket picture light shown in polished brass. Hand finished in either polished brass (-PB), old brass (-OB), black bronze (-BB), antique bronze (-AB), antique nickel (-AN), bright chrome (-BC) or powder coated (-PC).

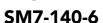
Wiring: 3x B22 (BC), 40 watt maximum globe holder(s).

Width: 600mm Depth: 210mm Height: 180mm. Back plate dimensions: Width: 250mm Height: 57mm.

51



ROBERT KITTO



Surface mount with 140mm disk and deep globe holder, shown in bright chrome with 1x VIN-G95-60-B22 (globe, separate item, left) and with 1x VIN-ST64-60-B22 (globe, separate item, right). Hand finished in either polished brass (-PB), old brass (-OB), black bronze (-BB), antique bronze (-AB), antique nickel (-AN), satin nickel (-SN), bright nickel (-BN), bright chrome (-BC), or powder coated (-PC).

Wiring: 1x B22 (BC), 60 watt maximum globe holder(s).

Width: 140mm Height: 140mm

SM7-300-6

Surface mount with 300mm disk and deep globe holder, shown in satin nickel with

1x VIN-G125-60-B22 (globe, separate item). Hand finished in either polished brass (-PB), old brass (-OB), black bronze (-BB), antique bronze (-AB), antique nickel (-AN), satin nickel (-SN), bright nickel (-BN), bright chrome (-BC), or powder coated (-PC).

Wiring: 1x B22 (BC), 60 watt maximum globe holder(s).

Width: 300mm Height: 300mm





SM7-140-G4DS

Surface mount with 140mm disk and integrated G4DS gallery, shown in polished brass with a **SPH300-OM** glass shade (separate item). Hand finished in either polished brass (-PB), old brass (-OB), black bronze (-BB), antique bronze (-AB), antique nickel (-AN), satin nickel (-SN), bright nickel (-BN), bright chrome (-BC), or powder coated (-PC).

Wiring: 1x B22 (BC), 60 watt maximum globe holder(s).

Width: 140mm Height: 140mm

Also available with larger 300mm disk (SM7-300-G4DS).

SM7-300-G3S

Surface mount with 300mm disk and integrated G3S gallery, shown in old brass with a **SPH150-OG** glass shade (separate item). Hand finished in either polished brass (-PB), old brass (-OB), black bronze (-BB), antique bronze (-AB), antique nickel (-AN), satin nickel (-SN), bright nickel (-BN), bright chrome (-BC), or powder coated (-PC).

Wiring: 1x B22 (BC), 60 watt maximum globe holder(s).

Width: 300mm Height: 300mm

Also available with smaller 140mm disk (SM7-140-G3S).







WBU6

Carrington wall bracket shown in polished brass with a **G4** polished brass gallery and an **SPH150-OG** shade. Hand finished in either polished brass (-PB), old brass (-OB), black bronze (-BB), antique bronze (-AB), antique nickel (-AN), bright chrome (-BC), or powder coated (-PC). Wiring: 1x B22 (BC), 60 watt maximum globe holder(s). Width: 100mm Depth: 185mm

Height: 200mm



Gawler wall bracket shown in polished brass with an \$1700 shade. Hand finished in either polished brass (-PB), old brass (-OB), black bronze (-BB), antique bronze (-AB), antique nickel (-AN), bright chrome (-BC), or powder coated (-PC).

Wiring: 1x B22 (BC), 60 watt maximum globe holder(s). Width: 80mm Depth: 120mm Height: 130mm



WBU384

Leigh wall bracket shown in polished brass with an \$92426 shade. Hand finished in either polished brass (-PB), old brass (-OB), black bronze (-BB), antique bronze (-AB), antique nickel (-AN), bright chrome (-BC), or powder coated (-PC).

> Wiring: 1x B22 (BC), 60 watt maximum globe holder(s). Width: 100mm Depth: 150mm Height: 200mm



WBSD-2

Gilles twin wall bracket shown in polished brass with 2x **\$1702** shades. Hand finished in either polished brass (-PB), old brass (-OB), black bronze (-BB), antique bronze (-AB), antique nickel (-AN), bright chrome (-BC) or powder coated (-PC).

Wiring: 1x B22 (BC), 60 watt maximum globe holder(s). Width: 420mm Depth: 250mm Height: 195mm Available as a single wall bracket (WBSD) Width: 100mm Depth: 270mm Height: 155mm

WBMD

Grange wall bracket shown in polished brass with a G2F polished brass gallery and an **\$03-037** shade. Hand finished in either polished brass (-PB), old brass (-OB), black bronze (-BB), antique bronze (-AB), antique nickel (-AN), bright chrome (-BC), or powder coated (-PC). Wiring: 1x B22 (BC), 60 watt maximum globe holder(s).

WBG

Waymouth wall bracket shown in polished brass with an \$163 shade. Hand finished in either polished brass (-PB), old brass (-OB), black bronze (-BB), antique bronze (-AB), antique nickel (-AN), bright chrome (-BC), or powder coated (-PC).

Wiring: 1x B22 (BC), 60 watt maximum globe holder(s).

> Width: 100mm Depth: 210mm Height: 265mm



Gilbert wall bracket shown in polished brass with an **\$163** shade. Hand finished in either polished brass (-PB), old brass (-OB), black bronze (-BB), antique bronze (-AB), antique nickel (-AN), bright chrome (-BC), or powder coated (-PC).

Wiring: 1x B22 (BC), 60 watt maximum globe holder(s). Width: 100mm Depth: 270mm Height: 155mm



WBGDS

Hindley wall bracket shown in polished brass with a G2F polished brass gallery and an \$2740 shade. Hand finished in either polished brass (-PB), old brass (-OB), black bronze (-BB), antique bronze (-AB), antique nickel (-AN), bright chrome (-BC), or powder coated (-PC).

Wiring: 1x B22 (BC), 60 watt maximum globe holder(s). Width: 100mm Depth: 210mm Height: 265mm



a G3 polished brass gallery and an SPH150-AE shade. Hand finished in either polished brass (-PB), old brass (-OB), black bronze (-BB), antique bronze (-AB), antique nickel (-AN), bright chrome (-BC), or powder coated (-PC).

Wiring: 1x B22 (BC), 60 watt maximum globe holder(s). Width: 80mm Depth: 185mm Height: 200mm



ROBERT KITTO

WBF

Fisher wall bracket shown in polished brass with an **\$1587** shade. Hand finished in either polished brass (-PB), old brass (-OB), black bronze (-BB), antique bronze (-AB), antique nickel (-AN), bright chrome (-BC), or powder coated (-PC).

Wiring: 1x B22 (BC), 60 watt maximum globe holder(s).



WBD67

Liverpool wall bracket shown in polished brass with a G2F polished brass gallery and an S2758 shade. Hand finished in either polished brass (-PB), old brass (-OB), black bronze (-BB), antique bronze (-AB), antique nickel (-AN), bright chrome (-BC), or powder coated (-PC).

Wiring: 1x B22 (BC), 60 watt maximum globe holder(s).



WB34R-G2DS

Hindmarsh wall bracket with an integrated G2DS gallery, shown in polished brass with an SGC12-OG shade. Hand finished in either polished brass (-PB), old brass (-OB), black bronze (-BB), antique bronze (-AB), antique nickel (-AN), bright chrome (-BC), or powder coated (-PC).

Wiring: 1x B22 (BC), 60 watt maximum globe

Width: 100mm Depth: 210mm Height: 120mm



WBUGS

Frome wall bracket shown in polished brass with a G2F polished brass gallery and an **\$2758** shade. Hand finished in either polished brass (-PB), old brass (-OB), black bronze (-BB), antique bronze (-AB), antique nickel (-AN), bright chrome (-BC), or powder coated (-PC).

Wiring: 1x B22 (BC), 60 watt maximum globe holder(s).

Width: 100mm Depth: 300mm Height: 250mm



WBLS

Pirie wall bracket shown in polished brass with a G2F polished brass gallery and an \$2740 shade. Hand finished in either polished brass (-PB), old brass (-OB), black bronze (-BB), antique bronze (-AB), antique nickel (-AN), bright chrome (-BC), or powder coated (-PC).

Wiring: 1x B22 (BC), 60 watt maximum globe holder(s).

WBR2DDC

Clarendon wall bracket with integrated decorative cup shown in polished brass with an **\$4745** shade. Hand finished in either polished brass (-PB), old brass (-OB), black bronze (-BB), antique bronze (-AB), antique nickel (-AN), bright chrome (-BC), or powder coated (-PC).

> Wiring: 1x B22 (BC), 60 watt maximum globe holder(s).

Width: 100mm Depth: 220mm Height: 130mm





ROBERT KITTO

WBF2-G2GS

Lindfield wall bracket with an integrated G2GS gallery, shown in old brass with an \$8044-6 shade. Hand finished in either polished brass (-PB), old brass (-OB), black bronze (-BB), antique bronze (-AB), antique nickel (-AN), bright chrome (-BC), or powder coated (-PC).

Wiring: 1x B22 (BC), 60 watt maximum globe holder(s).

Width: 100mm



Killara wall bracket with an integrated G2GS gallery, shown in old brass with an \$8044-6 shade. Hand finished in either polished brass (-PB), old brass (-OB), black bronze (-BB), antique bronze (-AB), antique nickel (-AN), bright chrome (-BC), or powder coated (-PC).

Wiring: 1x B22 (BC), 60 watt maximum globe holder(s).

Width: 100mm



WBH183-G4GS

Walkerville wall bracket with an integrated **G4GS** gallery, shown in polished brass with an **\$94030** shade. Hand finished in either polished brass (-PB), old brass (-OB), black bronze (-BB), antique bronze (-AB), antique nickel (-AN), bright chrome (-BC), or powder coated (-PC).

> Wiring: 1x B22 (BC), 60 watt maximum globe holder(s) Width: 90mm Depth: 175mm Height: 135m





58

WBH183

Walkerville wall bracket shown in polished brass with a G2F polished brass gallert and an \$94030 shade. Hand finished in either polished brass (-PB), old brass (-OB), black bronze (-BB), antique bronze (-AB), antique nickel (-AN), bright chrome (-BC), or powder coated (-PC).

Wiring: 1x B22 (BC), 60 watt maximum globe holder(s). Width: 90mm Depth: 175mm Height: 135mm



WBH190

Burnside wall bracket shown in polished brass with a G2F polished brass gallery and an \$96928 shade. Hand finished in either polished brass (-PB), old brass (-OB), black bronze (-BB), antique bronze (-AB), antique nickel (-AN), bright chrome (-BC), or powder coated (-PC).

Wiring: 1x B22 (BC), 60 watt maximum globe holder(s). Width: 90mm Depth: 220mm Height: 210mm



Hyde wall bracket with an integrated G2DS gallery, shown in polished brass with an **SGC10-G** shade. Hand finished in either polished brass (-PB), old brass (-OB), black bronze (-BB), antique bronze (-AB), antique nickel (-AN), bright chrome (-BC), or powder coated (-PC).

Wiring: 1x B22 (BC), 60 watt maximum globe holder(s).

Width: 100mm Depth: 370mm Height: 480mm





\$1509 shade. Hand finished in either polished brass (-PB), old brass (-OB), black bronze (-BB), antique bronze (-AB), antique nickel (-AN), bright chrome (-BC), or powder coated (-PC).

> Wiring: 1x B22 (BC), 60 watt maximum globe holder(s).

> > Width: 90mm Depth: 220mm

Height: 210mm



WBH228

Brighton wall bracket shown in polished brass with a **G3** polished brass gallery and an **S94029** shade. Hand finished in either polished brass (-PB), old brass (-OB), black bronze (-BB), antique bronze (-AB), antique nickel (-AN), bright chrome (-BC), or powder coated (-PC).

Wiring: 1x B22 (BC), 60 watt maximum globe holder(s).

Width: 90mm Depth: 10mm Height: 135mm



WBH288

Glenelg wall bracket shown in polished brass with a **G4G** polished brass gallery and an **\$604** shade. Hand finished in either polished brass (-PB), old brass (-OB), black bronze (-BB), antique bronze (-AB), antique nickel (-AN), bright chrome (-BC), or powder coated (-PC).

Wiring: 1x B22 (BC), 60 watt maximum globe holder(s).

Width: 90mm



WBA51-G2FS

Malvern wall bracket with an integrated **G2FS** gallery, shown in polished brass with an **S3138** shade. Hand finished in either polished brass (-PB), old brass (-OB), black bronze (-BB), antique bronze (-AB), antique nickel (-AN), bright chrome (-BC), or powder coated (-PC).

Wiring: 1x B22 (BC), 60 watt maximum globe holder(s).

Width: 110mm Depth: 310mm Height: 220mm

WBA50-G4GS

Hawthorn wall bracket with an integrated **G4GS** gallery, shown in polished brass
with an **\$603** shade. Hand finished in either
polished brass (-PB), old brass (-OB),
black bronze (-BB), antique bronze (-AB),
antique nickel (-AN),bright chrome (-BC),
or powder coated (-PC).

Wiring: 1x B22 (BC), 60 watt maximum globe holder(s).

Width: 110mm Depth: 330mm Height: 190mm



WBA53

Aldgate wall bracket shown in polished brass with a **G4G** polished brass cast open gallery and an **\$602** shade. Hand finished in either polished brass (-PB), old brass (-OB), black bronze (-BB), antique bronze (-AB), antique nickel (-AN), bright chrome (-BC), or powder coated (-PC).

Wiring: 1x B22 (BC), 60 watt maximum globe holder(s).

Width: 100mm Depth: 210mm



WB21-2CNDL

Stratford french empire two arm wall bracket shown in bright nickel with white short candle covers. Hand finished in either polished brass (-PB), or bright nickel (-BN).

ROBERT KITTO

Wiring: 2x E14 (SES), 60 watt maximum globe holder(s).





WBH27-G3GS

Winged Siren wall bracket with inbuilt cast G3GS open gallery shown in bright nickel with an **\$1060** glass shade. Hand finished in either polished brass (-PB), or bright nickel (-BN). Other finishes available.

Wiring: 1x B22 (BC), 60 watt maximum globe holder(s).

Weight: 1.93Kg. Width: 115mm Depth: 170mm Height: 270mm.



WBH551-2G3GS

Veneto, Italian diecast brass two arm wall bracket with 2x integrated **G3GS** galleries, shown in antique bronze with 2x **S1060** glass shades. Hand finished in either polished brass (-PB), old brass (-OB), black bronze (-BB), antique bronze (-AB), antique nickel (-AN), bright nickel (-BN), or bright chrome (-BC).

Wiring: 2x B22 (BC), 60 watt maximum globe holder(s).

Width: 170mm Depth: 155mm Height: 360mm Weight: 1.93Kg.

WBH551-2CNDL

Juliet, Italian diecast brass two arm wall bracket shown in bright nickel. Hand finished in either polished brass (-PB), old brass (-OB), black bronze (-BB), antique bronze (-AB), antique nickel (-AN), bright nickel (-BN), or bright chrome (-BC).

Wiring: 2x E14 (SES), 60 watt maximum globe holder(s).

Weight: 1.81Kg. Width: 170mm Depth: 155mm Height: 360mm.

Available with B22 candle globe holders as the Rosaline model, (WBH551-2CB22), suits shade.





WBH427

Buxton, art deco cast wall bracket shown in black bronze with a **G2** black bronze gallery and an **S3004** glass shade. Hand finished in either polished brass (-PB), old brass (-OB), black bronze (-BB), antique bronze (-AB), antique nickel (-AN), bright nickel (-BN), or bright chrome (-BC).

Wiring: 1x B22 (BC), 60 watt maximum globe holder(s).

Weight: 1.10Kg. Width: 100mm Depth: 140mm Height: 150mm.



Buxton, art deco cast wall bracket with an integrated **G2GS** gallery shown in old brass with an **S901P** glass shade. Hand finished in either polished brass (-PB), old brass (-OB), black bronze (-BB), antique bronze (-AB), antique nickel (-AN), bright nickel (-BN), or bright chrome (-BC).

Wiring: 1x E14 (SES), 60 watt maximum globe holder(s).

Weight: 1.10Kg. Width: 100mm Depth: 140mm Height: 165mm.

(-AN, -BN & -BC models are made with white candle cover instead of cream).

WBH463-CB22

Millswood, art deco cast wall bracket shown in antique bronze. Hand finished in either polished brass (-PB), old brass (-OB), black bronze (-BB), antique bronze (-AB), antique nickel (-AN), bright nickel (-BN), or bright chrome (-BC).

Wiring: 1x B22 (BC), 60 watt maximum globe holder(s).

Weight: 1.10Kg. Width: 100mm Depth: 260mm Height: 320mm.

Suits shade, (-AN, -BN & -BC models are made with white candle cover instead of cream).





WB768

Hertfordshire wall bracket shown in bright nickel with an **\$5-W\$Q** shade. Hand finished in either polished brass (-PB), old brass (-OB), black bronze (-BB), antique bronze (-AB), antique nickel (-AN), bright nickel (-BN), or bright chrome (-BC).

Wiring: 1x B22 (BC), 60 watt maximum globe holder(s).

Width: 125mm Depth: 150mm Height: 370mm. Weight: 3.10Kg.

WB768-G2GS-CNDL

Hertfordshire wall bracket with an integrated **G2GS** gallery shown in black bronze with an **S901P** glass shade. Hand finished in either polished brass (-PB), old brass (-OB), black bronze (-BB), antique bronze (-AB), antique nickel (-AN), bright nickel (-BN), or bright chrome (-BC).

Wiring: 1x E14 (SES), 60 watt maximum globe holder(s).

Width: 125mm Depth: 150mm Height: 405mm. Weight: 3.25Kg.

(-AN, -BN & -BC models are made with a white candle cover).





WB504

Goodwood wall bracket shown in bronze with an S5-W shade. Finished in either antique brass (-AB), or bronze (-BZ).

Wiring: 1x B22 (BC), 60 watt maximum globe holder(s).

Width: 110mm Depth: 220mm Height: 350mm.



Depth: 260mm Height: 450mm.

WB1121-G2GS-CNDL

Blackwood wall bracket with an integrated G2GS gallery shown in polished brass with an **\$801P** shade. Hand finished in either polished brass (-PB), old brass (-OB), black bronze (-BB), antique bronze (-AB), antique nickel (-AN) or bright chrome (-BC).

Wiring: 1x E14 (SES), 60 watt maximum globe holder(s).

Back plate Width: 110mm Height: 210mm.




Mayo swing arm wall bracket shown in antique nickel. Double action. Hand finished in either polished brass (-PB), old brass (-OB), black bronze (-BB), antique nickel (-AN) or bright chrome (-BC).

Wiring: 1x B22 (BC), 60 watt maximum globe holder(s).

Width: 170mm Depth: 50mm - 515mm

Also available in a smaller size WBSA146 (double action) maximum. Width: 150mm Depth: 50mm - 300mm





Mayo swing arm wall bracket shown in polished brass. Single action. Hand finished in either polished brass (-PB), old brass (-OB), black bronze (-BB), antique nickel (-AN) or bright chrome (-BC).

Wiring: 1x B22 (BC), 60 watt maximum globe holder(s).

Width: 90mm Depth: 50mm - 280mm Height: 150mm.



Lincoln decorative diecast swing arm wall bracket shown in polished brass. Double action. Hand finished in either polished brass (-PB), old brass (-OB), black bronze (-BB), antique nickel (-AN) or bright chrome (-BC).

Wiring: 1x B22 (BC), 60 watt maximum globe holder(s).

Width: 95mm Depth: 50mm - 380mm Height: 160mm.

Lincoln decorative diecast swing arm wall bracket shown in polished brass. Single action. Hand finished in either polished brass (-PB), old brass (-OB), black bronze (-BB), antique nickel (-AN) or bright chrome (-BC).

Wiring: 1x B22 (BC), 60 watt maximum globe holder(s).

Width: 95mm Depth: 50mm - 380mm Height: 160mm.

WBSA147

Library light swing arm wall bracket shown in antique bronze. Hand finished in either antique bronze (-AB), or antique nickel (-AN).

ROBERT KITTO

Wiring: 1x B22 (BC), 60 watt maximum switched globe holder(s). With two metre cable and plug.

> Width: 80mm Depth: 270mm Height: 590mm. Weight: 3.10Kg.



WBSAMR

Kenton wall bracket swing arm with metal reflector bearing type shown in satin nickel. Hand finished in either polished brass (-PB), old brass (-OB), black bronze (-BB), antique nickel (-AN) or satin nickel (-SN).

Wiring: 1x B22 (BC), 60 watt maximum globe holder(s).

Depth: 380mm Height: 240mm. Back plate Width: 80mm Height: 125mm.



WBSA

Kenton wall bracket swing arm bearing type shown in polished brass. Hand finished in either polished brass (-PB), old brass (-OB), black bronze (-BB), antique nickel (-AN) or satin nickel (-SN).

Wiring: 1x B22 (BC), 60 watt maximum switched globe holder(s).

Depth: 185mm Height: 240mm. Back plate Width: 80mm Height: 125mm.



WBSARA

Blackburn wall bracket swing arm raised arm shown in polished brass. Hand finished in either polished brass (-PB), old brass (-OB), black bronze (-BB), antique nickel (-AN) or satin nickel (-SN).

Wiring: 1x B22 (BC), 60 watt maximum globe holder(s).

Depth: 295mm Height: 185mm.

Back plate Width: 80mm Height: 125mm.



Blackburn wall bracket swing arm double action shown in polished brass. Hand finished in either polished brass (-PB), old brass (-OB), black bronze (-BB), antique nickel (-AN) or satin nickel (-SN).

Wiring: 1x B22 (BC), 60 watt maximum globe holder(s).

Depth: 380mm

Back plate Width: 80mm Height: 125mm.

Blackburn wall bracket swing arm single action shown in polished brass. Hand finished in either polished brass (-PB), old brass (-OB), black bronze (-BB), antique nickel (-AN) or satin nickel (-SN).

Wiring: 1x B22 (BC), 60 watt maximum globe holder(s).

Back plate Width: 80mm Height: 125mm.

WBSASA





WBR73-2CNDL

Chelsea twin wall bracket shown in polished brass. Hand finished in either polished brass (-PB), old brass (-OB), black bronze (-BB), antique bronze (-AB), antique nickel (-AN), bright chrome (-BC) or powder coated (-PC).

Also available in a single wall bracket (WBR73-1CNDL).

Wiring: 2x E14 (SES), 60 watt maximum globe holder(s).

Width: 300mm Depth: 85mm Height: 165mm.

(-AN, -BC and -PC) finishes come with white candle covers.

WBH132-2CNDL

Netherby twin wall bracket shown in antique bronze. Hand finished in either polished brass (-PB), old brass (-OB), black bronze (-BB), antique bronze (-AB), antique nickel (-AN), bright chrome (-BC), orpowder coated (-PC). Also available in a single wall bracket (WBH132-1CNDL).

Wiring: 2x E14 (SES), 60 watt maximum globe holder(s).

Width: 270mm Depth: 120mm Height: 135mm. (-AN, -BC and -PC) finishes come with white candle covers.



WBFL-CRYS-2CNDL

Dover twin wall bracket shown in old brass. Hand finished in either polished brass (-PB), old brass (-OB), black bronze (-BB), antique bronze (-AB), antique nickel (-AN), bright chrome (-BC) or powder coated (-PC). Also available in a single wall bracket, (WBFL-CRYS-1CNDL).

Wiring: 2x E14 (SES), 60 watt maximum globe holder(s).

Width: 270mm Depth: 120mm Height: 135mm.

Made with Egyptian lead crystal. (-AN, -BC and -PC) finishes come with white candle covers.



WBFL-2CNDL

Edward twin wall bracket shown in polished brass. Hand finished in either polished brass (-PB), old brass (-OB), black bronze (-BB), antique bronze (-AB), antique nickel (-AN), bright chrome (-BC) or powder coated (-PC). Also available in a single wall bracket (WBFL-1CNDL).

Wiring: 2x E14 (SES), 60 watt maximum globe holder(s).

(-AN, -BC and -PC) finishes come with white candle covers.

WB01-2CNDL

Glenbrook twin wall bracket shown in old brass. Hand finished in either polished brass (-PB), old brass (-OB), black bronze (-BB), antique bronze (-AB), antique nickel (-AN), bright chrome (-BC) or powder coated (-PC). Also available in a single wall bracket (WB01-1CNDL).

Wiring: 2x E14 (SES), 60 watt maximum globe holder(s).

Width: 180mm Depth: 110mm Height: 140mm.

(-AN, -BC and -PC) finishes come with white candle covers.



WBU4D-2CNDL

Hurtle twin wall bracket shown in antique bronze. Hand finished in either polished brass (-PB), old brass (-OB), black bronze (-BB), antique bronze (-AB), antique nickel (-AN), bright chrome (-BC) or powder coated (-PC). Also available in a single wall bracket (WBU4D-1CNDL).

> maximum globe holder(s). Width: 270mm Depth: 160mm Height: 145mm. 100mm pressed back plate.

Wiring: 2x E14 (SES), 60 watt





Wall bracket including frosted glass shade shown in antique nickel.

Hand finished in either polished brass (-PB), old brass (-OB), black bronze (-BB),
antique bronze (-AB), antique nickel (-AN), or bright chrome (-BC).

Wiring: 1x B22 (BC), 60 watt maximum globe holder(s).

Width: 300mm Depth: 150mm

WBS33

Wall bracket including acid frost glass shade shown in polished brass. Hand finished in either polished brass (-PB), old brass (-OB), black bronze (-BB), antique bronze (-AB), antique nickel (-AN), or bright chrome (-BC).

Wiring: 1x B22 (BC), 60 watt maximum globe holder(s).

Width: 250mm Depth: 75mm

Also available with a larger glass (WBS33L).

Width: 300mm Depth: 85mm

WBS28-OM

Wall bracket including opal matt glass shade shown in antique nickel. Hand finished in either polished brass (-PB), old brass (-OB), black bronze (-BB), antique bronze (-AB), antique nickel (-AN), or bright chrome (-BC).

Wiring: 1x B22 (BC), 60 watt maximum globe holder(s).

Width: 300mm Depth: 150mm

Also available with acid frost glass (WBS28AF)



Flash gold wall bracket including frosted glass shade.

Wiring: 1x B22 (BC), 60 watt maximum globe holder(s).



WBS27-OM

Wall bracket including opal matt glass shade shown in antique nickel.

Hand finished in either polished brass (-PB), old brass (-OB), black bronze (-BB),
antique bronze (-AB), antique nickel (-AN), or bright chrome (-BC).

Wiring: 1x B22 (BC), 60 watt maximum globe holder(s).

Width: 300mm **Depth**: 150mm Also available with acid frost glass (WBS278AF)

WBS2789

Wall bracket including fluted frosted glass shade shown in polished brass. Hand finished in either polished brass (-PB), old brass (-OB), black bronze (-BB), antique bronze (-AB), antique nickel (-AN), or bright chrome (-BC).

Wiring: 1x B22 (BC), 60 watt maximum globe holder(s).

WBR5-G2GS

Twickenham wall bracket with an integrated G2GS gallery. Hand finished in either polished brass (-PB), old brass (-OB), black bronze (-BB), antique bronze (-AB), antique nickel (-AN), or bright chrome (-BC).

ROBERT KITTO

Wiring: 1x B22 (BC), 60 watt maximum globe holder(s).

Width: 100mm Depth: 120mm





Shown in antique nickel with an S1017-C shade.





WBR4-CNDL

Verandah wall bracket shown in antique bronze. Hand finished in either polished brass (-PB), old brass (-OB), black bronze (-BB), antique bronze (-AB), antique nickel (-AN), or bright chrome (-BC). (-AN and -BC) finishes come with white candle covers.

Wiring: 1x E14 (SES), 60 watt maximum globe holder(s).





WBR4-CB22

Verandah wall bracket shown in antique bronze with an **\$152-WL** shade. Hand finished in either polished brass (-PB), old brass (-OB), black bronze (-BB), antique bronze (-AB), antique nickel (-AN), or bright chrome (-BC).

> Wiring: 1x B22 (BC), 60 watt maximum globe holder(s).

> > Width: 100mm Depth: 120mm Height: 120mm.

White Candle cover with all finishes.





WBR4-2G2DS

Verandah twin wall bracket shown in bright chrome with 2x **\$2515** shades. Hand finished in either polished brass (-PB), old brass (-OB), black bronze (-BB), antique bronze (-AB), antique nickel (-AN), or bright chrome (-BC).

> Wiring: 2x B22 (BC), 60 watt maximum globe holder(s).

Width: 210mm Depth: 120mm



Twickenham wall bracket with an integrated 3 way spider, shown in bright chrome with an S6752T shade. Hand finished in either polished brass (-PB), old brass (-OB), black bronze (-BB), antique bronze (-AB), antique nickel (-AN), or bright chrome (-BC).

Wiring: 1x B22 (BC), 60 watt maximum globe holder(s).

Width: 100mm Depth: 120mm



WBRC

Whitmore wall bracket shown in black bronze with an **\$92720** glass shade.

Hand finished in either polished brass (-PB), old brass (-OB), black bronze (-BB), antique bronze (-AB), antique nickel (-AN), bright chrome (-BC) or powder coated (-PC).

Wiring: 1x B22 (BC), 60 watt maximum globe holder(s).

Width: 100mm Depth: 160mm Height: 120mm.



Whitmore wall bracket shown in bright chrome. Hand finished in either polished brass (-PB), old brass (-OB), black bronze (-BB), antique bronze (-AB), antique nickel (-AN), bright chrome (-BC), or powder coated (-PC).

Wiring: 1x E14 (SES), 60 watt maximum globe holder(s).

Width: 100mm Depth: 160mm Height: 120mm.

(-PB, -OB, -BB and -AB) finishes come with cream candle covers.

WBM39

Wellington decorative wall bracket shown in antique nickel. Hand finished in either polished brass (-PB), old brass (-OB), black bronze (-BB), antique bronze (-AB), antique nickel (-AN), bright chrome (-BC) or powder coated (-PC).

Wiring: 1x B22 (BC), 60 watt maximum globe holder(s).

Width: 80mm Depth: 110mm Height: 120mm.



wiring: 1x B22 (BC), of width: 80m

WBM41-CNDL

Wellington wall bracket shown in bright chrome. Hand finished in either polished brass (-PB), old brass (-OB), black bronze (-BB), antique bronze (-AB), antique nickel (-AN), bright chrome (-BC), or powder coated (-PC).

Wiring: 1x E14 (SES), 60 watt maximum globe holder(s).

Width: 100mm **Depth**: 175mm **Height**: 120mm. (-PB, -OB, -BB and -AB) finishes come with cream candle covers.

WB-CP6A

Vintage wall bracket shown in antique bronze with a **VIN-ST64-60-E27** vintage globe. Hand finished in either polished brass (-PB), old brass (-OB), black bronze (-BB), antique bronze (-AB), antique nickel (-AN), bright chrome (-BC), or powder coated (-PC).

Wiring: 1x B22 (BC), 60 watt maximum globe holder(s).

Width: 80mm

WBM40

Wellington wall bracket shown in antique nickel with a **G2** antique nickel gallery and an **S3004** shade.Hand finished in either polished brass (-PB), old brass (-OB), black bronze (-BB), antique bronze (-AB), antique nickel (-AN), bright chrome (-BC) or powder coated (-PC).

Wiring: 1x B22 (BC), 60 watt maximum globe holder(s).

Width: 80mm Depth: 110mm Height: 90mm.





Woollahra wall bracket shown in antique bronze with an **SMC150** antique bronze shade. Hand finished in either polished brass (-PB), old brass (-OB), black bronze (-BB), antique bronze (-AB),

antique nickel (-AN), bright chrome (-BC), or powder coated (-PC).

Wiring: 1x B22 (BC), 60 watt maximum globe holder(s).

Width: 80mm

WBL68 WBL69

ROBERT KITTO

Callington round tube wall bracket shown in bright chrome with an S5-W silk shade available in bright chrome (-BC), and stain nickel (-SN).

Wiring: 1x B22 (BC), 60 watt maximum globe

holder(s).

Width: 105mm Depth: 180mm Height: 210mm Back plate Height:

155mm.



Callington square tube wall bracket shown in bright chrome with an **\$5-B** silk shade available in bright chrome (-BC), and stain nickel (-SN).

> Wiring: 1x B22 (BC), 60 watt maximum globe holder(s).

> > Width: 105mm Depth: 180mm Height: 210mm Back plate Height: 155mm.

WB45-G3DS

Morgan round tube wall bracket shown in bright chrome with an \$2295 shade. Hand finished in either polished brass (-PB), old brass (-OB), black bronze (-BB), antique bronze (-AB), antique nickel (-AN), bright chrome (-BC) or powder coated (-PC).

Wiring: 1x B22 (BC), 60 watt maximum globe holder(s).

Width: 80mm Depth: 130mm Height: 200mm

78



Murray round tube wall bracket shown in antique bronze with an S5-WSQ silk square shade. Hand finished in either polished brass (-PB), old brass (-OB), black bronze (-BB), antique bronze (-AB), antique nickel (-AN), bright chrome (-BC) or powder coated (-PC).

Wiring: 1x B22 (BC), 60 watt maximum globe holder(s).

Width: 80mm Depth: 130mm Height: 210mm Weight: 1.1Kg Back plate Height: 125mm.



WBL6037

Bright chrome wall bracket with included glass shade. Available only in bright chrome.

Wiring: 1x E27 (ES), 60 watt maximum globe holder(s).

Height: 295mm Depth: 140mm Back plate diameter: 120mm



WB2978-2

Two light plumbing wall bracket, available only in galvanised bronze. Shown with 2x VIN-**ST64-E27** vintage globes.

Wiring: 2x E27 (ES), 60 watt maximum globe holder(s).

Height: 150mm



Plumbing wall bracket, available only in galvanised bronze. Shown with a VIN-T45-E27 vintage globes.

> Wiring: 1x E27 (ES), 60 watt maximum globe holder(s).

> > Height: 150mm

Accessories - Shades



To highlight a particular area of your room with subtle, subdued lighting, the use of shades is a perfect way to achieve a toned-down ambience. At Robert Kitto, our extensive collection of light shades come in various shapes and colours and, with our variety of materials, there is sure to be a shade to match your desired aesthetic or purpose in a room. Our premium quality products are made from the best materials available, and our designs range from classical to modern, chic styles. The lamp shades reflect the quality and thought put into each of our products, and you will not be disappointed from the choices in our extensive catalogue.

Glass stands as the most popular material for light shades and our extensive range of glass shades, perfectly represent the diversity and versatility of our repertoire. Choose from one of our clear glass shades to achieve a bright diversified illumination, which spreads around large rooms, or select one of our frosted glass designs for a more even and subdued lighting effect. If you like abstract, modern styles, our frosted or coloured glass shades would be a great addition to enhance the overall look and feel of your room.

Among other materials, browse our equally popular metal shades, ranging from stylish satin nickel, which can be powder coated to your choice of colour to match your decor, to durable and affectionate brass shades hand finished in South Australia, also adjustable to suit your setting. Metal shades provide more focused lighting, reflecting more light than glass shades and are ideal in settings such as above bench tops, where bright light is essential. Our designs can fit all requirements from retro themes to modern homes and corporate buildings. Choosing the perfect shade is easy with the large number of high quality options that we provide at Robert Kitto Lighting.

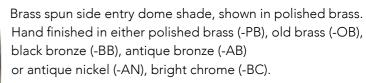
SMC11-AB

Brass spun conical shade finished in antique bronze.






SMD150



Neck: 30mm (BC) Height: 90mm. Width: 150mm Depth: 150mm



SMC150

Brass spun conical shade, shown in old brass. Hand finished in either polished brass (-PB), old brass (-OB), black bronze (-BB), antique bronze (-AB), antique nickel (-AN) or bright chrome (-BC).

Neck: 30mm (BC) Height: 170mm. Width: 170mm Depth: 170mm





SML₁₀-SN

Steel spun dome shade, finished in satin nickel. White inside (underneath).

Weight: 0.43Kg. Neck: 30mm (BC)

Height: 130mm. Width: 240mm Depth: 240mm Also available in painted colours (SML10-PC)

Also spun in brass, hand finished inside and out in old brass (-OB), antique bronze (-AB) or iron rust (-IR)

SML14-OB

Brass spun dome shade, shown in old brass. Hand finished in either old brass (-OB), antique bronze (-AB) or iron rust (-IR).

Neck: 30mm (BC) Height: 165mm. Width: 360mm Depth: 360mm

Weight: 0.72Kg.

Also spun in steel, and finished in satin nickel (SML14-SN) or available in painted colours (SML10-PC). White inside (underneath).



SML18-AB

Brass spun dome shade, shown in antique bronze. Hand finished in either old brass (-OB), antique bronze (-AB), or iron rust (-IR).

Neck: 30mm (BC) Height: 220mm. Width: 460mm Depth: 460mm Weight: 1.48Kg.

Also spun in steel, and finished in satin nickel (SML14-SN). White inside (underneath).

Painted steel conical shade.

Weight: 0.1Kg. Neck: 30mm (BC) Height: 85mm. Width: 220mm Depth: 220mm

Shown in matt black (white inside). Also available in other painted colours or in satin nickel (SMC8-SN)



SMC10-PC Green

Painted steel conical shade.

Weight: 0.31Kg. Neck: 30mm (BC)

Height: 110mm. Width: 260mm Depth: 260mm.

Shown in green (white inside). Also available in other painted colours or in satin nickel (SMC10-SN).



SMC12-PC White

Painted steel conical shade.

Weight: 0.23Kg. Neck: 30mm (BC) Height: 130mm. Width: 310mm Depth: 310mm

Shown in white (white inside). Also available in other painted colours or in satin nickel (SMC12-SN).



SMC14-SN

Steel conical shade, finished in satin nickel White inside (underneath).

Weight: 0.66Kg. Neck: 30mm

(BC)

Height: 150mm. Width: 370mm **Depth**: 370mm Also available in painted colours (SMC14-PC).







ROBERT KITTO PRINTER OF

S152-BL

Six inch black round linen bottom mount shade. Top dimensions 89mm diameter.

Width: 152mm Depth: 152mm Height: 178mm. Neck: 30mm (BC), Weight: 0.2Kg.



S5-WSQ

Five inch white square silk bottom mount shade. Top dimensions 85mm x 85mm.

Width: 125mm Depth: 125mm Height: 125mm. Neck: 30mm (BC), Weight: 0.1Kg.



S152-WL

Six inch white round linen bottom mount shade. Top dimensions 89mm diameter.

Width: 152mm Depth: 152mm Height: 178mm. Neck: 30mm (BC), Weight: 0.2Kg.





S5

Five inch white round silk bottom mount shade. Top dimensions 85mm diameter.

Width: 125mm Depth: 125mm Height: 125mm. Neck: 30mm (BC), Weight: 0.1Kg.

Available in white (-W), black (-B) and cream (-C).



S1801-C

Clear rounded glass.

Neck: 57mm (G2) Height: 180mm. Width: 180mm Depth: 180mm



S1017-OG

Opal gloss conical glass.

Neck: 57mm (G2) Height: 170mm. Width: 170mm Depth: 170mm

Also available in clear (S1017-C).

S1801-OG

Opal gloss rounded glass.

Neck: 57mm (G2) Height: 180mm. Width: 180mm Depth: 180mm



S1029

Clear conical glass.

Neck: 57mm (G2) Height: 290mm. Width: 290mm Depth: 290mm

Also available in opal gloss (\$1030).





S1020-OG

Opal gloss conical glass.

Neck: 30mm (BC) Height: 70mm. Width: 200mm Depth: 200mm

Also available in green (S1020-G).





Cream conical glass.

Neck: 57mm (G2) Height: 115mm. Width: 250mm Depth: 250mm

Also available in two larger sizes (SGC12-C) and (SGC14-C). (SGC12-C) **Height**: 140mm. **Width**: 300mm **Depth**: 300mm (SGC14-C) **Height**: 150mm. **Width**: 350mm **Depth**: 350mm



SGC10-OG

Opal gloss conical glass.

Neck: 57mm (G2) Height: 115mm. Width: 250mm Depth: 250mm

Also available in two larger sizes (SGC12-OG) and (SGC14-OG). (SGC12-OG) **Height**: 140mm. **Width**: 300mm **Depth**: 300mm (SGC14-OG) **Height**: 150mm. **Width**: 350mm **Depth**: 350mm



Green conical glass.

Neck: 57mm (G2) Height: 115mm. Width: 250mm Depth: 250mm

Three other sizes available (SGC8-G) (SGC12-G) and (SGC14-G). (SGC8-G) **Height**: 100mm. **Width**: 200mm **Depth**: 200mm (SGC12-G) **Height**: 140mm. **Width**: 300mm **Depth**: 300mm (SGC14-G) **Height**: 150mm. **Width**: 350mm **Depth**: 350mm



SGC10-OM

Opal matt conical glass.

Neck: 57mm (G2) Height: 115mm. Width: 250mm Depth: 250mm

Also available in two larger sizes (SGC12-OG) and (SGC14-OG). (SGC12-OM) **Height**: 140mm. **Width**: 300mm **Depth**: 300mm (SGC14-OM) **Height**: 150mm. **Width**: 350mm **Depth**: 350mm



SGC10-A

Amber conical glass.

Neck: 57mm (G2) Height: 115mm. Width: 250mm Depth: 250mm

Also available in two larger sizes (SGC12-C) and (SGC14-C).

(SGC12-A) **Height**: 140mm. **Width**: 300mm **Depth**: 300mm (SGC14-A) **Height**: 150mm. **Width**: 350mm **Depth**: 350mm







S6835-W

Round glass bowl. **Height**: 90mm. **Width**: 350mm **Depth**: 350mm

Neck: 3x10mm holes for studs.

Also available in acid frost (-AF).



S1565-40

Round acid frost glass bowl.

Height: 150mm. Width: 400mm Depth: 400mm

Neck: 3x10mm holes for studs.

Also available in a larger size \$1565-50.

Width: 500mm Depth: 500mm Height: 200mm.



S1018

Width: 330mm

Depth: 330mm

Height: 110mm.

Round glass acid frost bowl.

Neck: 3x4mm holes for studs.

Round glass acid frost bowl.

Width: 330mm Depth: 330mm Height: 110mm.

Neck: 3x4mm holes for studs.



S4530

Round fluted acid frost glass bowl.

Height: 175mm. Width: 300mm Depth: 300mm

Neck: 3x4mm holes for studs.

Also available in a larger size, (S4531).

Height: 235mm. Width: 400mm Depth: 400mm

S709

Round acid frost glass bowl.

Height: 135mm. Width: 300mm Depth: 300mm

Neck: 3x4mm holes for studs.







Round glass opal matt bowl.

Width: 270mm Depth: 270mm

Height: 180mm.

Neck: 210mm (G8), or gravity hooks.



S018-AF

Round glass acid frost bowl. Width: 400mm Depth: 400mm Height: 200mm. **Neck**: gravity hooks.

Also available in matt opal S018-OM.

And also available in a smaller size, (S017-AF) acid frost, (S017-OM) opal matt.

Height: 160mm. Width: 300mm Depth: 300mm



S4528

Round matt opal glass bowl. Height: 190mm. Width: 300mm Depth: 300mm

Neck: 210mm (G8), or gravity hooks.



S1222-OM

Round opal matt glass bowl. Height: 180mm. Width: 330mm Depth: 330mm Neck: gravity hooks.

Available in acid frost (S1222-AF).



S900

Round opal matt glass bowl. Height: 140mm. Width: 300mm Depth: 300mm Neck: gravity hooks.

Available in a larger size (\$920) Height: 180mm. Width: 400mm

Depth: 400mm



S6946

Round opal matt glass bowl. Height: 200mm. Width: 350mm Depth: 350mm **Neck**: gravity hooks.



Acid etched glass shade.

Neck: 108mm (G4)

SVL1





Acid frost glass shade. Height: 210mm.

Width: 275mm Depth: 275mm

Neck: 108mm (G4)

Also available in opal matt (\$76424-OM).



S71191-AF

Acid frost glass shade. Height: 420mm. Width: 200mm Depth: 200mm Neck: 108mm (G4) Also available in opal matt (S71191-OM).



S016-OM

Opal matt glass shade.

Height: 200mm. Width: 260mm

Depth: 260mm **Neck**: 108mm (G4)

Also available in acid frost (S016-AF).









S950

Opal matt glass shade.

Height: 200mm. Width: 260mm Depth: 260mm Neck: 108mm (G4)



S6032-OM

Acid frost glass shade

Height: 200mm. Width: 420mm Depth: 420mm

Neck: 108mm (G4)

Also available in acid frost (S6032-AF).



Opal gloss glass shade Height: 200mm. Width: 260mm Depth: 260mm **Neck**: 108mm (G4)

Also available in larger size (S9014).

Height: 360mm. Width: 400mm Depth: 400mm **Neck**: 159mm (G6)





Clear cut glass. Neck: 108mm (G4) Height: 115mm. Width: 180mm Depth: 180mm



Frost and clear cut glass. **Neck**: 108mm (G4) Height: 115mm. Width: 180mm. Depth: 180mm



Clear cut glass. **Neck**: 108mm (G4) Height: 115mm. Width: 180mm Depth: 180mm



Acid frost cut glass. **Neck**: 108mm (G4) Height: 115mm. Width: 180mm Depth: 180mm



Acid etched glass. **Neck**: 108mm (G4) Height: 115mm. Width: 180mm Depth: 180mm



Acid etched glass. **Neck**: 57mm (G2) Height: 135mm. Width: 155mm Depth: 155mm



Neck: 57mm (G2) Height: 120mm.

Width: 120mm Depth: 120mm

S501-1

Clear cut glass.



S501-2



Frost and clear cut glass. Neck: 57mm (G2) Height: 120mm. Width: 120mm Depth: 120mm



S501-3



S501-4



S501-5

Acid etched glass. Neck: 57mm (G2) Height: 120mm. Width: 120mm Depth: 120mm



Double etched glass.

Neck: 30mm (BC)

Height: 120mm. Width: 130mm Depth: 130mm





S1700

Acid etched glass.

Neck: 30mm (BC)

Height: 120mm. Width: 130mm Depth: 130mm

Also available with amber tip (S1701), or with ruby tip (S1702).



ROBERT KITTO Denning O

S163

Double etched glass.
Neck: 30mm (BC)
Height: 120mm.
Width: 130mm
Depth: 130mm







Pink frosted glass. **Neck**: 30mm (BC)

Height: 100mm. Width: 135mm Depth: 135mm



S205

Acid etched glass.

Neck: 30mm (BC)

Height: 100mm. Width: 135mm Depth: 135mm

Also available in inverse pattern, i.e. clear etched (S204).

S505

Acid etched glass.

Neck: 30mm (BC)

Height: 140mm. Width: 130mm Depth: 130mm

Also available in inverse pattern, i.e. clear etched (S504).



S1509

Acid frost and clear glass. **Neck**: 57mm (G2)

Height: 95mm. Width: 160mm Depth: 160mm



S96930

Acid ruby glass.

Neck: 57mm (G2)

Height: 90mm. Width: 145mm Depth: 145mm

Also available in acid frost (S93254).

Also available in acid amber (S96928).





S03-037

Acid pink glass.

Neck: 57mm (G2)

Height: 110mm. Width: 160mm Depth: 160mm

Also available in acid frost (S01-037).



S404

Acid frost glass.

Neck: 57mm (G2)

Height: 130mm. Width: 130mm Depth: 130mm





Opal matt glass.

Neck: 57mm (G2)

Height: 100mm. Width: 150mm Depth: 150mm



S2170

Opal matt glass. **Neck**: 57mm (G2)

Height: 140mm. Width: 160mm Depth: 160mm



S77273-OG

Opal gloss glass.

Neck: 57mm (G2)

Height: 100mm. Width: 150mm Depth: 150mm

Also available in acid frost (S77273-AF).



S3133

Acid etched glass. **Neck**: 57mm (G2)

Height: 115mm. Width: 180mm Depth: 180mm





S2295

Opal gloss glass. **Neck**: 83mm (G3)

Acid frost glass.

Neck: 57mm (G2) Height: 180mm. Width: 105mm Depth: 105mm



ROBERT KITTO

S2740

Acid frost glass. **Neck**: 57mm (G2)

Height: 150mm. Width: 110mm Depth: 110mm



S93036

Opal matt glass. **Neck**: 57mm (G2) Height: 140mm. Width: 130mm Depth: 130mm



S93039

Opal matt glass. **Neck**: 57mm (G2)

Height: 130mm. Width: 110mm Depth: 110mm



S92719

Acid frost glass. Neck: 57mm (G2) Height: 140mm. Width: 110mm Depth: 110mm



S7598

Neck: 57mm (G2) Height: 145mm. Width: 140mm Depth: 140mm Also available in acid frost (S2766).





ROBERT KITTO PRINTER OF

Acid frost patterned. **Neck**: 57mm (G2) Height: 90mm. Width: 110mm Depth: 110mm



S211

Opal gloss glass. Neck: 83mm (G3) Height: 180mm. Width: 140mm Depth: 140mm



S31723

Opal matt glass. **Neck**: 57mm (G2)

Height: 180mm. Width: 140mm Depth: 140mm



SPH150-AF

Acid frost sphere. **Neck**: 83mm (G3)

Height: 150mm. Width: 150mm Depth: 150mm Larger sizes available with Neck: 108mm (G4)

SPH200-AF 200mm sphere SPH250-AF 250mm sphere



SPH150-OG

Opal gloss sphere. **Neck**: 83mm (G3)

Height: 150mm. Width: 150mm Depth: 150mm

Larger sizes available with **Neck**: 108mm (G4)

SPH200-OG 200mm sphere SPH250-OG 250mm sphere SPH300-OG 300mm sphere



SPH150-OM

Opal matt sphere. **Neck**: 83mm (G3)

Height: 150mm. Width: 150mm Depth: 150mm Larger sizes available with Neck: 108mm (G4)

> SPH200-OM 200mm sphere SPH250-OM 250mm sphere

> SPH300-OM 300mm sphere

SPH250-AE 250mm sphere

SPH150-AE

Acid etched sphere. **Neck**: 83mm (G3) Height: 150mm. Width: 150mm Depth: 150mm Larger sizes available with **Neck**: 108mm (G4) SPH200-AE 200mm sphere







Clear diamond cut glass. **Neck**: 57mm (G2) Height: 200mm. Width: 125mm Depth: 125mm Also available in grape (S802) and plain (S801P)

ROBERT KITTO Denning O





S1

Acid diamond cut glass. **Neck**: 57mm (G2)

Height: 200mm. Width: 125mm Depth: 125mm

S901

Clear diamond cut glass.

Neck: 57mm (G2) Height: 230mm. Width: 155mm Depth: 155mm

Also available in plain (S901P).





S902

Clear grape glass.

Neck: 57mm (G2) Height: 230mm. Width: 155mm Depth: 155mm





Acid frost cut glass.

Neck: 83mm (G3)

Height: 170mm.

Width: 110mm

Depth: 110mm



S1060

Acid frost diamond cut glass.

Neck: 83mm (G3)

Height: 170mm. Width: 110mm Depth: 110mm




S94029

Acid frost flame glass.

Neck: 83mm (G3)

Height: 170mm. Width: 130mm Depth: 130mm







S987 Acid etched glass with 10mm hole for F7 finial, specify colour. **Neck**: 108mm (G4) Height: 280mm. Width: 220mm Depth: 220mm

S2705

Acid frost cut glass. **Neck**: 108mm (G4)

Height: 270mm. Width: 180mm Depth: 180mm

S1122

Acid etched glass. **Neck**: 108mm (G4) Height: 275mm. Width: 230mm Depth: 230mm





S190

Opal gloss glass. **Neck**: 57mm (G2)

Height: 100mm. Width: 225mm Depth: 225mm.

Height: 125mm. Width: 280mm Depth: 280mm.





ROBERT KITTO PRINTER OF

Acid frost fluted glass. Neck: 30mm (BC)

Height: 140mm. Width: 120mm Depth: 120mm

S4745

Acid frost fluted glass. Neck: 45mm (ES) Height: 105mm. Width: 180mm Depth: 180mm Also available in two larger sizes. (S4746) Height: 125mm. Width: 300mm Depth: 300mm (S4747) **Height**: 140mm. **Width**: 400mm **Depth**: 400mm



S92110

Acid frost glass. **Neck**: 45mm (ES) Height: 140mm. Width: 300mm Depth: 300mm

Also available in a larger size (\$92111). Height: 140mm. Width: 400mm Depth: 400mm





S92426

Acid frost fluted glass. Neck: 45mm (ES) Height: 100mm. Width: 160mm Depth: 160mm





Acid frost fluted glass. Neck: 45mm (ES) Height: 150mm. Width: 400mm Depth: 400mm



S8044-9

Clear fluted Holophane style glass. **Neck**: 57mm (G2)

Height: 150mm.Width: 400mm Depth: 400mm









S8044-6

Clear fluted Holophane style glass.

Neck: 57mm (G2)

Height: 150mm. Width: 400mm Depth: 400mm

\$2515

Clear fluted Holophane style glass. **Neck**: 57mm (G2)

Height: 105mm. Width: 180mm Depth: 180mm

S1279

Clear fluted Holophane style glass.

Neck: 45mm (ES)

Height: 400mm. Width: 400mm Depth: 420mm









Opal gloss schoolhouse style glass.

Neck: 159mm (G6) Height: 200mm. Width: 400mm Depth: 400mm

S2250

Opal gloss schoolhouse style glass.

Neck: 108mm (G4)

Height: 170mm.

Width: 250mm

Depth: 250mm

Larger size available (S2400)

Neck: 159mm (G6)

Height: 230mm.

Width: 400mm

Depth: 400mm



S1300

Opal gloss schoolhouse style glass.

Neck: 108mm (G4) Height: 170mm. Width: 300mm Depth: 300mm

Smaller size available (S1100)

Height: 150mm. Width: 225mm Depth: 225mm

Larger size available (\$1400) **Neck**: 159mm (G6) **Height**: 230mm.

> Width: 400mm Depth: 400mm





Light design is one of the most important aspects of your home décor. For your interiors to look and feel good, it's important to choose not only the right light fittings, but the right accessories and parts. At Robert Kitto, we have a wide range of lighting accessories and parts to bring out the best from your lights. Choose from our extensive selection of galleries and glasses to create the perfect pendant or suspension light. We stock a vast range of cast pressed

and spun brass components as well as a wide selection of electrical and other parts to repair or redesign your light fittings if needed. Whether you want your table light rewired with an inline switch or a switch on the lamp holder instead, Robert Kitto Lighting can repair and adjust your lamps whilst meeting all safety standards and approvals.

The first light globe was invented over two hundred years ago, it was dull, expensive

and only lasted a day. It was not until the late 19th century when Thomas Edison made filament globes which lasted over one thousand hours and after George Westinghouse's large-scale manufacturing plant took control, globes were able to be produced on a commercial scale and thus, the electric lighting industry begin. Now, 100 years since Edison's filament lights were produced, they are still shining

in style at Robert Kitto Lighting. With all sorts of shapes and sizes the long fine filaments within our vintage globes glow a beautiful bright amber. Now a modern addition, as history repeats, try our vintage globe lights, available with a range of cord suspensions available in many colours and designs. We at Robert Kitto strive to deliver quality and reliability, and our products accessories, and service are sure to satisfy.





Round Italian decorative die cast solid brass downlight shown in old brass with a LED Module.

ROBERT KITTO

Recomended for posh cafes, fine dining restraunts, swanky bar bulkheads, European styled villas, or any other space that deserves a quality fitting but lacks the room required for hanging fittings. Hand finished in either polished brass (-PB), old brass (-OB), black bronze (-BB), antique bronze (-AB), antique nickel (-AN), or bright chrome (-BC).

Cutout: 90mm.



DL-ZR1084

Square Italian decorative die cast solid brass downlight shown in old brass with a LED Module. Recomended for posh cafes, fine dining restraunts, swanky bar bulkheads, European styled villas, or any other space that deserves a quality fitting but lacks the room required for hanging fittings.

Hand finished in either polished brass (-PB), old brass (-OB), black bronze (-BB), antique bronze (-AB), antique nickel (-AN), or bright chrome (-BC).

Cutout: 90mm.



F1228

7 Watt Dimmable LED Module. Fits our range of brass downlights as well as being a complete module to retro fit many existing halogen downlights. 80CRI 60 degree beam angle 3000k Warm white 720 lumen output 50 000 hour lifespan.

Cutout: 50mm (MR16 size).



DL6340

Italian pressed brass downlight shown in bright chrome with a LED Module, Hand finished in either polished brass (-PB), old brass (-OB), black bronze (-BB), antique bronze (-AB), antique nickel (-AN), or bright chrome (-BC). Cutout: 90mm.



DL6320

Italian pressed brass downlight shown in black bronze with a LED Module, Hand finished in either polished brass (-PB), old brass (-OB), black bronze (-BB), antique bronze (-AB), antique nickel (-AN), or bright chrome (-BC). Cutout: 90mm.



Italian pressed brass downlight shown in antique nickel with a LED Module, Hand finished in either polished brass (-PB), old brass (-OB), black bronze (-BB), antique bronze (-AB), antique nickel (-AN), or bright chrome (-BC). Cutout: 90mm.



DL6320

Italian pressed brass downlight shown in bright chrome with a LED Module, Hand finished in either polished brass (-PB), old brass (-OB), black bronze (-BB), antique bronze (-AB), antique nickel (-AN), or bright chrome (-BC). Cutout: 90mm.



DL6420

Italian pressed brass downlight shown in antique nickel with a LED Module, Hand finished in either polished brass (-PB), old brass (-OB), black bronze (-BB), antique bronze (-AB), antique nickel (-AN), or bright chrome (-BC). Cutout: 90mm.



DL6040

Italian pressed brass downlight shown in old brass with a LED Module, Hand finished in either polished brass (-PB), old brass (-OB), black bronze (-BB), antique bronze (-AB), antique nickel (-AN), or bright chrome (-BC) Cutout: 90mm.

4 Final No.

VIN-LED-C35-B15

ROBERT KITTO PRINTER OF

4 Filament,
Non-Dimmable
vintage LED globe,
B15 (SBC) brass base
240 Volt 0.0133 Amp (3.2 Watt)
2200 Kelvin (Warm White)
175 Lumen output.

VIN-LED-ST64-B22

Non-Dimmable vintage LED globe, B22 (BC) brass base 4 Filaments, 240 Volt 0.017 Amp (4 Watt) 2200 Kelvin (Warm White) 270 Lumen output.



VIN-LED-ST64-B22

4 Filament Non-Dimmable vintage LED globe, B22 (BC) brass base 240 Volt 0.017 Amp (4 Watt) 2200 Kelvin (Warm White) 270 Lumen output.

VIN-LED-C35T-B15

4 Filament,
Non-Dimmable
vintage LED globe,
B15 (SBC) brass base
240 Volt 0.0133 Amp (3.2 Watt)
2200 Kelvin (Warm White)
175 Lumen output.

VIN-LED-ST64-E27

4 Filament, Non-Dimmable vintage LED globe, E27 (ES) brass base 240 Volt 0.017 Amp (4 Watt) 2200 Kelvin (Warm White) 270 Lumen output.



VIN-LED-C35-E14

4 Filament, Non-Dimmable vintage LED globe, E14 (SES) brass base 240 Volt 0.0133 Amp (3.2 Watt) 2200 Kelvin (Warm White) 175 Lumen output.



VIN-LED-C35T-E14

4 Filament,
Non-Dimmable
vintage LED globe,
E14 (SES) brass base
240 Volt 0.0133 Amp (3.2 Watt)
2200 Kelvin (Warm White)
175 Lumen output.





VIN-T9-60-B22

Vintage incandescent globe B22 (BC) brass base 12 Anchors 240 Volt 0.25 Amp (60 Watt) Dimmable

ROBERT KITTO



VIN-ST64-60-B22

Dimmable vintage incandescent globe, B22 (BC) brass base 19 Anchors, 240 Volt 0.25 Amp (60 Watt)



VIN-T45-60-B22

Vintage incandescent globe, B22 (BC) brass base 15 Anchors, 240 Volt 0.25 Amp (60 Watt) Dimmable



VIN-ST64-60-E27

Vintage incandescent globe, E27 (ES) brass base 19 Anchors, 240 Volt 0.25 Amp (60 Watt) Dimmable



VIN-T45-60-E27

Vintage incandescent globe, E27 (ES) brass base 15 Anchors, 240 Volt 0.25 Amp (60 Watt) Dimmable



VIN-T9-60-E27

Vintage incandescent globe, E27 (ES) brass base 12 Anchors, 240 Volt 0.25 Amp (60 Watt) Dimmable

VIN-G125-60-E27

ROBERT KITTO

Vintage incandescent globe, E27 (ES) brass base 29 Anchors, 240 Volt 0.25 Amp (60 Watt) Dimmable



VIN-G125-60-B22

Vintage incandescent globe, B22 (BC) brass base 29 Anchors, 240 Volt 0.25 Amp (60 Watt) Dimmable







VIN-G95D-E27

Dimmable vintage incandescent globe, E27 (ES) brass base 19 Anchors, 240 Volt 0.17 Amp (40 Watt) Diamond Cut.



Dimmable vintage incandescent globe, E27 (ES) brass base 19 Anchors, 240 Volt 0.17 Amp (40 Watt) Balloon shape Cut.



VIN-G95-60-E27

Vintage incandescent globe, E27 (ES) brass base 19 Anchors, 240 Volt 0.25 Amp (60 Watt) Dimmable



VIN-G95-SF-E27

Vintage incandescent globe, E27 (ES) brass base Squirrel Filament, 240 Volt 0.1 Amp (25 Watt)





CABLE-3CLFBLC

250 Volt 7.5 Amp rated black cotton filled flexible cable. 100M roll x 7.5mm diameter double insulated 3 x 0.75mm 24/0.2 strands

CABLE-3CLFBC

250 Volt 7.5 Amp rated brown cotton filled flexible cable. 100M roll x 7.5mm diameter double insulated 3x 0.75mm 24/0.2 strands

CABLE-3CLFGC

250 Volt 7.5 Amp rated gold cotton filled flexible cable. 100M roll x 7.5mm diameter double insulated 3 x 0.75mm 24/0.2 strands

CABLE-3CLFGYC

250 Volt 7.5 Amp rated grey cotton filled flexible cable. 100M roll x 7.5mm diameter double insulated 3 x 0.75mm 24/0.2 strands

CABLE-3CLFRC

250 Volt 7.5 Amp rated red cotton filled flexible cable. 100M roll x 7.5mm diameter double insulated 3 x 0.75mm 24/0.2 strands

CABLE-CLFWC

250 Volt 7.5 Amp rated white cotton filled flexible cable.

100M roll x 7.5mm diameter double insulated 3 x 0.75mm 24/0.2 strands

CABLE-3CBW

250 Volt 7.5 Amp rated B&W cotton filled flexible cable. 100M roll x 7.5mm diameter double insulated 3 x 0.75mm 24/0.2 strands

CABLE-3CLFB

250 Volt 7.5 Amp rated black PVC flexible cable. 100M roll x 7.5mm diameter double insulated 3 x 0.75mm 24/0.2 strands

CABLE-3CLFC

250 Volt 7.5 Amp rated clear PVC flexible cable. 100M roll x 7.5mm diameter double insulated 3 x 0.75mm 24/0.2 strands

CABLE-3CLFG

250 Volt 7.5 Amp rated gold PVC flexible cable. 100M roll x 7.5mm diameter double insulated 3 x 0.75mm 24/0.2 strands

CABLE-3CLFW

250 Volt 7.5 Amp rated white PVC flexible cable. 100M roll x 7.5mm diameter double insulated 3 x 0.75mm 24/0.2 strands

CABLE-3CT-BLACK

250 Volt 7.5 Amp rated black twisted Italian silk flexible cable. 50M roll double insulated 3 x 0.75mm 24/0.2 strands

CABLE-3CT-BROWN

250 Volt 7.5 Amp rated brown twisted Italian silk flexible cable. 50M roll double insulated 3 x 0.75mm 24/0.2 strands

CABLE-3CT-GOLD

250 Volt 7.5 Amp rated gold twisted Italian silk flexible cable. 50M roll double insulated 3 x 0.75mm 24/0.2 strands



CABLE-2CFB

250 Volt 7.5 Amp rated black PVC flat flexible cable. 100M roll x 7.5mm diameter double insulated 2 x 0.75mm 24/0.2 strands

CABLE-2CFC

250 Volt 7.5 Amp rated clear PVC flat flexible cable. 100M roll x 7.5mm diameter double insulated 2 x 0.75mm 24/0.2 strands

CABLE-2CFG

250 Volt 7.5 Amp rated gold PVC flat flexible cable. 100M roll x 7.5mm diameter double insulated 2 x 0.75mm 24/0.2 strands

CABLE-2CFW

250 Volt 7.5 Amp rated white PVC flat flexible cable. 100M roll x 7.5mm diameter double insulated 2 x 0.75mm 24/0.2 strands

CABLE-2CLFC



250 Volt 7.5 Amp rated clear PVC flexible cable. 100M roll x 7.5mm diameter double insulated 2 x 0.75mm 24/0.2 strands



SW-KS1-BLACK

Black 250 Volt 2.0 Amp

switch.



Clear 250 Volt 2.0 Amp rated serviceable cordline rated serviceable cordline switch.



SW-KS1-GOLD

Gold 250 Volt 2.0 Amp rated serviceable cordline switch.



SW-KS1-WHITE

White 250 Volt 2.0 Amp rated serviceable cordline switch.

FS-KS2-BLACK

Black 250 Volt 2.0 Amp rated serviceable cordline foot switch.



CABLE-3CPSB

ROBERT KITTO

Black 3 core PVC cordset, molded plug, inline switch. 2.5 metres. 250 Volt 7.5 Amp rated, double insulated 3 x 0.75mm 24/0.2 strands.

CABLE-3CPSG

Gold 3 core PVC cordset, molded plug, inline switch. 2.5 metres. 250 Volt 7.5 Amp rated, double insulated 3 x 0.75mm 24/0.2 strands.



White 3 core PVC cordset, molded plug, inline switch. 2.5 metres. 250 Volt 7.5 Amp rated, double insulated 3 x 0.75mm 24/0.2 strands.

CABLE-TLCS

Brown 3 core cotton filled table lamp cordset with molded plug, 2.5 metres, 250 Volt 7.5 Amp rated, double insulated 3 x 0.75mm 24/0.2 strands.



CABLE-3CPG

Gold 3 core PVC table lamp cordset with molded plug. 2.5 metres. 250 Volt 7.5 Amp rated, double insulated 3 x 0.75mm 24/0.2 strands. Also available in black (3CPB).


CABLE-FSCS

Black 3 core PVC floor lamp cordset with molded plug. 4.0 metres. 250 Volt 7.5 Amp rated, double insulated 3 x 0.75mm 24/0.2 strands.



CABLE-3CFS

Black 3 core PVC cordset, molded plug, inline foot switch. 4.3 metres. 250 Volt 2.5 Amp rated, double insulated 3 x 0.75mm 24/0.2 strands.



inline switch. 2.5 metres. 250 Volt 7.5 Amp rated, double insulated 2 x 0.75mm 24/0.2 strands.

CABLE-2CPSB

Black 2 core PVC cordset, molded plug, inline switch. 2.5 metres. 250 Volt 7.5 Amp rated, double insulated 2 x 0.75mm 24/0.2 strands.

CABLE-2CPSW

White 2 core PVC cordset, molded plug, inline switch. 2.5 metres. 250 Volt 7.5 Amp rated, double insulated 2 x 0.75mm 24/0.2 strands.





Black 2 core PVC cordset with molded plug. 2.5 metres. 250 Volt 7.5 Amp rated, double insulated 2 x 0.75mm 24/0.2 strands.

CABLE-2C2G

Gold 2 core PVC cordset with molded plug. 2.5 metres. 250 Volt 7.5 Amp rated, double insulated 2 x 0.75mm 24/0.2 strands.



CABLE-2C2MC

Clear 2 core PVC cordset with molded plug. 2.5 metres. 250 Volt 7.5 Amp rated, double insulated 2 x 0.75mm 24/0.2 strands.

Brass 5 Piece globe holder

Bayonet Cap - B22 (BC) M10x1

entry, no earth with 30mm shade

ring. 250 Volt 2.0 Amp rated.

60 Watt maximum.

LHGP018C-NICKEL

Brass 5 Piece globe holder

Bayonet Cap - B22 (BC)

M10x1 entry, earthed.

with 30mm shade ring.

250 Volt 2.0 Amp rated.

60 Watt maximum.



LHGP016C-BRASS

Brass 5 Piece globe holder Bayonet Cap - B22 (BC) M10x1 entry, no earth. with 30mm shade ring. 250 Volt 2.0 Amp rated. 60 Watt maximum.



LHGP018C-BRASS

Brass 5 Piece globe holder Bayonet Cap - B22 (BC) M10x1 entry, earthed. With 30mm shade ring. 250 Volt 2.0 Amp rated. 60 Watt maximum. Available with 12.7mm entry (LHGP018C-12).



LH1413E

Brass Bayonet Cap switched globe holder - B22 (BC) M10x1 entry, earthed. with plain body no ring. 250 Volt 2.0 Amp rated. 60 Watt maximum.



ROBERT KITTO

LHGP016C-BRONZE

Brass 5 Piece globe holder Bayonet Cap - B22 (BC) M10x1 entry, no earth with 30mm shade ring. 250 Volt 2.0 Amp rated. 60 Watt maximum.



LHGP018C-BRONZE

Brass 5 Piece globe holder Bayonet Cap - B22 (BC) M10x1 entry, earthed. with 30mm shade ring. 250 Volt 2.0 Amp rated. 60 Watt maximum.



LH3413E

Brass Bayonet Cap switched globe holder - B22 (BC) 12.7mm entry, earthed. with 30mm shade ring. 250 Volt 2.0 Amp rated. 60 Watt maximum.



LHGP018BT-BRASS

Brass batten fix globe holder Bayonet Cap - B22 (BC) M10x1 entry, earthed. with 30mm shade ring. 250 Volt 2.0 Amp rated. 60 Watt maximum.



LHGP05C

Aluminium 2P Bayonet Cap globe holder - B22 (BC) M10x1 entry, no earth. Golden anodised finish 250 Volt 2.0 Amp rated. 60 Watt maximum.



LHGP016C-NICKEL LHGPE27-P

Aluminium 3 Piece globe holder Bayonet Cap - E27 (ES) 12.7mm 26TPl entry, earthed with plain body no ring. 250 Volt 2.0 Amp rated. 60 Watt maximum.



LHB22S-B

Black switched Bayonet Cap globe holder - B22 (BC) M10x1 entry, no earth. with shade ring skirt. 250 Volt 2.0 Amp rated. 60 Watt maximum.



LHGPE27-C

Aluminium 5 Piece globe

with 45mm shade rings. 250

Volt 2.0 Amp rated. 60 Watt

maximum.

White switched Bayonet Cap globe holder - B22 (BC) M10x1 entry, no earth. with shade ring skirt. 250 Volt 2.0 Amp rated. 60 Watt maximum.



LHGP014P-BRASS

Brass 4 Piece globe holder holder Bayonet Cap - E27 (ES) Small bayonet cap - B15 12.7mm 26TPI entry, no earth (SBC)M10x1 entry, no earth with plain body no ring. 250 Volt 2.0 Amp rated. 60 Watt maximum.



LHB22-B

Black 3 Piece Bayonet Cap globe holder - B22 (BC) M10x1 entry, no earth. with shade ring skirt. 250 Volt 2.0 Amp rated. 60 Watt maximum.



LHB15-W

White 4 Piece globe holder Small bayonet cap - B15 (SBC) M10x1 entry, no earth with 30mm shade ring. 250 Volt 2.0 Amp rated. 60 Watt maximum.



LHB22-W

White 3 Piece Bayonet Cap globe holder - B22 (BC) M10x1 entry, no earth. with shade ring skirt. 250 Volt 2.0 Amp rated. 60 Watt maximum.



LHE14

Black 3 Piece globe holder Small edision screw, E14 (SES) M10x1 entry, no earth. with shade ring skirt. 250 Volt 2.0 Amp rated. 60 Watt maximum.



LHE27WB

Plastic globe holder Edison Screw - E27 (ES) L shaped bracket, no earth. with plain body no ring. 250 Volt 2.0 Amp rated. 60 Watt maximum.



LHE27-B

Black 4 Piece globe holder Edison Screw - E27 (ES) M10x1 entry, no earth. with 45mm shade ring. 250 Volt 4.0 Amp rated. 60 Watt maximum.



LHE27-W

White 4 Piece globe holder Edison Screw - E27 (ES) M10x1 entry, no earth. with 45mm shade ring. 250 Volt 4.0 Amp rated. 60 Watt maximum.



LHE14L

Black long 3 piece candle globe holder Small edison screw - E14 (SES). M10x1 integrated lock nut with earth. 250 Volt 2.0 Amp rated. Height: 105mm. Ø 30mm. Height: 105mm. Ø 30mm. Height: 105mm. Ø 30mm. 60 Watt maximum.

Height: 105mm Ø 28mm



LHE14S

Black short 3 piece candle globe holder Small edison screw - E14 (SES). M10x1 integrated lock nut with earth. 250 Volt 2.0 Amp rated. 60 Watt maximum.

Height: 70mm Ø 28mm



ROBERT KITTO

LAGG10-W

Italian opaque white LHE14L globe holder.

Italian opaque cream imitation candle cover for imitation candle cover for LHE14L globe holder.

LAGG10-C



LAGG10-A

Italian opaque antique imitation candle cover for LHE14L globe holder.



LAGG7-W

Italian opaque white imitation candle cover for imitation candle cover LHE14S globe holder.

Italian opaque cream for LHE14S globe holder. Height: 70mm. Ø 30mm. Height: 70mm. Ø 30mm.

LAGG7-C



LAGG7-A

Italian opaque antique imitation candle cover for LHE14S globe holder. Height: 70mm. Ø 30mm.



BTD105

Italian brass drip imitation candle cover for LHE14L globe holder, shown in black bronze. Hand finished in either polished brass (-PB), old brass (-OB), black bronze (-BB), antique bronze (-AB), antique nickel (-AN), satin nickel (-SN), bright nickel (-BN), bright chrome (-BC), or powder coated (-PC).

Height: 105mm. Ø 30mm.





shown in bright chrome. Hand finished in either polished brass (-PB), old brass (-OB), black bronze (-BB), antique bronze (-AB), antique nickel (-AN), satin nickel (-SN), bright nickel (-BN), bright chrome (-BC), or powder coated (-PC).

Height: 105mm. Ø 30mm.







Brass Extension rod 5/8" x 500mm threaded both ends 5mm x 26TPI with straight through coupling, shown in antique bronze.

Hand finished in either polished brass (-PB), old brass (-OB), black bronze (-BB), antique bronze (-AB), antique nickel (-AN), satin nickel (-SN), bright nickel (-BN), bright chrome (-BC), or powder coated (-PC).

Also available in lengths of 750mm (BER58-0750), and 1000mm (BER58-1000).

BER34-0500

Brass Extension rod 3/4" x 500mm threaded both ends 5mm x 26TPI with straight through coupling, shown in antique nickel. Hand finished in either polished brass (-PB), old brass (-OB), black bronze (-BB), antique bronze (-AB), antique nickel (-AN), satin nickel (-SN), bright nickel (-BN), bright chrome (-BC), or powder coated (-PC).

Also available in lengths of 750mm (BER34-0750), and 1000mm (BER34-1000).

BER12-0500

Brass Extension rod 1/2" x 500mm threaded both ends 5mm x 26TPI with straight through coupling, shown in polished brass.
Hand finished in either polished brass (-PB), old brass (-OB), black bronze (-BB), antique bronze (-AB), antique nickel (-AN), satin nickel (-SN), bright nickel (-BN), or powder coated (-PC).

Also available in lengths of 750mm (BER12-0750), and 1000mm (BER12-1000).

BER38-0500

Brass Extension rod 3/8" x 500mm threaded both ends 5mm x 26TPI with straight through coupling, shown in satin nickel. Hand finished in either polished brass (-PB), old brass (-OB), black bronze (-BB), antique bronze (-AB), antique nickel (-AN), satin nickel (-SN), bright nickel (-BN), bright chrome (-BC), or powder coated (-PC).

Also available in lengths of 750mm (BER38-0750), and 1000mm (BER38-1000).

ROV-C6-11

Light duty rectangular link nickel coloured steel chain, 1000mm lengths.

ROV-C6-33

Light duty rectangular link brass coloured steel chain, 1000mm lengths.

Light duty rectangular link bronze coloured steel chain, 1000mm lengths.

ROV-C9-11

Regular duty oval link nickel coloured steel chain, 1000mm lengths.

ROV-C9-33

Regular duty oval link brass coloured steel chain, 1000mm lengths.



Regular duty oval link bronze coloured steel chain, 1000mm lengths.

ROV-C8-11

Heavy duty rectangular link nickel coloured steel chain, 1000mm lengths.

ROV-C8-33

Heavy duty rectangular link brass coloured steel chain, 1000mm lengths.

ROV-C8-43

Heavy duty rectangular link bronze coloured steel chain, 1000mm lengths.

GH-C7-04

Heavy duty 4mm rectangular link raw brass chain, 475mm lengths.

GH-C7-05

Heavy duty 5mm rectangular link raw brass chain, 475mm lengths.

GH-C3

Regular duty oval link decorative raw brass chain, 475mm lengths.



Heavy duty rectangular link decorative raw brass chain.



VP3

glass shades).

G4G

finished in either



Brass adapter for B22 (BC) globe holder

to 45mm shade. Hand finished in either

polished brass (-PB), old brass (-OB),

antique nickel (-AN), orbright chrome

Cast brass 4.25" (108mm) gallery with 30mm entry for a B22 (BC) globe holder. Hand

ROBERT KITTO





Pressed brass 2.25" (57mm) open gallery with 30mm entry for a B22 (BC) globe holder. black bronze (-BB), antique bronze (-AB), Hand finished in either polished brass (-PB), (-BC). Also shown VP3D (Deeper for thick old brass (-OB), black bronze (-BB), antique bronze (-AB), antique nickel (-AN), or bright chrome (-BC).



G3GS

Cast brass 3.25" (83mm) gallery with 10mm entry for intergrating into a fitting. Hand finished in either polished brass (-PB), old brass (-OB), black bronze (-BB), antique bronze (-AB), antique nickel (-AN), or bright chrome (-BC).

Available in 4.25", 3.25" and 2.25" sizes (G4GS), (G3GS) and (G2GS) respectively.



G5S

Pressed brass 5.25" (133mm) gallery with 10mm entry for intergrating into a fitting. Hand finished in either polished brass (-PB), old brass (-OB), black bronze (-BB), antique bronze (-AB), antique nickel (-AN), or bright chrome (-BC). Available in 4.25" and 3.25" sizes (G4S) and (G3S) respectively.



polished brass (-PB), old brass (-OB),

black bronze (-BB), antique bronze (-AB),

G6DS

Spun brass 6.25" (159mm) gallery with 10mm entry for intergrating into a fitting. Hand finished in either polished brass (-PB), old brass (-OB), black bronze (-BB), antique bronze (-AB), antique nickel (-AN), or bright chrome (-BC). Available in 4.25", 3.25" and 2.25" sizes each with three screws instead of four. (G4DS), (G3DS) and (G2DS) respectively.



Pressed brass 8.25" (210mm) gallery with 30mm entry for a B22 (BC) globe holder. Hand finished in either polished brass (-PB), old brass (-OB), black bronze (-BB), antique bronze (-AB), antique nickel (-AN), or bright chrome (-BC). Available in 6.25", 5.25", 4.25", 3.25" and 2.25" sizes each with three screws instead of four. (G6), (G5), (G4), (G3) and (G2) respectively.

CPD145

Pressed ceiling plate with

holder shown in old brass.

Hand finished in either

polished brass (-PB), old

brass (-OB), black bronze

(-AB), antique nickel (-AN),

(-BB), antique bronze

cast decorative column

CPD102 **CG130**

Cast ceiling plate with cast decorative column and sconce cup and globe and sconce cup and globe holder shown in black bronze. Hand finished in either polished brass (-PB), old brass (-OB), black bronze (-BB), antique bronze (-AB), antique nickel (-AN), or

Cast Gimbal brass 130mm height with 30mm entry for a B22 (BC) globe holder. 2.25" (57mm) top shade support. Hand finished in either polished brass (-PB), old brass (-OB), black bronze (-BB), antique bronze (-AB), antique nickel (-AN), or bright chrome (-BC).

Brass Gimbal 130mm height with 30mm entry for a B22 (BC) globe holder. 2.25" (57mm) top shade support. Hand finished in either polished brass (-PB), old brass (-OB) black bronze (-BB) antique bronze (-AB), antique nickel (-AN) or bright chrome (-BC).

ABG130









ROV N60

60mm zinc plated steel all threaded tube M10x1mm. Available in lengths of 10mm, 15mm, 20mm, 25mm, 30mm, 40mm, 45mm, 50mm, 60mm, 70mm, 80mm, 90mm, 100mm, 125mm, 150mm, 300mm & 1000mm.

Cast brass decorative 8.25" (210mm) spider with 30mm entry for a B22 (BC) globe holder. Hand finished in either polished brass (-PB), old brass (-OB), black bronze (-BB), antique bronze (-AB), antique nickel (-AN),

ET3

Earth tag with 10mm hole for earthing multiple globe holder metal pendants or fittings with a non-metal globe holder.

MISCL-CUP-HOOK

Steel hook for ceiling mounting hanging fittings which are fitted with a Suspension hook





or bright chrome (-BC).

ROV LN9

Zinc plated steel M10x1mm lock nut 13mm hexagonal.

SF8

100mm ceiling plate offset

stained woodblock. Hand

finished in either

old brass (-OB),

black bronze (-BB),

antique bronze (-AB),

antique nickel (-AN),

or bright chrome (-BC).

polished brass (-PB),

swivle mounted on a 120mm

CPO

CPOLH

Deep ceiling plate and hook 100mm ceiling plate offset mounted on a 85mm stained swivle and B22 (BC) globe woodblock. Hand finished in holder attached to a 120mm either polished brass (-PB), stained woodblock. old brass (-OB), Hand finished in black bronze (-BB), polished brass (-PB), antique bronze (-AB), old brass (-OB), antique nickel (-AN), black bronze (-BB), or bright chrome (-BC). antique bronze (-AB),

CPHD

CP

ROBERT KITTO



antique nickel (-AN),

100mm ceiling plate with 30mm hole to cover a batten fix B22 (BC) globe holder. Hand finished in either polished brass (-PB), old brass (-OB), black bronze (-BB) antique bronze (-AB), antique nickel (-AN), CPLH3 or bright chrome (-BC).

75mm ceiling plate, sconce cup and B22 (BC) globe holder. Hand finished in either polished brass (-PB), old brass (-OB). black bronze (-BB), antique bronze (-AB), antique nickel (-AN), or bright chrome (-BC).



CPLH4


100mm ceiling plate, sconce cup and B22 (BC) globe holder. Hand finished in either polished brass (-PB), old brass (-OB). black bronze (-BB), antique bronze (-AB), antique nickel (-AN), or bright chrome (-BC).



CPH

100mm ceiling plate and hook mounted on a 120mm stained woodblock. Hand finished in either polished brass (-PB), old brass (-OB), black bronze (-BB), antique bronze (-AB), antique nickel (-AN), or bright chrome (-BC).







WB50

120mm stained woodblock with 50mm hole.

CPOLH3C

CPLH3C

75mm diecast decorative ceiling plate, sconce cup and B22 (BC) globe holder. Hand finished in either polished brass (-PB), old brass (-OB), black bronze (-BB). antique bronze (-AB), antique nickel (-AN), or bright chrome (-BC).



75mm diecast decorative ceiling plate, offset swivel sconce cup and B22 (BC) globe holder. Hand finished in either polished brass (-PB), old brass (-OB), black bronze (-BB), antique bronze (-AB), antique nickel (-AN), or bright chrome (-BC).



CA44-34

100mm spun brass ceiling canopy with 19.050mm hole, Hand finished in either polished brass (-PB), old brass (-OB) black bronze (-BB), antique bronze (-AB), antique nickel (-AN), or bright chrome (-BC). Available in 3/4" (CA44-34) Available in 5/8" (CA44-58) Available in 1/2" (CA44-12) Available in 3/8" (CA44-10)





CA45-10

100mm brass ceiling canopy with 10mm hole, shown in black bronze. Hand finished in either polished brass (-PB), old brass (-OB) black bronze (-BB), antique bronze (-AB), antique nickel (-AN), or bright chrome (-BC). Available in 1/2" (CA45-12)

CA44-10SG

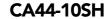
100mm ceiling canopy with 10mm hole, 90mm x 10mm stem and brass cord grip. Hand finished in either polished brass (-PB), old brass (-OB), black bronze (-BB), antique bronze (-AB), antique nickel (-AN), or bright chrome (-BC).





CA72-10

60mm brass ceiling canopy with 10mm hole, shown in polished brass. Hand finished in either polished brass (-PB), old brass (-OB). black bronze (-BB), antique bronze (-AB), antique nickel (-AN), or bright chrome (-BC) Available in 1/2" (CA72-12)



100mm ceiling canopy with 10mm hole, 90mm x 10mm stem and brass hook. Hand finished in either polished brass (-PB), old brass (-OB), black bronze (-BB), antique bronze (-AB), antique nickel (-AN), or bright chrome (-BC).



CA44-10SL







90mm brass ceiling canopy with 10mm hole, shown in polished brass. Hand finished in either polished brass (-PB) old brass (-OB), black bronze (-BB) antique bronze (-AB), antique nickel (-AN), or bright chrome (-BC).



CA15-10

90mm brass ceiling canopy with 10mm hole, shown in old brass. Hand finished in either polished brass (-PB), old brass (-OB), black bronze (-BB), antique bronze (-AB), antique nickel (-AN), or bright chrome (-BC).

FF200-BG FF-GOUGER-12

Brass flush fitting with glass ring and finial, shown in powder coated satin black. Hand finished in either polished brass (-PB), old brass (-OB), black bronze (-BB), antique bronze (-AB), antique nickel (-AN), or bright chrome (-BC).

ROBERT KITTO

Gouger flush fitting 2xB22 (BC) shown in polished brass with an S4495 shade. Also available in a one light, smaller size FF-GOUGER-10.





B22 BC ornate cast head with a solid offset swivel and cast decorative back plate. Shown in black bronze. Hand finished in either polished brass (-PB), old brass (-OB), black bronze (-BB), antique bronze (-AB), antique nickel (-AN), or bright chrome (-BC).

CP6





12Volt B22 BC batten fix 80mm ceiling plate deep globe holder cover shown in antique bronze. Hand finished in either polished brass (-PB), old brass (-OB), black bronze (-BB), antique bronze (-AB), antique nickel (-AN), or bright chrome (-BC).



CPZ130

12 Volt B22 BC batten fix 80mm ceiling plate deep globe holder cover shown in antique bronze. Hand finished in either polished brass (-PB), old brass (-OB), black bronze (-BB), antique bronze (-AB), antique nickel (-AN), or bright chrome (-BC).



Gold batten fix cover 4.25" (108mm) gallery with 30mm entry for a B22 (BC) globe holder.



FF4-S

Silver batten fix cover 4.25" (108mm) gallery with 30mm entry for a B22 (BC) globe holder.



FF4-W

White batten fix cover 4.25" (108mm) gallery with 30mm entry for a B22 (BC) globe holder. Shown with **\$2250** glass shade.



Gold batten fix cover 3.25" (83mm) gallery with 30mm entry for a B22 (BC) globe holder.



FF3-S

Silver batten fix cover 3.25" (83mm) gallery with 30mm entry for a B22 (BC) globe holder.

Shown with **\$211** glass shade.



FF3-W

White batten fix cover 3.25" (83mm) gallery with 30mm entry for a B22 (BC) globe holder.



Ceiling - Suspensions

Many houses today are not seeing wide offerings of choice when it comes to lighting, especially over kitchen benches and main living spaces, lacking the character to reflect the home and the people living in it.

Hanging suspension lights are a fantastic way to liven up your home, adding colour, style and more light to brighten up your home. Our extensive range of suspensions is continuously growing, featuring glass shades, metal shades and shadeless cord suspensions. It is clear that hanging suspensions are a great addition to create a more illuminated and comfortable home.

Suspended lights are a delight to use in any setting and add a new dimension to your home lighting needs. These lights look and feel good, and add a large dose of class and style to the surroundings. There is a range of styles and purposes for suspension lights and there is no better place to look than Robert Kitto. We offer a wide range of the best products, meticulously constructed with well thought-out designs.

Take a look at our basic models in the Brass Cord Suspension (BCS) and Brass Rod Suspension (BRS) series of suspension lights. These are simply constructed and sport an easygoing, minimalist look, providing great illumination for rooms that require some extra lighting. The BC models are available with your choice of metal finish, and the BR models feature decorative chain adornments giving them a classy and regal look. If you are looking for fashionable working lights for your kitchen or work area, consider our Tom Dixon replica models, which are specially made using design influences from Indian cookware for an additional hint of style. The copper fittings and the matt black finish give these a modern and contemporary look. Need a more retro or rustic ambience and want a little extra old school class? Take a look at our special range of iron rust hanging lights. Specially finished by hand so that no two units are the same, these sport the old-world charm and feel to elevate your interiors to the next level. When looking for suspension lights, shop at Robert Kitto, and you can be guaranteed of complete satisfaction.









Brass cord Suspension with an integrated G2D gallery shown in polished brass with an SGC12-OG glass shade.

Hand finished in either polished brass (-PB), old brass (-OB), black bronze (-BB), antique bronze (-AB), antique nickel (-AN), bright chrome (-BC) or powder coated (-PC).

Wiring: 1x B22 (BC), 60 watt maximum globe holder(s).

Width: 120mm Depth: 120mm

Height: 100mm + Suspension: 1000mm brown cotton

-AN, -BC and -PC finishes have black cotton cable as

standard.



BCS1

Brass cord Suspension shown in black bronze with a **G4** black bronze gallery and an **S2250** shade.

Hand finished in either polished brass (-PB), old brass (-OB), black bronze (-BB), antique bronze (-AB), antique nickel (-AN), bright chrome (-BC) or powder coated (-PC).

Wiring: 1x B22 (BC), 60 watt maximum globe holder(s).

Width: 120mm Depth: 120mm

Height: 100mm +

Suspension: 1000mm brown cotton standard.

-AN, -BC and -PC finishes have black cotton cable as standard.



BCS4

Brass cord Suspension shown in polished brass with an SMC14-PC Green shade.

> Hand finished in either polished brass (-PB), old brass (-OB), black bronze (-BB), antique bronze (-AB), antique nickel (-AN), bright chrome (-BC) or powder coated (-PC).

Wiring: 1x B22 (BC), 60 watt maximum globe holder(s).

Width: 120mm Depth: 120mm

Suspension: 1000mm brown cotton standard.

-AN, -BC and -PC finishes have black cotton cable as standard.

BCS5

Brass cord Suspension shown in satin nickel with an \$2188 shade.

Wiring: 1x B22 (BC), 60 watt maximum globe holder(s).

Width: 80mm Depth: 80mm

Height: 80mm + **Suspension**: 1000mm brown

cotton standard.



Brass cord Suspension shown in iron rust with an SML14-IR shade.

Hand finished in either polished brass (-PB), old brass (-OB), black bronze (-BB), antique bronze (-AB), antique nickel (-AN), bright chrome (-BC) powder coated (-PC), or iron rust (-IR).

Wiring: 1x B22 (BC), 60 watt maximum globe holder(s).

Width: 80mm Depth: 80mm

Height: 80mm + **Suspension**: 1000mm

brown cotton standard.

-AN, -BC and -PC finishes have black cotton cable as standard.





BCS8



BCS3

Brass cord suspension with an integrated G2D gallery shown in polished brass. Hand finished in either polished brass (-PB), old brass (-OB), black bronze (-BB), antique bronze (-AB), antique nickel (-AN), bright chrome (-BC) or powder coated (-PC).

> Wiring: 1x B22 (BC), 60 watt maximum globe holder(s).

Width: 120mm Depth: 120mm Height: 130mm + Suspension: 1000mm brown cotton standard. -AN, -BC and -PC finishes have black cotton cable as standard.



BCS₁

Brass cord suspension shown in polished brass. Hand finished in either polished brass (-PB), old brass (-OB), black bronze (-BB), antique bronze (-AB), antique nickel (-AN), bright chrome (-BC) or powder coated (-PC).

Wiring: 1x B22 (BC), 60 watt maximum globe holder(s).

Width: 120mm Depth: 120mm Height: 100mm + **Suspension**: 1000mm brown cotton standard.

-AN, -BC and -PC finishes have black cotton cable as standard.



Brass cord suspension shown in polished brass. Hand finished in either polished brass (-PB), old brass (-OB), black bronze (-BB), antique bronze (-AB), antique nickel (-AN), bright chrome (-BC) or powder coated (-PC).

> Wiring: 1x B22 (BC), 60 watt maximum globe holder(s).

Width: 80mm Depth: 80mm Height: 80mm + Suspension: 1000mm brown cotton standard. -AN, -BC and -PC finishes have black cotton cable as standard.



Brass cord suspension shown in polished brass. Hand finished in either polished brass (-PB), old brass (-OB), black bronze (-BB), antique bronze (-AB), antique nickel (-AN), bright chrome (-BC) or powder coated (-PC).

Wiring: 1x B22 (BC), 60 watt maximum globe holder(s).

Width: 120mm Depth: 120mm Height: 130mm + Suspension: 1000mm brown cotton standard. -AN, -BC and -PC finishes have black cotton cable as standard.



Brass cord suspension shown in antique bronze with Black cotton cable and a VIN-G95-60-B22 vintage globe. Hand finished in either polished brass (-PB), old brass (-OB), black bronze (-BB), antique bronze (-AB), antique nickel (-AN), bright chrome (-BC), or powder coated (-PC).

> Wiring: 1x B22 (BC), 60 watt maximum globe holder(s).

Width: 80mm Depth: 80mm Height: 90mm + Suspension: 1000mm brown cotton standard.



BCS₆

Brass cord suspension shown in antique bronze with black cable and a VIN-ST64-60-B22 vintage globe. Hand finished in either polished brass (-PB), old brass (-OB), black bronze (-BB), antique bronze (-AB), antique nickel (-AN), bright chrome (-BC), or powder coated (-PC).

Wiring: 1x B22 (BC), 60 watt maximum globe holder(s).

Width: 80mm Depth: 80mm **Height**: 80mm + **Suspension**: 1000mm brown cotton standard.



BCS₆

Also shown in antique nickel with red cable and a VIN-G125-60-B22 vintage globe.



Brass cord suspension shown in antique bronze. Hand finished in either polished brass (-PB), old brass (-OB), black bronze (-BB), antique bronze (-AB), antique nickel (-AN), bright chrome (-BC) or powder coated (-PC).

Wiring: 1x B22 (BC), 60 watt maximum globe holder(s).

Width: 80mm Depth: 80mm Height: 120mm +

Suspension: 1000mm brown cotton standard.

Brass cord suspension shown in old brass. Hand finished in either polished brass (-PB), old brass (-OB) black bronze (-BB), antique bronze (-AB), antique nickel (-AN), bright chrome (-BC), or powder coated (-PC)

Wiring: 1x B22 (BC), 60 watt maximum globe holder(s).

Width: 275mm Depth: 80mm Height: 310mm + Suspension: 1000mm brown cotton









Brass pendant suspension with black cotton flex, an integrated deep cup and loop shown in antique bronze with an antique bronze **SMC11** shade.

Hand finished in either polished brass (-PB), old brass (-OB), black bronze (-BB), antique bronze (-AB), antique nickel (-AN), bright chrome (-BC) or powder coated (-PC).

Wiring: 1x B22 (BC), 60 watt maximum globe holder(s).

Width: 100mm Depth: 100mm

Height: 250mm + **Suspension**: 1000mm Cotton cable



BCS2-G2GS-ELH

Brass pendant suspension with black cotton flex, an integrated G2GS cast gallery and an extended lamp holder shown in antique nickel with an **\$1029** shade.

Hand finished in either polished brass (-PB), old brass (-OB), black bronze (-BB), antique bronze (-AB), antique nickel (-AN), bright chrome (-BC) or powder coated (-PC).


Wiring: 1x B22 (BC), 60 watt maximum globe holder(s).

Width: 100mm Depth: 100mm

Height: 300mm + **Suspension**: 1000mm Cotton cable

-PB, -OB, -BB, -AB finishes come with brown cotton flex. Other colours optional.







Brass pendant suspension with black twisted italian silk flex, an integrated deep cup and loop shown in antique bronze with an **SML14-AB** shade. Hand finished in either old brass (-OB), antique bronze (-AB), satin nickel (-SN), or powder coated (-PC).

Wiring: 1x B22 (BC), 60 watt maximum globe holder(s). Width: 100mm Depth: 100mm Height: 250mm + Suspension: 1000mm Cotton cable



BCS2TS

Brass pendant suspension with black twisted italian silk flex, an integrated deep cup and loop shown in satin nickel with an **SML18-SN** shade. Hand finished in either old brass (-OB),antique bronze (-AB), satin nickel (-SN), or powder coated (-PC).

Wiring: 1x B22 (BC), 60 watt maximum globe holder(s). **Width**: 100mm **Depth**: 100mm

Height: 250mm + Suspension: 1000mm Cotton cable



BRS1275-G2GS

Brass rod suspension with an integrated G2GS cast gallery, shown in antique nickel with an **S1801-OG** glass shade. Hand finished in either polished brass (-PB), old brass (-OB), black bronze (-BB), antique bronze (-AB), antique nickel (-AN), or bright chrome (-BC).

Wiring: 1x B22 (BC), 60 watt maximum globe holder(s).

Weight: 0.7Kg. Width: 100mm Depth: 100mm Height: 60mm + Suspension: 12.700mm x 750mm

BRS1275-G2GS

Brass rod suspension with integrated G2GS cast gallery shown in old brass with an **S1017-OG** shade. Hand finished in either polished brass (-PB), old brass (-OB), black bronze (-BB), antique bronze (-AB), antique nickel (-AN), bright chrome (-BC), or powder coated (-PC).

Wiring: 1x B22 (BC), 60 watt maximum globe holder(s).

Width: 100mm Depth: 100mm Height: 150mm + Suspension: 12.700mm x 750mm.



BRS5875-G3DS-ELH

Brass rod suspension with integrated extended lamp holder and G3DS gallery. Shown in antique nickel with an **\$1044** shade. Hand finished in either polished brass (-PB), old brass (-OB), black bronze (-BB), antique bronze (-AB), antique nickel (-AN), bright chrome (-BC) or powder coated (-PC).

Wiring: 1x B22 (BC), 60 watt maximum globe holder(s).

Width: 100mm Depth: 100mm Height: 375mm + Suspension: 15.875mm x 750mm

BRS1275-G2GS-ELH

Brass rod suspension with integrated G2GS cast gallery and extended lamp holder shown in antique nickel with an **\$1030** shade.

Hand finished in either polished brass (-PB), old brass (-OB), black bronze (-BB), antique bronze (-AB), antique nickel (-AN), bright chrome (-BC), or powder coated (-PC).

Wiring: 1x B22 (BC), 60 watt maximum globe holder(s).

Width: 100mm Depth: 100mm Height: 300mm + Suspension: 12.700mm x 750mm







BRS1275CDSC-E27

Brass rod suspension with a decorative spindle and cup, shown inbright chrome with an **\$1121** glass shade. Hand finished in either polished brass (-PB), old brass (-OB), black bronze (-BB), antique bronze (-AB), antique nickel (-AN), or bright chrome (-BC).

Wiring: 1x E27 (ES), 60 watt maximum globe holder(s).

Weight: 0.9Kg. Width: 100mm Depth: 100mm Height: 230mm + Suspension: 12.700mm x 750mm



BRS1275CDSC-B22

Brass rod suspension with decorative cast spindle and bell cup, shown in old brass with an SML14-OB shade. Hand finished in either old brass (-OB), antique bronze (-AB), or satin nickel (-SN).

Wiring: 1x B22 (BC), 60 watt maximum globe holder(s).

Weight: 0.9Kg. Width: 100mm Depth: 100mm Height: 230mm + Suspension: 12.700 x 750mm

BRS1275CDSC-E27

Brass rod suspension with a decorative spindle and cup, shown in antique nickel with an \$1279 glass shade. Hand finished in either polished brass (-PB), old brass (-OB), black bronze (-BB), antique bronze (-AB), antique nickel (-AN), or bright chrome (-BC).

Wiring: 1x E27 (ES), 60 watt maximum globe holder(s).

Weight: 0.9Kg. Width: 100mm Depth: 100mm Height: 230mm + Suspension: 12.700mm x 750mm

BRS1275CDS-G4DS

Brass rod suspension with decorative cast spindle and integrated **G4DS** gallery, shown in antique nickel with an **\$1550** glass shade.Hand finished in either polished brass (-PB), old brass (-OB), black bronze (-BB), antique bronze (-AB), antique nickel (-AN), bright chrome (-BC), or powder coated (-PC).

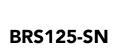
Wiring: 1x B22 (BC), 60 watt maximum globe holder(s).

Weight: 0.9Kg. Width: 100mm Depth: 100mm

Height: 245mm +

Suspension: 12.700 x 750mm





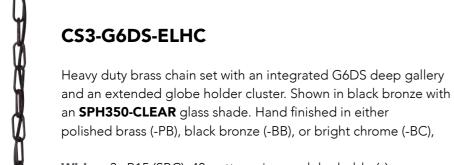
BRASS SUSPENSION RODS

Brass rod suspensions available in 3/8", 1/2", 5/8" and 3/4", in lengths of 500mm, 750mm and 1000mm. Available in all finishes; polished brass (-PB), old brass (-OB), black bronze (-BB), antique bronze (-AB), antique nickel (-AN), satin nickel (-SN), bright nickel (-BN), bright chrome (-BC) or powder coated (-PC).

Brass rod suspension shown in satin nickel with an **\$2188** shade.

Wiring: 1x B22 (BC), 60 watt maximum globe holder(s).

Weight: 0.4Kg. Width: 100mm Depth: 100mm **Height**: 50mm + **Suspension**: 12.700 x 500mm.



Wiring: 3x B15 (SBC), 40 watt maximum globe holder(s).

Width: 159mm Depth: 159mm

ROBERT KITTO

Height: 120mm + Suspension: C8 Chain x 1000mm.



BCS2-G6DS

Brass cord suspension with integrated G6DS deep gallery. Shown in Bright Chrome with clear PVC cable and a SPH350-CLEAR glass shade. Hand finished in either polished brass (-PB), old brass (-OB), black bronze (-BB), antique bronze (-AB), antique nickel (-AN), bright chrome (-BC), or powder coated (-PC).

Wiring: 1x B22 (BC), 60 watt maximum globe

Width: 159mm Depth: 159mm Height: 120mm + Suspension: 1000mm.



BRS-MOSMAN Brass rod set 15.875mm (5/8") by 750mm with a three globe holder cluster plus a band and finial set to suit to 2x \$1279 glass shades. Shown in black bronze with 2x S1279 glass shades Hand finished in either polished brass (-PB), old brass (-OB), black bronze (-BB), antique bronze (-AB), antique nickel (-AN), bright chrome (-BC), or powder coated (-PC). Wiring: 3x B22 (BC), 60 watt maximum globe holder(s). Weight: 1.1Kg Width: 120mm Depth: 120mm **Height**: 500mm + **Suspension**: 15.875mm x 500mm.





BRS5875-G6DS-BAF

Brass rod set 15.875mm (5/8") by 750mm plus a band and finial set to fit a 350mm sphere. Shown in black bronze with an **SPH350-OG** glass shade. Hand finished in either polished brass (-PB), old brass (-OB), black bronze (-BB), antique bronze (-AB), antique nickel (-AN), bright chrome (-BC), or powder coated (-PC).

Wiring: 1x B22 (BC), 60 watt maximum globe holder(s).

Width: 120mm Depth: 120mm

Height: 120mm + Suspension: 15.875mm x 750mm.



Counter weight suspension with gallery cup (G2DS) shown in two tone, polished brass and powder coated brunswick green gloss with a SGC12-G shade.

Hand finished in either polished brass (-PB), old brass (-OB), black bronze (-BB), antique bronze (-AB), antique nickel (-AN), bright chrome (-BC) or powder coated (-PC).

Wiring: 1x B22 (BC), 60 watt maximum globe holder(s).

Depth: 120mm

Height: 250mm + Suspension: 2500mm brown cotton standard, allows for variable height from one to two metres.

-AN, -BC and -PC finishes have black cotton cable as standard.



Counter weight suspension shown in polished brass with a SMC14-PC indian red shade. Hand finished in either polished brass (-PB), old brass (-OB), black bronze (-BB), antique bronze (-AB), antique nickel (-AN), bright chrome (-BC), or powder coated (-PC).

Wiring: 1x B22 (BC), 60 watt maximum globe holder(s).

Depth: 120mm

Height: 250mm + Suspension: 2500mm brown cotton standard allows for variable height from one to two metres.

-AN and -BC finishes have black cotton cable as standard.



Counter weight suspension shown in antique bronze with an SMC11 shade.

Wiring: 1x B22 (BC), 60 watt maximum globe holder(s).

Depth: 120mm **Height**: 250mm + **Suspension**: 2500mm brown cotton standard, allows for variable height from one to two metres.



CWSGC

Counter weight suspension shown in antique bronze with an SML14-AB shade. Hand finished in either old brass (-OB), antique bronze (-AB), or satin nickel (-SN).

Wiring: 1x B22 (BC), 60 watt maximum globe holder(s).

Depth: 120mm **Height**: 250mm + **Suspension**: 2500mm brown cotton standard, allows for variable height from one to two metres.

-SN finish has black cotton cable as standard.









CWSCB-2G2FS

Twin counter weight suspension with fluted die cast body and two integrated G2FS galleries shown in antique bronze with 2x **\$191** shades. Hand finished in either polished brass (-PB), old brass (-OB), black bronze (-BB), antique bronze (-AB), antique nickel (-AN), or bright chrome (-BC). -AN and -BC finishes have black cotton cable as standard.

Wiring: 2x B22 (BC), 60 watt maximum globe holder(s).

Width: 640mm **Depth**: 120mm **Height**: 250mm + **Suspension**: 2500mm cotton standard, allows for variable height from one to two metres.





St Leonards rise and fall chain suspension shown in polished brass with an **S6032-AF** glass. Hand finished in either polished brass (-PB), old brass (-OB), black bronze (-BB), antique bronze (-AB), antique nickel (-AN), or bright chrome (-BC).

Wiring: 1x B22 (BC), 60 watt maximum globe holder(s).

Depth: 120mm **Height**: 700mm (including glass) + **Suspension**: 12.700 x 500mm.



BRS-ST PETERS

St Peters rise and fall chain suspension shown in polished brass with an **\$71191-AF** glass. Hand finished in either polished brass (-PB), old brass (-OB), black bronze (-BB), antique bronze (-AB), antique nickel (-AN), or bright chrome (-BC).

Wiring: 1x B22 (BC), 60 watt maximum globe holder(s).

Depth: 120mm **Height**: 660mm (including glass) + **Suspension**: 12.700 x 500mm.

O



ROBERT KITTO

Brass rod suspension with decorative spindle and integrated G4S gallery, ring and finial encasing a large blown glass. Hand finished in either polished brass (-PB), old brass (-OB), black bronze (-BB), antique bronze (-AB), antique nickel (-AN), or bright chrome (-BC).

Wiring: 1x B22 (BC), 60 watt maximum globe holder(s).

Width: 240mm Depth: 240mm

Height: 380mm + Suspension: 12.700 x 750mm

Also available on chain PD300C-BGL. Also available with medium blown glass. (PD300R-BGM and PD300C-BGM).



PD400C-BGM

Satin black powder coated aluminium chain suspension with integrated G4S gallery, ring and finial encasing a medium blown glass.

Wiring: 1x B22 (BC), 60 watt maximum globe holder(s).

Width: 240mm Depth: 240mm Height: 280mm + Suspension: 1000m decorative C3 chain.

Also available on rod PD400R-BGM. Also available with Large blown glass. (PD400C-BGL and PD400R-BGL).



BRS343SR

Cromwell brass rod suspension shown in polished brass with a **G4** polished brass gallery and an **S76424-OM** shade. Hand finished in either polished brass (-PB), old brass (-OB), black bronze (-BB), antique bronze (-AB), antique nickel (-AN), or bright chrome (-BC).

Wiring: 1x B22 (BC), 60 watt maximum globe holder(s).

Width: 210mm Depth: 210mm

Height: 500mm + Suspension: 19.050mm x 300mm



Blyth brass rod suspension shown in black bronze with a **G8** black bronze gallery and an **S4972-OM** shade. Hand finished in either polished brass (-PB), old brass (-OB), black bronze (-BB), antique bronze (-AB), antique nickel (-AN), or bright chrome (-BC).

Wiring: 1x B22 (BC), 60 watt maximum globe holder(s).

Width: 210mm Depth: 210mm Height: 500mm + Suspension: 12.700mm x 300mm







SL₁

Claremont surround light suspension shown in polished brass with a **G2** polished brass gallery and an \$3133 shade. Hand finished in either polished brass (-PB), old brass (-OB), black bronze (-BB), antique bronze (-AB), antique nickel (-AN), or bright chrome (-BC).

Wiring: 1x B22 (BC), 60 watt maximum globe holder(s).

Width: 315mm Depth: 100mm

Height: 390mm + Suspension: 12.700mm x 750mm



SL2-G2DS

Claremont surround light suspension with an integrated G2DS gallery shown in polished brass with an \$3138 shade. Hand finished in either polished brass (-PB), old brass (-OB), black bronze (-BB), antique bronze (-AB), antique nickel (-AN), or bright chrome (-BC).

Wiring: 1x B22 (BC), 60 watt maximum globe holder(s).

Width: 315mm Depth: 100mm

Height: 390mm + Suspension: 12.700mm x

750mm

BRS1275-G6DS Brass rod suspension with integrated G6DS gallery shown in black bronze shown with an \$40 shade. Hand finished in either polished brass (-PB), old brass (-OB), black bronze (-BB), antique bronze (-AB), antique nickel (-AN), bright chrome (-BC) or powder coated (-PC). Wiring: 1x B22 (BC), 60 watt maximum globe holder(s). Width: 160mm Depth: 160mm Height: 180mm + Suspension: 12.700mm x 750mm **BRS125S-G4GS** Brass decorated rod suspension with integrated G4GS gallery shown in polished brass with a BER125 polished brass extension rod and joiner and an \$987 shade and F7 finial. Hand finished in either polished brass (-PB), old brass (-OB), black bronze (-BB), antique bronze (-AB), antique nickel (-AN), bright chrome (-BC) or powder coated (-PC). Wiring: 1x B22 (BC), 60 watt maximum globe holder(s). Width: 100mm Depth: 100mm Height: 125mm + Suspension: 12.700mm x 750mm

Cast rod spindle shown in polished brass with a G2 polished brass gallery and an SGC12-C shade. Hand finished in either polished brass (-PB), old brass (-OB), black bronze (-BB), antique bronze (-AB), antique nickel (-AN), bright chrome (-BC) or powder coated (-PC).

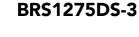
Wiring: 1x B22 (BC), 60 watt maximum globe holder(s).

Width: 100mm Depth: 100mm

BRS1275CDS

Height: 125mm + Suspension: 12.700mm x 750mm





Brass rod suspension with three way decorative scroll shown in bright chrome. Hand finished in either polished brass (-PB), old brass (-OB), black bronze (-BB), antique bronze (-AB), antique nickel (-AN), or bright chrome (-BC).

> Wiring: 1x B22 (BC), 60 watt maximum globe holder(s).

Suspension: 12.700mm x 750mm







Hand finished in either polished brass (-PB), old brass (-OB), black bronze (-BB), antique bronze (-AB), antique nickel (-AN), or bright chrome (-BC).

decorative scroll shown in polished brass.

Brass rod suspension with three way

BRS3475DS

Wiring: 1x B22 (BC), 60 watt maximum globe holder(s).

Suspension: 19.050mm x 750mm



BRS1275DS

Brass rod suspension with two way decorative scroll shown in polished brass and also in polished brass with a **G4** polished brass gallery and an SPH200-AE shade. Hand finished in either polished brass (-PB), old brass (-OB), black bronze (-BB), antique bronze (-AB), antique nickel (-AN), or bright chrome (-BC).

Wiring: 1x B22 (BC), 60 watt maximum globe holder(s)

> Depth: 100mm Suspension: 12.700mm x 750mm

BRS125D2-3

Brass rod suspension with cast decorative three way scroll, shown in polished brass and in polished brass with a G4 polished brass gallery and an \$950 shade. Hand finished in either polished brass (-PB), old brass (-OB), black bronze (-BB), antique bronze (-AB), antique nickel (-AN), or bright chrome (-BC).

Wiring: 1x B22 (BC), 60 watt maximum globe holder(s).

Width: 100mm Depth: 100mm Suspension: 12.700mm x 500mm







Brass rod suspension with cast decorative two way scroll, shown in polished brass. Hand finished in either polished brass (-PB), old brass (-OB), black bronze (-BB),

antique bronze (-AB), antique nickel (-AN), or bright chrome (-BC).

Wiring: 1x B22 (BC), 60 watt maximum globe holder(s).

Depth: 100mm Suspension: 12.700mm x 500mm

BRSO125

Brass rod suspension with offset swivel ceiling plate and woodblock. Shown in polished brass. Hand finished in either polished brass (-PB), old brass (-OB), black bronze (-BB), antique bronze (-AB), antique nickel (-AN), or bright chrome (-BC).

Wiring: 1x B22 (BC), 60 watt maximum globe holder(s).

Width: 120mm Depth: 120mm Height: 120mm + Suspension: 12.700mm x 500mm



BRS1275D6IGT

Brass rod suspension with decorative scroll and gas tap shown in polished brass with a G2F polished brass gallery and an **\$3138** shade. Hand finished in either polished brass (-PB), old brass (-OB), black bronze (-BB), antique bronze (-AB), antique nickel (-AN), or bright chrome (-BC).

ROBERT KITTO

Wiring: 1x B22 (BC), 60 watt maximum globe holder(s).

Depth: 100mm

Suspension: 12.700mm x 750mm



Brass rod suspension with imitation gas tap shown in polished brass with a **G4** polished brass gallery and an SPH200-OG shade. Hand finished in either polished brass (-PB), old brass (-OB), black bronze (-BB), antique bronze (-AB), antique nickel (-AN), or bright chrome (-BC).

Wiring: 1x B22 (BC), 60 watt maximum globe holder(s).

Depth: 100mm Suspension: 12.700mm x 750mm





BRS1275D

Brass rod suspension with decorative spindle shown in polished brass with a **G4** polished brass gallery and an SPH200-AE shade. Hand finished in either polished brass (-PB), old brass (-OB), black bronze (-BB), antique bronze (-AB), antique nickel (-AN), or bright chrome (-BC).

Wiring: 1x B22 (BC), 60 watt maximum globe

Width: 100mm Depth: 100mm

Height: 60mm + **Suspension**: 12.700mm x

750mm

Also available in lengths of 300mm (BRS123D), 500mm (BRS125D), 900mm (BRS129D)

and 1000mm (BRS121D).



Brass rod suspension with decorative spindle shown in bright chrome.

Hand finished in either polished brass (-PB), old brass (-OB), black bronze (-BB), antique bronze (-AB), antique nickel (-AN), or bright chrome (-BC).

Wiring: 1x B22 (BC), 60 watt maximum globe holder(s).

Width: 100mm Depth: 100mm Height: 60mm +

Suspension: 12.700mm x 750mm

Also available in lengths of 300mm (BRS123D), 500mm (BRS125D), 900mm (BRS129D) and 1000mm (BRS121D).



BRS121D

Brass rod suspension with decorative spindle, shown in bright chrome with a **G4** bright chrome gallery and an \$9012 shade. Hand finished in either polished brass (-PB), old brass (-OB), black bronze (-BB), antique bronze (-AB), antique nickel (-AN), or bright chrome (-BC).

Wiring: 1x B22 (BC), 60 watt maximum globe holder(s).

> Width: 100mm Depth: 100mm Suspension: 12.700mm x 1000mm



globe holder(s).

Height: 90mm +

ROBERT KITTO

BRS345D-G6DS



BRS3475D

Brass rod suspension with a decorative spindle, shown in black bronze with a **G6** black bronze gallery and an **\$1400** shade.

Hand finished in either polished brass (-PB), old brass (-OB), black bronze (-BB), antique bronze (-AB), antique nickel (-AN), or bright chrome (-BC).

Wiring: 1x B22 (BC), 60 watt maximum globe holder(s).

Width: 100mm Depth: 100mm

Height: 60mm + **Suspension**: 19.050mm x 750mm

BRS3475D-G6DS

Brass rod suspension with a decorative spindle and an integrated G6DS gallery, shown in black bronze with an \$9014

Hand finished in either polished brass (-PB), old brass (-OB), black bronze (-BB), antique bronze (-AB), antique nickel (-AN), or bright chrome (-BC).

Wiring: 1x B22 (BC), 60 watt maximum globe holder(s).

Width: 100mm Depth: 100mm Height: 200mm + Suspension: 19.050mm x 750mm

BRS345





BRS345D

Brass rod suspension with decorative spindle shown in black bronze. Hand finished in either polished brass (-PB), old brass (-OB), black bronze (-BB), antique bronze (-AB), antique nickel (-AN), or bright chrome (-BC).

Wiring: 1x B22 (BC), 60 watt maximum globe holder(s).

Width: 100mm Depth: 100mm

Height: 70mm + Suspension: 19.050mm x 500mm

Also available in lengths of 750mm (BRS3475D), and 1000mm (BRS341D).

BRS3475D145

Brass rod suspension with decorative column. Shown in polished brass with a G8 polished brass gallery and an **\$982** glass shade. Hand finished in either polished brass (-PB), old brass (-OB), black bronze (-BB), antique bronze (-AB), antique nickel (-AN), or bright chrome (-BC).

Wiring: 1x B22 (BC), 60 watt maximum globe holder(s).

Width: 210mm Depth: 210mm

Height: 170mm + Suspension: 19.050mm x 750mm

BRS3475D-DC

Brass rod suspension with a decorative spindle and a decorative cup shown in polished brass with an **\$4746** glass shade. Hand finished in either polished brass (-PB), old brass (-OB), black bronze (-BB), antique bronze (-AB), antique nickel (-AN), or bright chrome (-BC).

> Wiring: 1x B22 (BC), 60 watt maximum globe holder(s)

Width: 100mm Depth: 100mm





BRS5875D145

Brass rod suspension with a cast decorative column, shown in black bronze with a G4 black bronze gallery and an \$1122 shade. Hand finished in either polished brass (-PB), old brass (-OB), black bronze (-BB), antique bronze (-AB), antique nickel (-AN), or bright chrome (-BC).

Wiring: 1x B22 (BC), 60 watt maximum globe holder(s).

Width: 100mm Depth: 100mm

Height: 200mm + Suspension: 15.875mm x 750mm



BRS3475D102

Brass rod suspension with a cast decorative column, shown in polished brass with a **G4** polished brass gallery and an **S2705** shade.

Hand finished in either polished brass (-PB), old brass (-OB), black bronze (-BB), antique bronze (-AB), antique nickel (-AN), or bright chrome (-BC).

Wiring: 1x B22 (BC), 60 watt maximum globe holder(s).

Width: 100mm Depth: 100mm

Height: 200mm +

Suspension: 19.050mm x 750mm



BRS3475D102-G6DS

Brass rod suspension with a cast decorative column and integrated G6DS fallery, shown in antique bronze with an **\$4154** shade. Hand finished in either polished brass (-PB), old brass (-OB), black bronze (-BB), antique bronze (-AB), antique nickel (-AN), or bright chrome (-BC).

> Wiring: 1x B22 (BC), 60 watt maximum globe holder(s).

Width: 160mm Depth: 160mm Height: 200mm +

Suspension: 19.050mm x 750mm



CS3-G6DS

Chain suspension, C8 heavy steel chain and brown cotton flex, with an integrated G6DS deep gallery. Shown in black bronze with an **\$40** shade. Hand finished in either polished brass (-PB), black bronze (-BB), or bright chrome (-BC).

ROBERT KITTO

Wiring: 1x B22 (BC), 60 watt maximum globe holder(s).

Width: 160mm Depth: 160mm

Height: 200mm + Suspension: C8 chain x 1000mm -BC comes standard with black cotton flex cable.





CS3

Chain suspension, C8 heavy steel chain and brown cotton flex, shown in black bronze with a G6 black bronze gallery and an **\$2400** shade. Hand finished in either polished brass (-PB), black bronze (-BB), or bright chrome (-BC).

Wiring: 1x B22 (BC), 60 watt maximum globe holder(s).

Width: 160mm Depth: 160mm Height: 100mm + Suspension: C8 chain x 1000mm

-BC comes standard with black cotton flex cable.



Chain suspension, C9 steel oval link chain, shown in polished brass with brown cotton flex. Hand finished in either polished brass (-PB), black bronze (-BB), or bright chrome (-BC).

Wiring: 1x B22 (BC), 60 watt maximum globe holder(s).

Width: 120mm Depth: 120mm

Height: 120mm +

Suspension: C9 chain x 1000mm

-BC comes standard with black cotton flex cable.



CS2

Chain suspension, C9 steel oval link chain, shown in polished brass with brown cotton flex. Hand finished in either polished brass (-PB), black bronze (-BB), or bright chrome (-BC).

> Wiring: 1x B22 (BC), 60 watt maximum globe holder(s).

Width: 120mm Depth: 120mm Height: 120mm + Suspension: C9 chain x 1000mm

-BC comes standard with black cotton flex cable.



Chain suspension C9 oval link chain, shown in black bronze with brown cotton flex. Hand finished in either polished brass (-PB), black bronze (-BB), or bright chrome (-BC).

CS4

Wiring: 1x B22 (BC), 60 watt maximum globe holder(s).

Width: 80mm Depth: 80mm Height: 065mm + Suspension: C9 chain x 1000mm

> -BC comes standard with black cotton flex cable.

CS₃ Chain suspension, C8 heavy steel chain, shown in black bronze with brown cotton flex. Hand finished in either polished brass (-PB), black bronze (-BB), or bright chrome (-BC). Wiring: 1x B22 (BC), 60 watt maximum globe holder(s).

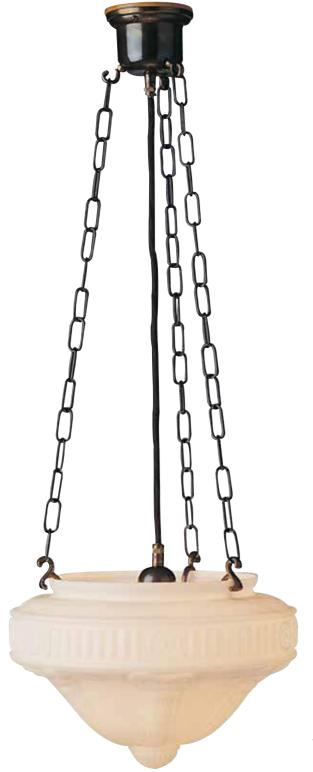
Width: 120mm Depth: 120mm Height: 120mm +

Suspension: C8 chain x 1000mm

-BC comes standard with black cotton flex cable.









Brass link three chain suspension, shown in black bronze with brown cotton flex cable. Hand finished in either polished brass (-PB), black bronze (-BB), or bright chrome (-BC).

Wiring: 1x B22 (BC), 60 watt maximum globe holder(s).

Height: 90mm + Suspension: C6 chain x 1000mm

-BC comes standard with black cotton flex cable.

BLCS3

Brass link three chain suspension, shown in black bronze with an **\$4528** glass shade and brown cotton flex cable. Hand finished in either polished brass (-PB), black bronze (-BB), or bright chrome (-BC).

Wiring: 1x B22 (BC), 60 watt maximum globe holder(s).

Height: 90mm + Suspension: C6 chain x 1000mm

-BC comes standard with black cotton flex cable.



BLCS3

Brass link three chain suspension, shown in polished brass with an **\$1222-OM** glass shade and brown cotton flex cable. Hand finished in either polished brass (-PB), black bronze (-BB), or bright chrome (-BC).

Wiring: 1x B22 (BC), 60 watt maximum globe holder(s).

Height: 90mm + **Suspension**: C6 chain x 1000mm -BC comes standard with black cotton flex cable.

ROBERT KITTO







BLCS5

Brass link three chain suspension with studs, shown in polished brass with an **\$1018** glass shade and brown cotton flex cable. Hand finished in either polished brass (-PB), black bronze (-BB), or bright chrome (-BC).

Wiring: 1x B22 (BC), 60 watt maximum globe holder(s).

Height: 90mm +

Suspension: C475 chain x 3 x 1000mm

-BC finish has black cotton flex cable.

BLCS7

Brass link three chain suspension, shown in polished brass with brown cotton flex cable. Hand finished in either polished brass (-PB), old brass (-OB), black bronze (-BB), antique bronze (-AB), antique nickel (-AN), or bright chrome (-BC).

Wiring: 1x B22 (BC), 60 watt maximum globe holder(s).

Height: 100mm +

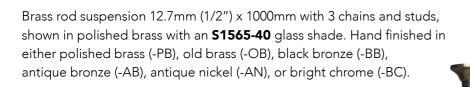
Suspension: C475 chain x 3 x 1000mm



-AN and -BC finishes has black cotton flex cable.

Height: 100mm + **Suspension**: C475 chain x 3 x 1000mm

BRS1213CS



Wiring: 1x B22 (BC), 60 watt maximum globe holder(s).

Width: 100mm Depth: 100mm

Height: 500mm + **Suspension**: 3x C475 chain x 500mm



Fitzroy brass rod suspension 1/2" patterned tube with 3 chains and patterned tube ring to hold glass. Shown in antique bronze with an **\$6946** glass shade. Hand finished in either polished brass (-PB), old brass (-OB), black bronze (-BB), antique bronze (-AB), antique nickel (-AN), or bright chrome (-BC).

Wiring: 1x B22 (BC), 60 watt maximum globe holder(s).

Width: 350mm Depth: 350mm

BRS-FITZROY

Height: 500mm + Suspension: 12.700mm x 500mm patterned.





Brass rod suspension 1/2" x 1 metre with 3 links of chain and hooks shown in antique nickel with an **S018-OM** shade, and above in polished brass. Hand finished in either polished brass (-PB), old brass (-OB), black bronze (-BB), antique bronze (-AB), antique nickel (-AN), or bright chrome (-BC).

Wiring: 1x B22 (BC), 60 watt maximum globe holder(s).

Width: 100mm Depth: 100mm

Height: 500mm + Suspension: 12.700mm x 500mm.





BRS-GOUGER

Gouger Brass suspension with 1/2" rod and 3 stays and hooks attached to a ring to hold a glass shade, shown in polished brass with an **\$4495** glass. Hand finished in either polished brass (-PB), old brass (-OB), black bronze (-BB), antique bronze (-AB), antique nickel (-AN), or bright chrome (-BC).

Wiring: 2x B22 (BC), 60 watt maximum globe holder(s).

Width: 120mm Depth: 120mm

Suspension: 12.700mm x 500mm and 3 stays.



BS12

Brass suspension with 1/2" rod and 3 stays and hooks shown in polished brass Hand finished in either polished brass (-PB), old brass (-OB), black bronze (-BB), antique bronze (-AB), antique nickel (-AN), or bright chrome (-BC).

Wiring: 1x B22 (BC), 60 watt maximum globe holder(s).

Width: 120mm Depth: 120mm

Height: 100mm + Suspension: 12.700mm x 500mm and 3 stays.



Brass suspension with 1/2" rod and 3 links of C475 chain and hooks shown in polished brass with an **\$4972-OM** shade, and above in polished brass. Hand finished in either polished brass (-PB), old brass (-OB), black bronze (-BB), antique bronze (-AB), antique nickel (-AN), or bright chrome (-BC).

Wiring: 1x B22 (BC), 60 watt maximum globe holder(s).

Width: 120mm Depth: 120mm Suspension: 12.700mm x 500mm and 3x C475 chains.

Also available with studs instead of hooks (BS10S).



BS12S Brass suspension with 1/2" rod and 3 stays and studs. shown in polished brass with an \$1565-40 shade. Hand finished in either polished brass (-PB), old brass (-OB), black bronze (-BB), antique bronze (-AB), antique nickel (-AN), or bright chrome (-BC). Wiring: 1x B22 (BC), 60 watt maximum globe holder(s). Width: 120mm Depth: 120mm Height: 100mm + Suspension: 12.700mm x 500mm and 3 stays.



Penner O

Clarence Brass rod set 12.7mm (1/2") by 500mm with 3 side chain suspensions and ring and finial fitting to suit an S92111 glass shade. Shown in polished brass with an **S92111** glass bowl (separate item). Hand finished in either polished brass (-PB), old brass (-OB), black bronze (-BB), antique bronze (-AB), antique nickel (-AN), bright chrome (-BC), or powder coated (-PC).

Wiring: 1x B22 (BC), 60 watt maximum globe holder(s).

Weight: 1.1Kg Width: 450mm Depth: 450mm Height: 600mm + Suspension: 12.700mm x 500mm.



Pitt Brass rod set 12.7mm (1/2") by 500mm with 3 side stay suspensions and ring and finial fitting to suit an S92111 glass shade. Shown in polished brass with an **S92111** glass bowl (separate item) Hand finished in either polished brass (-PB), old brass (-OB), black bronze (-BB), antique bronze (-AB), antique nickel (-AN),

Wiring: 1x B22 (BC), 60 watt maximum globe holder(s)

Width: 450mm Depth: 450mm Weight: 1.1Kg Height: 600mm + Suspension: 12.700mm x 500mm.

bright chrome (-BC), or powder coated (-PC).



BRS12-3LH

Brass rod suspension 12.700mm (1/2") by 500mm with 3 offset swivel globe holders. Shown in polished brass brass. Hand finished in either polished brass (-PB), old brass (-OB), black bronze (-BB), antique bronze (-AB), antique nickel (-AN), bright chrome (-BC), or powder coated (-PC).

Wiring: 3x B22 (BC), 60 watt maximum globe holder(s).

Weight: 1.1Kg Width: 120mm Depth:

120mm

Height: 500mm +

Suspension: 15.875mm x 500mm.



York brass rod set 12.7mm (1/2") by 500mm with 3 side stay suspensions and a 3 globe holder plate to suit an S92111 glass. Shown in polished brass brass with an **S92111** glass bowl (separate item) Hand finished in either polished brass (-PB), old brass (-OB), black bronze (-BB), antique bronze (-AB), antique nickel (-AN), bright chrome (-BC), or powder coated (-PC).

Wiring: 3x B22 (BC), 60 watt maximum globe holder(s).

Weight: 1.1Kg Width: 120mm Depth: 120mm Height: 500mm + Suspension: 15.875mm x 500mm.

BRS3LHF

Brass rod suspension with three globe holders fixed and bottom plate and finial. Shown in polished brass brass with an **\$92474** glass bowl (separate item). Hand finished in either polished brass (-PB), old brass (-OB), black bronze (-BB), antique bronze (-AB), antique nickel (-AN), bright chrome (-BC), or powder coated (-PC).

Wiring: 3x B22 (BC), 60 watt maximum globe holder(s).

Width: 100mm Depth: 100mm

Height: 200mm + Suspension: 12.700mm x 500mm.



BRS5813SS

Brass rod set 15.875mm (5/8") by one metre with 3 side stays suspension fitting shown in polished brass brass and below in polished brass with a **\$1564-50** glass bowl (separate item; left) as well as in antique bronze with a \$4531 glass bowl (separate item; right). Includes three side stays. Hand finished in either polished brass (-PB), old brass (-OB), black bronze (-BB), antique bronze (-AB), antique nickel (-AN), bright chrome (-BC), or powder coated (-PC).

ROBERT KITTO

Wiring: 3x B22 (BC), 60 watt maximum globe holder(s).

Weight: 1.1Kg Width: 120mm Depth: 120mm **Height**: 500mm + **Suspension**: 15.875mm x 500mm.







BRS5813LC

Brass rod set 15.875mm (5/8") by one metre with 3 lengths of chain suspension fitting shown in polished brass and in old brass with a \$920 glass bowl (separate item). Includes three lengths 19mm thick welded brass chain. Hand finished in either polished brass (-PB), old brass (-OB), black bronze (-BB), antique bronze (-AB), antique nickel (-AN), bright chrome (-BC), or powder coated (-PC).

Wiring: 3x B22 (BC), 60 watt maximum globe holder(s).

Weight: 1.1Kg Width: 120mm Depth: 120mm Height: 500mm + Suspension: 15.875mm x 500mm.





Shown with **\$6835-W** white shade.

Height: 200mm + Suspension: 1000mm Clear PVC



Modern stainles steel ceiling suspension. Shown with **\$6752T** glass shade

Wiring: 1x B22 (BC), 60 watt maximum globe holder(s).

Width: 355mm Depth: 355mm Weight: 1.2Kg Height: 200mm +



FM7014-1

ROBERT KITTO Panner O

Turret, Jeremy Pyles replica stylish glass ceiling suspension, North American hand blown tear drop glass design inspired by iconic towers that decorate Moorish architecture. Shown with a VIN-T9-60-ES (Globe, separate item).

Wiring: 1x E27 (ES), 60 watt maximum globe holder(s).

Weight: 1.4Kg Width: 175mm Depth: 175mm

Height: 300mm + Suspension: 1800mm Black Cotton flex.



FM7035-1

Aurora, Jeremy Pyles replica stylish glass ceiling suspension, North American design featuring a hand blown lipped curviture glass body. Shown with a VIN-T45-60-ES (Globe, separate item).

Wiring: 1x E27 (ES), 60 watt maximum globe holder(s).

Weight: 1.1Kg Width: 315mm Depth: 315mm Height: 190mm + Suspension: 1800mm Black Cotton flex.



FM26 - The same colour cord suspension with a white E27 globe holder with shade ring and white canopy.

Wiring: 1x E27 (ES), 60 watt maximum globe holder(s).

Weight: 0.4Kg Width: 100mm Depth: 100mm Height: 160mm + Suspension: 2500mm Cotton.





Contemporary wire ceiling suspension with a holophane styled glass dome shade.

Wiring: 1x E27 (ES), 60 watt maximum globe holder(s)

Weight: 1.3Kg Width: 350mm Depth: 350mm

PVC.

Height: 210mm + **Suspension**: 1000mm SS wire + Clear

Weight: 1.5Kg **Height**: 145mm +

Suspension: 1000mm SS wire + Clear

ROV-2019S + \$4746

suspension, with an **\$4746** fluted

column acid frost glass shade.

Wiring: 1x E27 (ES), 60 watt

Width: 300mm Depth: 300mm

maximum globe holder(s).

Contemporary wire ceiling

PVC





ROV-2019S + S92474

Contemporary wire ceiling suspension, with an **\$92474** fluted column acid frost glass shade.

Wiring: 1x E27 (ES), 60 watt maximum globe holder(s).

Weight: 1.5Kg

Width: 400mm Depth: 400mm

Height: 170mm +

Suspension: 1000mm SS wire + Clear PVC



MK-SUSPENSION + SMC14-SN

Industrial satin nickel conical shade ceiling suspension.

Wiring: 1x B22 (BC), 60 watt maximum globe holder(s).

Weight: 1.2Kg

Width: 355mm Depth: 355mm

Height: 200mm + Suspension: 1000mm Clear PVC



MK-SUSPENSION + SML14-SN

Industrial satin nickel dome shade ceiling suspension.

Wiring: 1x B22 (BC), 60 watt maximum globe holder(s).

Weight: 1.3Kg Width: 355mm Depth: 355mm

195

Height: 210mm + Suspension: 1000mm Clear PVC



ROBERT KITTO

PD2102

Contemporary conical glass dome ceiling suspension, shown with VIN-ST64-60-ES (globe, separate item). Available in black with clear glass only. Wiring: 1x E27 (ES), 60 watt maximum globe holder(s).

Weight: 1.9Kg

Suspension: 1000mm black PVC



PD1279

Contemporary holophane style glass dome ceiling suspension, shown in bright chrome also available in satin nickel.

Wiring: 1x E27 (ES), 60 watt maximum globe holder(s).

Weight: 3.2Kg Width: 365mm Depth: 365mm Height: 255mm + Suspension: 1000mm oval chain



PD2199-SN

PD2199-BZ

Industrial ribbed dome ceiling suspension, with frosted glass diffuser. Available in satin nickel and black bronze. Includes three joining rods for adjustable total height plus a swivel for angled ceilings.

Wiring: 1x E27 (ES), 60 watt maximum globe holder(s).

Weight: 2.2Kg Width: 350mm Depth: 350mm **Height**: 320mm + **Suspension**: 1150 max

PD6119





Contemporary wide matt black Tom Dixon replica ceiling suspension, with copper inside, English design inspired by indian cookware.

Wiring: 1x E27 (ES), 60 watt maximum globe holder(s).

Weight: 0.9Kg Width: 365mm Depth: 365mm Height: 180mm + Suspension: 1000mm Black PVC.





PD3946C

Contemporary skinny matt black Tom Dixon replica ceiling suspension, with copper inside, English design inspired by indian cookware.

Wiring: 1x E27 (ES), 60 watt maximum globe holder(s).

Weight: 0.6Kg Width: 185mm Depth: 185mm Height: 380mm + Suspension: 1000mm Black PVC.



PD3946B

Contemporary fat matt black Tom Dixon replica ceiling suspension, with copper inside, English design inspired by indian cookware.

Wiring: 1x E27 (ES), 60 watt maximum globe holder(s).

Weight: 0.8Kg Width: 240mm Depth: 240mm Height: 300mm + Suspension: 1000mm Black PVC.



PD2140

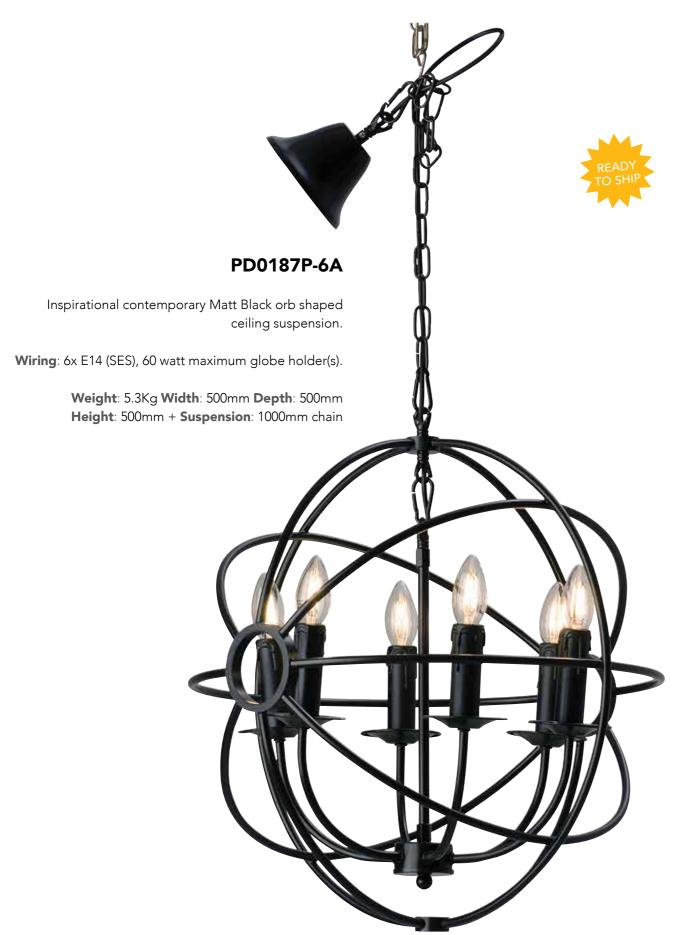
Contemporary black bronze soldered pipe star ceiling suspension, shown with VIN-T9-60-E27 (globe, separate item).

Wiring: 1x E27 (ES), 60 watt maximum globe holder(s).

Weight: 3.1Kg Width: 400mm Depth: 400mm Height: 425mm + Suspension: 1000mm oval chain









PD038P

Large industrial contemporary Matt Black dome suspension with golden interior.

Wiring: 1x E27 (ES), 60 watt maximum globe holder(s).

Weight: 4.3Kg Width: 540mm Depth: 540mm

Height: 230mm + Suspension: 1000mm suspension wire.

Ceiling - Float Lights

The right kind of lighting is often the best way to really spruce up a section of your interior. For areas needing a subtle, dim ambience to highlight your décor, a float light may be a perfect fit. Float lights deliver a soft, delicate illumination which provides an even, subdued light; a great way to provide a gentle yet noticeable elevation in ambience.

At Robert Kitto, our premium collection of float lights are constructed with extreme care and designed to perfection. These lights can highlight the best from your interiors, with our range encapsulating a variety of requirements.

Similar to our pendant lighting, float lamps are now progressively entering the modern market. Our new Côte d'Azur style glass lamps displays this contemporary style, finished in bright chrome, the metal ware is made to precisely fit the stylish ribbed glass completing an amazing modern float lamp.


In addition to contemporary styles, we still have our range of traditional brass float lamps, hand assembled here in Australia. The brass metal ware can be customised with our range of beautiful finishes including; old brass, antique bronze and antique nickel.

Robert Kitto Lighting is proud to offer a wide selection of glass patterns and sizes, with five glass sizes between 180 millimetres and 400 millimetres wide in plain glass or with decorative diamond or grape patterns also available.

With our hand assembled float lamps made here in Australia, a high range of customisation is available in a timely manner, allowing your Robert Kitto float light to grace your ceilings in a short period of time.

The PD series of lamps offers yet another lighting experience. Our PD models are great for a stylish and rustic ambience, with their optical effects from their glass exteriors perfect for heightening and enhancing features and elements of your space. In addition, the suspensions and chains used, are made from high quality material, which means these lights are not only attractive and practical, but also durable allowing years of use without the need for repairs or replacement.

At Robert Kitto Lighting, we can provide the right lighting solutions for all your lighting requirements.





FL-PD1057

Tall decorative framed rustic bronze ceiling float lamp, with plain clear glass.

Wiring: 3x B15 (SBC), 60 watt maximum globe holder(s).

Weight: 6.5Kg Width: 290mm Depth: 290mm Height: 875mm + Suspension: 1000mm oval chain



FL-PD1068S

Large French provincial styled rustic bronze ceiling float lamp. With seeded clear glass. Available with plain clear glass (FL PD1068P).

Wiring: 4x B15 (SBC), 60 watt maximum globe holder(s).

Weight: 6.5Kg Width: 475mm Depth: 475mm Height: 760mm + Suspension: 1000mm oval chain

FL-PD1065-3C

Traditional rustic bronze ceiling float lamp, with diamond cut glass.

Wiring: 3x B15 (SBC), 60 watt maximum globe holder(s).

Weight: 4.9Kg Width: 255mm Depth: 255mm Height: 390mm + Suspension: 1000mm oval chain.

Larger size also available (**PD1065-3CL**). **Weight**: 6.3Kg **Width**: 330mm

Depth: 330mm

Height: 440mm + **Suspension**: 1000mm oval chain.







FL-PD137

Côte d'Azur style medium bright chrome ceiling float lamp. With chrome finial, band and chain cap and wide ribbed clear glass.

Wiring: 4x E14 (SES), 60 watt maximum globe holder(s).

Weight: 6.0Kg Width: 300mm Depth: 300mm Height: 600mm + Suspension: 1000mm oval chain



FL-PD137XL

Côte d'Azur style X-Large bright chrome ceiling float lamp. With chrome finial, band and chain cap and wide ribbed clear glass.

Wiring: 4x E14 (SES), 60 watt maximum globe holder(s).

Weight: 10.0Kg Width: 400mm Depth: 400mm Height: 900mm + Suspension: 1000mm oval chain

FL1-G

One light hundi ceiling float lamp shown in polished brass with grape glass. Hand finished in either polished brass (-PB), old brass (-OB), black bronze (-BB), antique bronze (-AB), antique nickel (-AN), bright chrome (-BC), or powder coated (-PC).

ROBERT KITTO

Available with plain glass (FL1-P) and fern glass (FL1-F).

Wiring: 1x B22 (BC), 60 watt maximum globe holder(s).

Weight: 4.9Kg Width: 200mm Depth: 200mm Height: 390mm + Suspension: 12.700 x 750mm





FL3S-D

Small hundi ceiling float lamp shown in antique bronze with diamond cut glass. Hand finished in either polished brass (-PB), old brass (-OB), black bronze (-BB), antique bronze (-AB), antique nickel (-AN), bright chrome (-BC), or powder coated (-PC). Available with plain glass (FL3S-P) or grape glass (FL3S-G).

Wiring: 3x B15 (SBC), 60 watt maximum globe holder(s).

Weight: 6.5Kg Width: 255mm Depth: 255mm Height: 470mm + Suspension: 12.700 x 750mm

FL3M-G

Medium hundi ceiling float lamp shown in polished brass with grape glass. Hand finished in either polished brass (-PB), old brass (-OB), black bronze (-BB), antique bronze (-AB), antique nickel (-AN), bright chrome (-BC), or powder coated (-PC). Available with plain glass (FL3M-P) or diamond cut glass (FL3M-D).

Wiring: 3x B15 (SBC), 60 watt maximum globe holder(s).

Weight: 7.6Kg Width: 305mm Depth: 305mm Height: 570mm + Suspension: 12.700 x 750mm





FL3L-P

Large hundi ceiling float lamp shown in antique nickel with plain glass.

Hand finished in either polished brass (-PB), black bronze (-BB),
antique nickel (-AN), or bright chrome (-BC).

Available with grape glass (FL3L-G).

Wiring: 3x B15 (SBC), 60 watt maximum globe holder(s).

Weight: 9.7Kg Width: 400mm Depth: 400mm Height: 875mm + Suspension: 15.875 x 750mm



At Robert Kitto, we are aware of the popularity that lanterns have gathered over time, and our range of specially made lanterns, with innovative designs are sure to satisfy.

Ranging from more traditional Georgian period brass lanterns to modern chrome, black or bronze tapered lanterns, our range created with durable materials, provides a unique mix of old school classic style and modern chic. This allows for unique finishings whilst providing optimal illumination and visibility for a room or space.

Featured from our old classic designs are the inimitable square and hexagonal Charles and Elizabeth Lanterns with your choice of etched, cut or beveled glass exterior. All held within our unique durable double edged cut frame, these designs are proven, and built to last.

For a unique rounded lantern look, our Bevington or St George range could be perfect for your space.

All of our Traditional lanterns come in a variety of finishes including brass, bronze and nickel to suit any type of area. Many of our classic models also come with

three or five-light fitting capabilities for additional visibility to brighten larger rooms.

For something more innovative and modern, our Frustum style collection of lanterns come with trapezoidal glass, with a noticeable taper from bottom to top displaying a more modern approach to this traditional style of fixture.

Robert Kitto Lighting strives to provide you with an extensive quality and customisable range of lanterns.

Modified Charles Large Hexagonal Lantern, photographed in Adelaide's Chinatown, Property of Adelaide City Council,



ROBERT KITTO PRINTERS



Wiring: 4x E14 (SES), 60 watt maximum globe holder(s).

Weight: 7.3Kg Width: 380mm Depth: 380mm Height: 800mm + Suspension: 1000mm chain

HL-PD0112P-4

Traditional Georgian style ceiling lantern in black with glass door to change the four globes.

Wiring: 4x E14 (SES), 60 watt maximum globe holder(s).

Weight: 7.3Kg Width: 380mm Depth: 380mm Height: 800mm + Suspension: 1000mm chain











HL-PD0113P-3

French provincial style black round ceiling lantern.

Wiring: 3x E14 (SES), 60 watt maximum globe holder(s).

Weight: 4.3Kg Width: 350mm Depth: 350mm

Height: 620mm + Suspension: 1000mm chain





HL-PD0115P-4M

Brilliant spherical shaped ceiling lantern in antique brass with glass door to change the four globes.

Wiring: 4x E14 (SES), 60 watt maximum globe holder(s).

Weight: 7.3Kg Width: 430mm Depth: 430mm

Height: 630mm + **Suspension**: 1000mm chain



HL-PD0118P-4

Brilliant egg shaped ceiling lantern in antique brass with glass door for globe access.

Wiring: 4x E14 (SES), 60 watt maximum globe holder(s).

> Weight: 7.3Kg Width: 360mm Depth: 360mm

Height: 800mm + **Suspension**: 1000mm chain





HL-PD6037-3-BC

Stylish spherical ceiling lantern in bright chrome with three arms and opal glass cylinders inside.

Wiring: 3x E27 (ES), 60 watt maximum globe holder(s).

Weight: 7.3Kg

Width: 495mm Depth: 495mm

Height: 540mm +

Suspension: 1000mm oval chain

Also available in a four light larger sized frame (HL-PD6037-4-BC).

Wiring: 4x E27 (ES), 60 watt maximum globe holder(s).

Width: 795mm Depth: 795mm

Height: 800mm + Suspension: 1000mm oval

chain







HL-115

Tapered bright nickel ceiling lantern with four pieces of clear glass and a traditional styled hinged door for globe access.

Wiring: 3x E14 (SES), 60 watt maximum globe holder(s).

Width: 290mm Depth: 290mm

Height: 640mm + Suspension: 1000mm C9 chain

HL-118

Square ceiling lantern with four pieces of plain clear glass and a traditional styled hinged door for globe access.

Shown in antique silver (-AS), also available in polished brass (-PB) and antique brass (-AB).

Wiring: 3x E14 (SES), 60 watt maximum globe holder(s).

Width: 290mm Depth: 290mm Height: 640mm + Suspension: 1000mm C9 chain





Square ceiling lantern with four pieces of plain clear glass and a traditional styled hinged door for globe access. Shown in antique silver (-AS), also available in polished brass (-PB) and antique brass (-AB).

Wiring: 1x B22 (BC), 60 watt maximum globe holder(s).

Width: 260mm Depth: 260mm

Height: 450mm + Suspension: 1000mm C9 chain



HL-120

Aintree round antique silver ceiling lantern with four pieces of curved clear glass and a traditional styled hinged door for globe access.

Wiring: 4x E14 (SES), 60 watt maximum globe holder(s).

Width: 290mm Depth: 290mm Height: 630mm + Suspension: 1000mm C9 chain





HL-123

Narrow pointed six sided bronze ceiling lantern with twelve pieces of curved clear glass with door for globe access.

Wiring: 1x B22 (BC), 60 watt maximum globe holder(s).

Weight: 6.0Kg Width: 300mm Depth: 300mm Height: 700mm + Suspension: 1000mm C9 chain

HL-125

Arlington spherical bronze ceiling lantern with ten pieces of curved clear glass with door for globe access.

Wiring: 4x E14 (SES), 60 watt maximum globe holder(s).

Width: 410mm Depth: 410mm Height: 700mm + Suspension: 1000mm C8 chain



HL-1136-4M

Decorative square bronze ceiling lantern with clear

Wiring: 4x B15 (SBC), 60 watt maximum globe

Weight: 4.8Kg Width: 300mm Depth: 300mm Height: 700mm + Suspension: 1000mm oval chain

Available in a smaller size (HL-1136-4S). Weight: 3.9Kg Width: 230mm Depth: 230mm Height: 590mm + Suspension: 1000mm oval chain

Available in a larger size (HL-1136-4L). Weight: 6.3Kg Width: 325mm Depth: 325mm **Height**: 860mm + **Suspension**: 1000mm oval chain





HL-191-BC

Grosvenor ceiling lantern shown in blackened copper with clear glass with door for globe access. Also available in bright nickel (HL-191-BN).

Wiring: 3x E14 (SES), 60 watt maximum globe holder(s).

Weight: 4.8Kg Width: 300mm Depth: 300mm Height: 830mm + Suspension: 750mm C8 chain





HL-873-BZ

Decorative round black bronze ceiling lantern with clear glass.

Wiring: 4x B15 (SBC), 60 watt maximum globe holder(s).

Weight: 4.8Kg Width: 280mm Depth: 280mm Height: 560mm + Suspension: 1000mm oval chain





Small round bronze ceiling lantern with plain clear glass.

Wiring: 3x B15 (SBC), 60 watt maximum globe holder(s).

Weight: 3.5Kg Width: 200mm Depth: 200mm Height: 380mm + Suspension: 750mm oval chain

Also available with diamond cut glass (HL-PD1074-3A-BZ).



HL-PD3302P-BC

Modern round bright chrome ceiling lantern with plain clear glass. Also available with diamond cut glass (HL-PD3302D-BC).

Wiring: 3x E14 (SES), 60 watt maximum globe holder(s).

Weight: 3.5Kg Width: 200mm Depth: 200mm Height: 380mm + Suspension: 1000mm oval chain






HL-PD3305P-BC

Modern round bright chrome ceiling lantern with plain clear glass.

Wiring: 4x B15 (SBC), 60 watt maximum globe holder(s).

Weight: 6.4Kg Width: 320mm Depth: 320mm Height: 600mm + Suspension: 1000mm oval chain





HL-PD3304P-BC

Modern round ceiling lantern shown in bright chrome with plain clear glass and 4x VIN-LED-C35T-E14 (globes, separate items). Also available with fluted glass (HL-PD3304F), or diamond cut glass (HL-PD3304D). Hand finished in bright chrome (-BC), or bronze (-BZ).

Wiring: 4x E14 (SES), 60 watt maximum globe holder(s).

Weight: 4.2Kg Width: 280mm Depth: 280mm Height: 430mm + Suspension: 1000mm oval chain



HL-PD3304P-BZ

Modern round ceiling lantern shown in bronze with plain clear glass and 4x VIN-LED-C35T-E14 (globes, separate items). Also available with fluted glass (HL-PD3304F), or diamond cut glass (HL-PD3304D). Hand finished in bright chrome (-BC), or bronze (-BZ).

Wiring: 4x E14 (SES), 60 watt maximum globe holder(s).

Weight: 4.2Kg Width: 280mm Depth: 280mm Height: 430mm + Suspension: 1000mm oval chain







Modern round ceiling lantern shown in bright chrome with fluted glass. Also available with plain clear glass glass (HL-PD3304P) or diamond cut glass (HL-PD3304D). Hand finished in bright chrome (-BC), or bronze (-BZ).

Wiring: 4x E14 (SES), 60 watt maximum globe

Weight: 4.2Kg Width: 280mm Depth: 280mm Height: 430mm + Suspension: 1000mm oval chain



HL-PD3306P-BC

Modern round bright chrome ceiling lantern with plain clear glass. Also available in fluted glass (HL-PD3306F-BC).

Wiring: 4x E14 (SES), 60 watt maximum globe holder(s).

Weight: 8.5Kg Width: 440mm Depth: 440mm Height: 690mm + Suspension: 1000mm oval chain



HL-PD9003-SN

Modern square satin nickel ceiling lantern with bevelled glass.

Wiring: 3x E14 (SES), 60 watt maximum globe

Weight: 3.3Kg Width: 270mm Depth: 270mm Height: 475mm + Suspension: 1000mm oval chain





HL-PD9003-BZ

Modern square black bronze ceiling lantern with bevelled glass.

Wiring: 3x E14 (SES), 60 watt maximum globe holder(s).

Weight: 3.3Kg Width: 270mm Depth: 270mm Height: 475mm + Suspension: 1000mm oval chain



HL-PD9015-3-BC

Stylish bright chrome ceiling lantern with eight pieces of bevelled trapezoidal clear glass. Shown with 3x VIN-LED-C35-E14 (globes,

Wiring: 3x E14 (SES), 60 watt maximum globe holder(s).

Weight: 3.9Kg Width: 290mm Depth: 290mm **Height**: 530mm + **Suspension**: 1000mm oval chain





Stylish black bronze ceiling lantern with eight pieces of bevelled trapezoidal clear glass.

Shown with 3x VIN-LED-C35-E14 (globes, separate item).

Wiring: 3x E14 (SES), 60 watt maximum globe holder(s).

Weight: 3.9Kg Width: 290mm Depth: 290mm Height: 530mm + Suspension: 1000mm oval chain







HL-PD9015-4-BZ

Stylish black bronze ceiling lantern with eight pieces of bevelled trapezoidal clear glass. Shown with 4x **VIN-LED-C35-E14** (globes, separate item).

Wiring: 4x E14 (SES), 60 watt maximum globe holder(s).

Weight: 6.5Kg Width: 430mm Depth: 430mm Height: 595mm + Suspension: 1000mm oval chain





Stylish bright chrome ceiling lantern with eight pieces of bevelled trapezoidal clear glass.

Shown with 4x VIN-LED-C35T-E14 (globes, separate item).

Wiring: 4x E14 (SES), 60 watt maximum globe holder(s).

Weight: 6.5Kg Width: 430mm Depth: 430mm Height: 595mm + Suspension: 1000mm oval chain









Contemporary square frustum satin nickel ceiling lantern with bevelled glass. Shown with 1x VIN-T45-40-ES (globe, separate item).

Wiring: 1x E27 (ES), 60 watt maximum globe holder(s).

Weight: 3.9Kg Width: 275mm Depth: 275mm **Height**: 280mm + **Suspension**: 1000mm oval chain





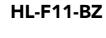
HL-F11-SN

Contemporary square frustum satin nickel ceiling lantern

Shown with 1x VIN-ST64-60-ES (globe, separate item).

Wiring: 1x E27 (ES), 60 watt maximum globe holder(s).

Weight: 5.7Kg Width: 400mm Depth: 400mm **Height**: 400mm + **Suspension**: 1000mm oval chain



Contemporary square frustum black bronze ceiling lantern with clear glass. Shown with 1x VIN-ST64-60-ES (globe, separate item).

Wiring: 1x E27 (ES), 60 watt maximum globe holder(s).

Weight: 5.7Kg Width: 400mm Depth: 400mm **Height**: 400mm + **Suspension**: 1000mm oval chain







Contemporary square frustum black bronze ceiling lantern with bevelled glass.

Shown with 1x VIN-T45-40-ES (globe, separate item).

Wiring: 1x E27 (ES), 60 watt maximum globe holder(s).

Weight: 3.9Kg Width: 275mm Depth: 275mm **Height**: 280mm + **Suspension**: 1000mm oval chain







Contemporary round frustum satin nickel ceiling lantern with clear glass.

Shown with 1x VIN-ST64-60-ES (globe, separate item)

Wiring: 1x E27 (ES), 60 watt maximum globe holder(s).

Weight: 3.9Kg Width: 280mm Depth: 280mm **Height**: 280mm + **Suspension**: 1000mm oval chain



ROBERT KITTO



HL-F40-SN

Contemporary round frustum satin nickel ceiling lantern with clear glass. Shown with 3x VIN-ST64-60-ES (globes, separate item).

Wiring: 3x E27 (ES), 60 watt maximum globe holder(s).

Weight: 5.7Kg Width: 400mm Depth: 400mm Height: 400mm + Suspension: 1000mm oval chain



HL-F28-BZ

Contemporary round frustum black bronze ceiling lantern with clear glass. Shown with 1x VIN-ST64-60-ES (globe, separate item).

Wiring: 1x E27 (ES), 60 watt maximum globe holder(s).

Weight: 3.9Kg Width: 280mm Depth: 280mm Height: 280mm + Suspension: 1000mm oval chain





HL-F40-BZ

Contemporary round frustum black bronze ceiling lantern with clear glass.

Shown with 3x VIN-ST64-60-ES (globes, separate item).

Wiring: 3x E27 (ES), 60 watt maximum globe holder(s).

Weight: 5.7Kg Width: 400mm Depth: 400mm Height: 400mm + Suspension: 1000mm oval chain



Contemporary round frustum antique brass ceiling lantern with clear glass. Shown with 3x VIN-ST64-60-ES (globes, separate item).

ROBERT KITTO PRINTER OF

Wiring: 3x E27 (ES), 60 watt maximum globe holder(s).

Weight: 5.7Kg Width: 400mm Depth: 400mm Height: 400mm + Suspension: 1000mm oval chain




HL-F28-AB

Contemporary round frustum antique brass ceiling lantern with clear glass. Shown with 1x VIN-ST64-60-ES (globe, separate item).

Wiring: 1x E27 (ES), 60 watt maximum globe holder(s).

Weight: 3.9Kg Width: 280mm Depth: 280mm Height: 280mm + Suspension: 1000mm oval chain





HL-PD1150



HLXS-GB

Charles small hexagonal ceiling lantern shown in polished brass with bevelled glass and cream candle covers. Hand finished in either polished brass (-PB), old brass (-OB), black bronze (-BB), antique bronze (-AB), antique nickel (-AN), bright chrome (-BC) or powder coated (-PC).

ROBERT KITTO

Wiring: 3x E14 (SES), 60 watt maximum globe holder(s)

Weight: 9.0Kg Width: 315mm Depth: 315mm Height: 540mm + Suspension: 12.700 x 750mm

-AN, -BC and -PC finishes come with cream candle covers.





HLXM-GB

Charles medium hexagonal ceiling lantern shown in antique nickel with bevelled glass and white candle covers. Hand finished in either polished brass (-PB), old brass (-OB), black bronze (-BB), antique bronze (-AB), antique nickel (-AN), bright chrome (-BC) or powder coated (-PC)

Wiring: 3x E14 (SES), 60 watt maximum globe holder(s).

Weight: 14.5Kg Width: 420mm Depth: 420mm Height: 620mm + Suspension: 15.875 x 750mm

-PB, -OB, -BB and -AB finishes come with cream candle covers.



Charles large hexagonal ceiling lantern shown in antique bronze with bevelled glass and cream candle covers.

Hand finished in either polished brass (-PB), old brass (-OB), black bronze (-BB), antique bronze (-AB), antique nickel (-AN), bright chrome (-BC) or powder coated (-PC).

Wiring: 3x E14 (SES), 60 watt maximum globe holder(s).

Weight: 19.5Kg Width: 480mm Depth: 480mm Height: 760mm + Suspension: 19.050 x 750mm -AN, -BC and -PC finishes come with white candle covers.



HL-GE

Charles square ceiling lantern shown in polished brass with etched glass. Hand finished in either polished brass (-PB), old brass (-OB), black bronze (-BB), antique bronze (-AB), antique nickel (-AN), bright chrome (-BC), or powder coated (-PC).

ROBERT KITTO

Wiring: 1x B22 (BC), 60 watt maximum globe holder(s).

Weight: 6.1Kg Width: 210mm Depth: 210mm **Height**: 405mm + **Suspension**: 12.700 x 750mm

Also available with cut glass (HL-GC) or with beveled glass (HL-GB).

-AN, -BC and -PC finishes come with white candle covers



Charles three light square ceiling lantern shown in polished brass with bevelled glass. Hand finished in either polished brass (-PB), old brass (-OB), black bronze (-BB), antique bronze (-AB), antique nickel (-AN), bright chrome (-BC), or powder coated (-PC).

Wiring: 3x E14 (SES), 60 watt maximum globe holder(s).

Weight: 6.7Kg Width: 210mm Depth: 210mm Height: 405mm +

Suspension: 12.700 x 750mm

Also available with cut glass (HL3-GC) or with etched glass (HL3-GE).

-AN, -BC and -PC finishes come with white candle covers





HLB-GB

Charles tall square ceiling lantern shown in polished brass with bevelled glass. Hand finished in either polished brass (-PB), old brass (-OB),

> black bronze (-BB), antique bronze (-AB), antique nickel (-AN), bright chrome (-BC), or powder coated (-PC).

Wiring: 3x E14 (SES), 60 watt maximum globe holder(s).

-AN, -BC and -PC finishes come with white candle covers.



Charles square ceiling lantern shown in polished brass with bevelled glass. Hand finished in either polished brass (-PB), old brass (-OB), black bronze (-BB), antique bronze (-AB), antique nickel (-AN) bright chrome (-BC), or powder coated (-PC).

Wiring: 3x E14 (SES), 60 watt maximum globe holder(s).

Weight: 9.4Kg Width: 300mm Depth: 300mm Height: 630mm +

Suspension: 19.050 x 750mm

-AN, -BC and -PC finishes come with white candle covers.



Small Washington pentagonal ceiling lantern with tapered clear glass shown in polished brass. Hand finished in either polished brass (-PB), black bronze (-BB), or bright chrome (-BC).

Wiring: 1x B22 (BC), 60 watt maximum globe holder(s).

Weight: 4.8Kg Width: 220mm Depth: 220mm Height: 330mm + Suspension: 1000mm C8



HLLC-GB

Alfred square ceiling lantern shown in antique bronze with bevelled glass. Hand finished in either polished brass (-PB), black bronze (-BB), antique bronze (-AB), antique nickel (-AN), or bright chrome (-BC).

Wiring: 3x E14 (SES), 60 watt maximum globe holder(s).

Weight: 8.8Kg Width: 300mm Depth: 300mm Height: 630mm + Suspension: 1000mm C8 chain

Also available in a larger model (HLLLC-GB).

Weight: 11.9Kg Width: 400mm Depth: 400mm Height: 750mm

-AN and -BC finishes come with white candle covers.









HL-F300-MB

Powder coated (matt black) aluminium square ceiling lantern, complete with bevelled glass.

Wiring: 1x B22 (BC), 60 watt maximum globe holder(s).

Weight: 6.3Kg Width: 300mm Depth: 300mm **Height**: 380mm + **Suspension**: 1000mm C8 Chain



HL-F300-PA

Polished aluminium square ceiling lantern, complete with bevelled glass.

Wiring: 1x B22 (BC), 60 watt maximum globe holder(s).

Weight: 6.3Kg Width: 300mm Depth: 300mm Height: 380mm + Suspension: 1000mm C8 Chain



HL460

Large Bevington round ceiling lantern shown in antique bronze. Hand finished in either polished brass (-PB), old brass (-OB), black bronze (-BB), antique bronze (-AB), antique nickel (-AN), bright chrome (-BC), or powder coated (-PC).

Wiring: 3x E14 (SES), 60 watt maximum globe holder(s).

Weight: 15.0Kg Width: 460mm Depth: 460mm **Height**: 800mm + **Suspension**: 15.875 x 750mm



HL260

Small Bevington round ceiling lantern shown in polished brass. Hand finished in either polished brass (-PB), old brass (-OB), black bronze (-BB), antique bronze (-AB), antique nickel (-AN), bright chrome (-BC), or powder coated (-PC).

Wiring: 3x E14 (SES), 60 watt maximum globe holder(s).

Weight: 9.0Kg Width: 260mm Depth: 260mm Height: 530mm + Suspension: 15.875 x 750mm



HLS1004

Small St George round ceiling lantern shown in old brass. Hand finished in either polished brass (-PB), old brass (-OB), black bronze (-BB), antique bronze (-AB), antique nickel (-AN), bright chrome (-BC), bright nickel (-BN), or powder coated (-PC).

ROBERT KITTO

Wiring: 3x B15 (SBC), 60 watt maximum globe holder(s).

Weight: 7.6Kg Width: 190mm Depth: 190mm Height: 400mm + Suspension: 12.700 x 750mm





HLS1005

Medium St George round hanging lantern shown in old brass with cream candle covers.

Hand finished in either polished brass (-PB), old brass (-OB), black bronze (-BB), antique bronze (-AB), antique nickel (-AN), bright chrome (-BC), bright nickel (-BN), or powder coated (-PC).

Wiring: 3x E14 (SES), 60 watt maximum globe holder(s).

Weight: 14.1Kg Width: 340mm Depth: 340mm **Height**: 530mm + **Suspension**: 500mm C8

-AN, -BN, BC and -PC finishes have white candle covers.



Large St George round ceiling lantern shown in bright chrome with white candle covers. Hand finished in either polished brass (-PB), old brass (-OB), black bronze (-BB), antique bronze (-AB), antique nickel (-AN), bright chrome (-BC), bright nickel (-BN), or powder coated (-PC).

Wiring: 6x E14 (SES), 60 watt maximum globe holder(s).

Weight: 24.2Kg Width: 625mm Depth: 625mm **Height**: 1195mm + **Suspension**: 500mm C8

-PB, -OB, BB and -AB finishes have cream candle covers.



Ceiling - Pendants

Pendant lights give elegant and sophisticated illumination, which can be perfect for providing style and finesse to your rooms. As a popular option for both small and large rooms, pendant lights come in a range of forms and sizes, and can add a depth of character to your room. Robert Kitto have an extensive selection of hanging pendant lights that give you the freedom to experiment and get creative in your space. From smaller two or three-light hanging models, to sophisticated and elaborate chandeliers, our extensive range of pendant lights provide a comprehensive assortment of lighting options, sure to fit with any desired requirements or appearance.

Beyond form, our pendant fixtures can be finished in a number of effects, from a traditional style with polished brass or an old brass finish to add a refined, aged effect. For a more modern appearance, a bronze or chrome finish may fit best with your décor. For something timeless and minimal, see our tried and tested Gloucester or Magill series of pendant lights. These two or three-light pendant models are both basic old school designs, often completed with simple glass or metal shades. In contrast, the P10 Ascot, Albert and Flemington lights are regal, classy designs, perfect to match these styles of décor.

For larger areas, and a more opulent look, browse our range of chandeliers. Able to house a large number of lights, our chandeliers are built to last, featuring old, traditional and basket-style designs to lavishly brighten your home.

The latest in pendant lights from Robert Kitto are the Brooklyn and Staten range, featuring contemporary and intriguing designs. These lights are available in polished brass or bright chrome finishes or, for a more reserved feel, they can be finished in old brass or powder coated in matt black.

For more simple singular light fittings see our ceiling suspensions which provide good lighting and appeal, whilst occupying less space than other, more elaborate, pendant lights in our range. In addition to your choice of colour, the fitting and shade are separate, and often independent of each other, allowing increased freedom to pick the metal or glass shade to perfectly match your fitting.

No matter your pendant light preference, the extensive range and customisation from Robert Kitto is sure to have the perfect fittings for you and your home.







PD2978-3

Three light plumbing pendant, available only in galvanized bronze. Shown with 3x VIN-ST64-E27 vintage globes.

Wiring: 3x E27 (ES), 60 watt maximum globe holder(s).

Weight: 2.0Kg Width: 600mm Depth: 55mm

Height: 150mm + **Suspension**: Variable (4x extension rods) max 1150mm

Globes not included but readily available

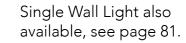
PD2978-5

Five light plumbing pendant, available only in galvanized bronze. Shown with 5x VIN-ST64-E27 vintage globes.

Wiring: 3x E27 (ES), 60 watt maximum globe holder(s).

Weight: 2.0Kg Width: 840mm Depth: 55mm

Height: 150mm + **Suspension**: 2x 1M lengths of chain







Globes not included but readily available





240mm Egyptian lead crystal basket chandelier pendant shown in nickel. Select your finish from brass (-BRASS), bronze (-BRONZE) or nickel (-NICKEL).

Wiring: 1x B22 (BC), 60 watt maximum globe holder(s).

Width: 240mm Depth: 240mm

Height: 700mm + **Suspension**: 1000mm C9 oval link chain.





400mm Egyptian lead crystal basket chandelier pendant shown in bronze. Select your finish from brass (-BRASS), bronze (-BRONZE) or nickel (-NICKEL).

Wiring: 4x B22 (BC), 60 watt maximum globe holder(s). Optional (Shown): 6x B22 (BC), 60 watt maximum globe holder(s).

Width: 400mm Depth: 400mm Height: 700mm + Suspension: 1000mm C8 heavy link chain.





CH-O600

600mm Egyptian lead crystal basket chandelier pendant shown in nickel. Select your finish from brass (-BRASS), bronze (-BRONZE) or nickel (-NICKEL).

Wiring: 6x B22 (BC), 60 watt maximum globe holder(s).

Width: 600mm Depth: 600mm

Height: 1050mm + **Suspension**: 1000mm C8 heavy link







In South Australia this product is exclusively available from Mitcham Antique Gallery









P7H132-5

Five arm Netherby pendant shown in old brass with cream candle covers. Hand finished in either polished brass (-PB), old brass (-OB), black bronze (-BB), antique bronze (-AB), antique nickel (-AN), bright chrome (-BC), or powder coated (-PC).

Wiring: 5x E14 (SES), 60 watt maximum globe holder(s).

Width: 380mm Depth: 380mm

Height: 130mm + **Suspension**: 12.7mm x 500mm

-AN, -BC and -PC finishes are made with white candle

P12U68-5

Five arm Northgate pendant shown in antique nickel with white candle covers and 5x **S901P** glass shades. Hand finished in either polished brass (-PB), black bronze (-BB), antique nickel (-AN), bright chrome (-BC).

Wiring: 5x E14 (SES), 40 watt maximum globe holder(s).

Width: 850mm Depth: 850mm

Height: 610mm + **Suspension**: 1000mm C7-04 chain

-PB and -BB finishes are made with cream candle covers.



P6FL-5

Five arm Edward pendant shown in polished brass with cream candle covers. Hand finished in either polished brass (-PB), old brass (-OB), black bronze (-BB), antique bronze (-AB), antique nickel (-AN), bright chrome (-BC).

ROBERT KITTO

Wiring: 5x E14 (SES), 40 watt maximum globe holder(s).

Weight: 6.2Kg Width: 500mm Depth: 500mm **Height**: 300mm + **Suspension**: 1000mm C3 decorative chain

-AN and -BC finishes are made with white candle covers.



P1FL-3CRS

Three arm Dover pendant shown in old brass with cream candle covers, complete with Egyptian lead crystal cups and drops. Hand finished in either polished brass (-PB), old brass (-OB), black bronze (-BB), antique bronze (-AB), antique nickel (-AN), bright nickel (-BN), bright chrome (-BC), or powder coated (-PC).

Wiring: 3x E14 (SES), 40 watt maximum globe holder(s).

Weight: 5.3Kg Width: 500mm Depth: 500mm Height: 300mm + Suspension: 1000mm C7-04 oval link chain

-AN, -BN, -BC and -PC finishes are made with white candle covers.



P10FL-7

Seven arm William pendant shown in polished brass with cream candle covers. Hand finished in either polished brass (-PB), old brass (-OB), black bronze (-BB), antique bronze (-AB), antique nickel (-AN), bright chrome (-BC), or powder coated (-PC).

Wiring: 7x E14 (SES), 40 watt maximum globe holder(s).

Width: 800mm Depth: 800mm Height: 370mm + Suspension: 1000mm C3 decorative chain

-AN, -BC and -PC finishes are made with white candle covers.

P10FL-9

Nine arm William pendant shown in polished brass with cream candle covers.

Hand finished in either polished brass (-PB), old brass (-OB), black bronze (-BB), antique bronze (-AB), antique nickel (-AN), bright chrome (-BC) or powder coated (-PC).

Wiring: 9x E14 (SES), 40 watt maximum globe holder(s).

Width: 800mm Depth: 800mm Height: 520mm + Suspension: 1000mm C3 decorative chain

> -AN, -BC and -PC finishes are made with white candle covers.





P7T2-2

Two arm Chatham pendant shown in satin nickel with two S1020-OG glass shades. Hand finished in either polished brass (-PB), old brass (-OB), black bronze (-BB), antique bronze (-AB), antique nickel (-AN), satin nickel (-SN), bright chrome (-BC) or powder coated (-PC).

Wiring: 2x B22 (BC), 60 watt maximum globe holder(s).

Width: 465mm Depth: 465mm

Height: 100mm + Suspension: 12.7mm x 750mm

P7T2-3G4GS

Three arm Clarendon pendant with 3x integrated G4GS galleries, shown in antique nickel with three \$605 glass shades. Hand finished in either polished brass (-PB), old brass (-OB), black bronze (-BB), antique bronze (-AB), antique nickel (-AN), bright chrome (-BC) or powder coated (-PC).

Wiring: 3x B22 (BC), 60 watt maximum globe holder(s).

Width: 465mm Depth: 465mm Height: 120mm + Suspension: 12.7mm x 750mm

P7T2-3DDC

Three arm Clarendon pendant with integrated decorative cups, shown in polished brass with three \$4745 glass shades. Hand finished in either polished brass (-PB), old brass (-OB), black bronze (-BB), antique bronze (-AB), antique nickel (-AN), bright chrome (-BC), or powder coated (-PC).

Wiring: 3x B22 (BC), 60 watt maximum globe holder(s).

Width: 465mm Depth: 465mm Height: 100mm +

Suspension: 12.7mm x 750mm



P-BROOKLYN-10L

Brooklyn ten light long arm pendant shown in old brass with 10x VIN-LED-G125-B22 globes. Hand finished in either polished brass (-PB), old brass (-OB), black bronze (-BB), antique bronze (-AB), antique nickel (-AN), bright chrome (-BC) or powder coated (-PC).

Wiring: 10x B22 (BC), 60 watt maximum globe holder(s).

Width: 1150mm Depth: 1150mm

Height: 575mm + Suspension: 12.7mm x 750mm

Also available as a Staten ten light, with integrated G3DS galleries (P-STATEN-10L).





P-STATEN-6L

Staten six light long arm pendant with 6x integrated G3DS galleries shown in bright chrome with 6x SPH150-OG glass shades. Hand finished in either polished brass (-PB), old brass (-OB), black bronze (-BB), antique bronze (-AB), antique nickel (-AN), bright chrome (-BC) or powder coated (-PC).

Wiring: 6x B22 (BC), 60 watt maximum globe holder(s).

Width: 1150mm Depth: 1150mm Height: 575mm + Suspension: 12.7mm x 750mm

Also available as a Brooklyn six light,

(P-BROOKLYN-6L).

P6R3-4L

Murray four long arm pendant shown in antique nickel with 4x **\$152-BL** black linen shades. Hand finished in either polished brass (-PB), old brass (-OB), black bronze (-BB), antique bronze (-AB), antique nickel (-AN), bright chrome (-BC), or powder coated (-PC).

ROBERT KITTO

Wiring: 4x B22 (BC), 60 watt maximum globe holder(s).

Weight: 3.1Kg Width: 520mm Depth: 520mm

Suspension: 12.700mm x 750mm Also available as a three arm pendant (P6R3-3L), and as a five arm pendant

(P6R3-5L).





P-STATEN-3

Staten three light pendant with 3x integrated G3DS galleries shown in powder coated matt black with 3x SPH150-OG glass shades. Hand finished in either polished brass (-PB), old brass (-OB), black bronze (-BB), antique bronze (-AB), antique nickel (-AN), bright chrome (-BC) or powder coated (-PC).

Wiring: 6x B22 (BC), 60 watt maximum globe holder(s).

Width: 1150mm Depth: 1150mm

Height: 575mm + Suspension: 12.7mm x

750mm

Also available as a Brooklyn three light, (P-BROOKLYN-3).

P-BROOKLYN-4

Brooklyn four light pendant shown in powder coated matt black with 4x VIN-T9-60-B22 globes. Hand finished in either polished brass (-PB), old brass (-OB), black bronze (-BB), antique bronze (-AB), antique nickel (-AN), bright chrome (-BC) or powder coated (-PC).

Wiring: 4x B22 (BC), 60 watt maximum globe holder(s).

Width: 1150mm Depth: 1150mm

Height: 575mm + Suspension: 12.7mm x 750mm

Also available as a Staten four light, with integrated G3DS galleries (P-STATEN-4).



P-BROOKLYN-2

Brooklyn two light pendant shown in antique bronze with 2x VIN-LED-ST64-B22 globes. Hand finished in either polished brass (-PB), old brass (-OB), black bronze (-BB), antique bronze (-AB), antique nickel (-AN), bright chrome (-BC) or powder coated (-PC).

Wiring: 2x B22 (BC), 60 watt maximum globe holder(s).

Width: 1150mm Depth: 1150mm

Height: 575mm + **Suspension**: 12.7mm x 750mm

Also available as a Staten two light, with integrated G3DS galleries, (P-STATEN-2).







P-VER5

Five light Verandah straight pendant shown in antique bronze with four **\$152-WL** linen shades.

Hand finished in either antique bronze (-AB) or antique nickel (-AN).

Wiring: 5x B22 (BC), 60 watt maximum globe holder(s).

Width: 1570mm **Depth**: 515mm **Height**: 860mm + **Suspension**: 12.7mm x 500mm

(In NSW, this product is available exclusively from Magins Classical Lighting).



P-VER6







P-TWICK8-G2GS

Eight light Twickenham round pendant with 8x integrated **G2GS** galleries, shown in antique nickel with eight **S1801C** glass shades. Hand finished in either antique bronze (-AB) or antique nickel (-AN).

Wiring: 8x B22 (BC), 60 watt maximum globe holder(s).

Width: 1150mm Depth: 1150mm Height: 820mm + Suspension: 12.7mm x 500mm





P-TWICK3S-G2GS Three light Twickenham straight pendant with 2x integrated **G2GS** galleries shown in antique nickel with three **\$1017C** glass shades and finished in either antique bronze (-AB) or antique nickel (-AN). Wiring: 3x B22 (BC), 60 watt maximum globe Width: 800mm Depth: 800mm **Height**: 100mm + **Suspension**: 2x 12.7mm x 750mm

galleries, shown in antique bronze with two \$1017C glass shades. Hand finished in either antique bronze (-AB) or antique nickel (-AN).





P-GLO-3G4DS

Gloucester three light pendant with 3x integrated G4DS galleries shown in antique nickel with 3x \$1550 ribbed glass shades. Hand finished in either polished brass (-PB) old brass (-OB), black bronze (-BB), antique bronze (-AB), antique nickel (-AN), bright chrome (-BC), or powder coated (-PC).

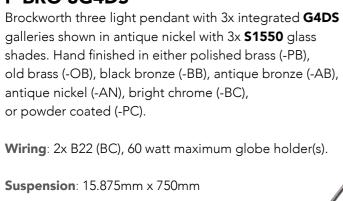
Wiring: 3x B22 (BC), 60 watt maximum globe holder(s).

Width: 1200mm Depth: 100mm

Height: 145mm + Suspension: 2x 19.050mm x 750mm (spaced 500mm apart)



P-BRO-3G4DS



ROBERT KITTO



P35H44-3

Highgate three light pendant shown in satin nickel with 3x SML14-SN shades. Hand finished in either old brass (-OB), antique bronze (-AB), satin nickel (-SN) or powder coated (-PC).



P35-3

Magill three light pendant shown in old brass with 3x SML14 old brass shades. Hand finished in either old brass (-OB), antique bronze (-AB), satin nickel (-SN), or powder coated (-PC). Wiring: 3x B22 (BC), 60 watt maximum globe holder(s). Width: 1380mm Depth: 50mm **Height**: 225mm + **Suspension**: 15.875mm x 750mm

P35-2







P7T3-2G2DS

Whitmore two light pendant with 2x integrated G2DS galleries shown in polished brass with 2x SGC12-G glass shades. Hand finished in either polished brass (-PB) old brass (-OB), black bronze (-BB), antique bronze (-AB), antique nickel (-AN), bright chrome (-BC) or powder coated (-PC).

Wiring: 2x B22 (BC), 60 watt maximum globe holder(s).

Width: 760mm Depth: 70mm
Height: 445mm +
Suspension: 12.700mm x 500mm

Also available as a three light pendant (P7T5-3G2DS)
Width: 1200mm







P7T5D-3G2DS Stirling three light pendant with 3x integrated **G2DS** galleries shown in antique bronze with 3x SGC12-OG glass shades. Hand finished in either polished brass (-PB) old brass (-OB), black bronze (-BB), antique bronze (-AB), antique nickel (-AN), bright chrome (-BC), or powder coated (-PC). Wiring: 3x B22 (BC), 60 watt maximum globe holder(s). Width: 1200mm Depth: 70mm Height: 370mm + Suspension: 15.875mm x 500mm



Fulham three arm pendant shown in satin nickel with 3x **S310** glass shades. Hand finished in either polished brass (-PB), old brass (-OB), black bronze (-BB), antique bronze (-AB), antique nickel (-AN), satin nickel (-SN), or bright chrome (-BC).

Wiring: 3x B22 (BC), 60 watt maximum globe holder(s).

Width: 500mm Depth: 500mm

Height: 120mm + Suspension: 12.700mm x 500mm



P8SN-3

McLaren three arm pendant shown in antique bronze with 3x **S310** glass shades. Hand finished in either polished brass (-PB), old brass (-OB), black bronze (-BB), antique bronze (-AB), antique nickel (-AN), satin nickel (-SN), or bright chrome (-BC).

Wiring: 3x B22 (BC), 60 watt maximum globe holder(s).

> Width: 500mm Depth: 500mm Height: 160mm + Suspension: 12.700mm x 500mm



P8SN-5

McLaren five arm pendant shown in black bronze with 5x G2 black bronze galleries and 5x **\$2170** glass shades. Hand finished in either polished brass (-PB), old brass (-OB), black bronze (-BB), antique bronze (-AB), antique nickel (-AN), satin nickel (-SN), or bright chrome (-BC).

Wiring: 5x B22 (BC), 60 watt maximum globe holder(s).

Width: 500mm Depth: 500mm

Height: 160mm +

Suspension: 12.700mm x 500mm





P8F2-2G2GS

Lindfield two arm pendant with 2x integrated **G2GS** galleries, shown in antique nickel with 2x **S8044-9** ribbed glass shades. Hand finished in either polished brass (-PB), old brass (-OB), black bronze (-BB), antique bronze (-AB), antique nickel (-AN), bright chrome (-BC), or powder coated (-PC).

Wiring: 2x B22 (BC), 60 watt maximum globe holder(s).

Width: 510mm Depth: 80mm Height: 150mm + Suspension: 19.050mm x 750mm (fluted).

P8F2-3G2GS

Lindfield three arm pendant with 3x integrated **G2GS** galleries, shown in old brass with 3x **S8044-6** ribbed glass shades. Hand finished in either polished brass (-PB), old brass (-OB), black bronze (-BB), antique bronze (-AB), antique nickel (-AN), bright chrome (-BC), or powder coated (-PC).

Wiring: 3x B22 (BC), 60 watt maximum globe holder(s).

Width: 510mm Depth: 510mm Height: 150mm + Suspension: 19.050mm x 750mm (fluted).



P8P2-4G2GS

Killara four arm pendant with 4x integrated **G2GS** galleries, shown in old brass with 4x **S8044-6** ribbed glass shades. Hand finished in either polished brass (-PB), old brass (-OB), black bronze (-BB), antique bronze (-AB), antique nickel (-AN), bright chrome (-BC), or powder coated (-PC).

Wiring: 4x B22 (BC), 60 watt maximum globe holder(s).

Width: 510mm Depth: 510mm

Height: 150mm + Suspension: 19.050mm x 750mm (patterned).



P8H2-3

Paddington three arm pendant shown in antique bronze with 3x **G2** antique bronze galleries and 3x **S2515** ribbed glass shades. Hand finished in either polished brass (-PB), old brass (-OB), black bronze (-BB), antique bronze (-AB), antique nickel (-AN), bright chrome (-BC), or powder coated (-PC).

Wiring: 3x B22 (BC), 60 watt maximum globe holder(s).

Width: 465mm Depth: 465mm Height: 150mm + Suspension: 19.050mm x 750mm





P7S-3D

Gilles three arm pendant shown in polished brass with 3x \$1702 glass shades. Hand finished in either polished brass (-PB), old brass (-OB), black bronze (-BB), antique bronze (-AB), antique nickel (-AN), bright chrome (-BC) or powder coated (-PC).

Wiring: 3x B22 (BC), 60 watt maximum globe holder(s).

Width: 560mm Depth: 560mm Height: 170mm + Suspension: 12.700mm x 750mm Also available as a two arm (P7S-2D) and as a five arm (P7S-5D).

P10H377-3

Leabrook three arm pendant shown in polished brass with 3x G2F polished brass galleries and 3x **\$93254** glass shades. Hand finished in either polished brass (-PB), old brass (-OB), black bronze (-BB), antique bronze (-AB), antique nickel (-AN), bright chrome (-BC), or powder coated (-PC).

Wiring: 3x B22 (BC), 60 watt maximum globe holder(s).

> Width: 560mm Depth: 560mm Height: 230mm + Suspension: 12.700mm x 750mm Also available as a five arm (P10H337-5).



P7S-3

Gilbert three arm pendant shown in polished brass with 3x **\$1700** glass shades. Hand finished in either polished brass (-PB), old brass (-OB), black bronze (-BB), antique bronze (-AB), antique nickel (-AN), bright chrome (-BC), or powder coated (-PC).

Wiring: 3x B22 (BC), 60 watt maximum globe holder(s).

Width: 560mm Depth: 560mm Height: 170mm + Suspension: 12.700mm x 750mm Also available as a two arm (P7S-2) and as a five arm (P7S-5).

P7F-3

Fisher three arm pendant shown in polished brass with 3x \$92137 glass shades. Hand finished in either polished brass (-PB), old brass (-OB), black bronze (-BB), antique bronze (-AB), antique nickel (-AN), bright chrome (-BC) or powder coated (-PC).

Wiring: 2x B22 (BC), 60 watt maximum globe holder(s).

Width: 400mm Depth: 400mm Height: 130mm + Suspension: 12.700mm x 750mm Also available as a two arm (P7F-2) and as a five arm (P7F-5)



P8MD-5

Grange five arm pendant shown in polished brass with 5x \$92720 glass shades. Hand finished in either polished brass (-PB), old brass (-OB), black bronze (-BB), antique bronze (-AB), antique nickel (-AN), bright chrome (-BC) or powder coated (-PC)

Wiring: 5x B22 (BC), 60 watt maximum globe holder(s)

Width: 590mm Depth: 590mm Height: 240mm + Suspension: 12.700mm x 750mm, Also available as a three arm (P8MD-3) and as a two arm (P8MD-2)



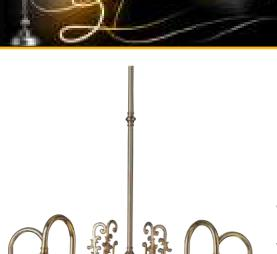
P5D67-2

Liverpool two arm pendant shown in polished brass with 2x **G2F** polished brass galleries and 2x **S2758** glass shades. Hand finished in either polished brass (-PB), old brass (-OB), black bronze (-BB), antique bronze (-AB), antique nickel (-AN), or bright chrome (-BC).

Wiring: 2x B22 (BC), 60 watt maximum globe holder(s).

Width: 500mm Depth: 500mm Height: 280mm + Suspension: 12.700mm x 750mm, Available as a three arm (P5D67-3) and as a five arm (P5D67-5).





P8UGS-5

Frome five arm pendant shown in polished brass with 5x **G2F** polished brass galleries and 5x **S2758** glass shades. Hand finished in either polished brass (-PB), old brass (-OB), black bronze (-BB), antique bronze (-AB), antique nickel (-AN), or bright chrome (-BC).

Wiring: 5x B22 (BC), 60 watt maximum globe holder(s).

Width: 640mm Depth: 640mm

Height: 175mm + **Suspension**: 12.700mm x 750mm,

Also available as a three arm (P8UGS-3).



Currie three arm pendant shown in polished brass with 3x **\$1701** glass shades. Hand finished in either polished brass (-PB), old brass (-OB), black bronze (-BB), antique bronze (-AB), antique nickel (-AN), bright chrome (-BC).

Wiring: 3x B22 (BC), 60 watt maximum globe holder(s).

Width: 435mm Depth: 435mm Height: 290mm + Suspension: 12.700mm x 750mm,

Also available as a two arm (P7G-2D) and as a five arm (P7G-5D).



P7G-3DS

Hindley three arm pendant shown in polished brass with 3x **G2** polished brass galleries and 3x **S93039** glass shades. Hand finished in either polished brass (-PB), old brass (-OB), black bronze (-BB), antique bronze (-AB), antique nickel (-AN), bright chrome (-BC).

Wiring: 3x B22 (BC), 60 watt maximum globe holder(s).

Width: 435mm Depth: 435mm

Height: 290mm + Suspension: 12.700mm x 750mm

Also available as a two arm (P7G-2DS) and as a five arm (P7G-5DS).



P7G-3DST

Kingston three arm pendant shown in polished brass with 3x **G2F** polished brass galleries and 3x **S2740** glass shades. Hand finished in either polished brass (-PB), old brass (-OB), black bronze (-BB), antique bronze (-AB), antique nickel (-AN), bright chrome (-BC), or powder coated (-PC).

Wiring: 3x B22 (BC), 60 watt maximum globe holder(s).

Width: 435mm Depth: 435mm

Height: 290mm + Suspension: 12.700mm x 750mm

Also available as a two arm (P7G-2DST) and as a five arm (P7G-5DST).



Waymouth three arm pendant shown in polished brass with 3x **G2F** polished brass galleries and 3x **S7598** glass shades. Hand finished in either polished brass (-PB), old brass (-OB), black bronze (-BB), antique bronze (-AB), antique nickel (-AN), bright chrome (-BC), or powder coated (-PC).

Wiring: 3x B22 (BC), 60 watt maximum globe holder(s).

Width: 435mm Depth: 435mm Height: 290mm + Suspension: 12.700mm x 750mm,

Also available as a two arm (P7G-2) and as a five arm (P7G-5).









P12U12-9

Angas nine arm pendant shown in polished brass with 9x **G4** polished brass galleries and 9x **SPH250-AE** glass shades. Hand finished in either polished brass (-PB), old brass (-OB), black bronze (-BB), antique bronze (-AB), antique nickel (-AN), bright chrome (-BC), or powder coated (-PC).

Wiring: 9x B22 (BC), 60 watt maximum globe holder(s).

Width: 760mm Depth: 760mm

Height: 540mm + **Suspension**: 19.050mm x 1000mm

Also available as a one tier pendant with 3, 5 or 7 arms, (see page 282).



P12U34-7

Grenfell seven arm pendant shown in polished brass with 7x **G4** polished brass galleries and 7x **SPH250-AE** glass shades. Hand finished in either polished brass (-PB), old brass (-OB), black bronze (-BB), antique bronze (-AB), antique nickel (-AN), bright chrome (-BC), or powder coated (-PC).

Wiring: 7x B22 (BC), 60 watt maximum globe holder(s).

Width: 760mm Depth: 760mm

Height: 325mm +

Suspension: 19.050mm x 1000mm

Also available with 3 arms or 5 arms or as a two tier 9 arm, P12U34-3, P12U34-5 and P12U34-9 respectively.

P12U34-5DG4GS

Keswick five arm pendant with 5x integrated **G4GS** galleries shown in polished brass with 5x **SPH250-AE** glass shades. Hand finished in either polished brass (-PB), old brass (-OB), black bronze (-BB), antique bronze (-AB), antique nickel (-AN), or bright chrome (-BC).

Wiring: 5x B22 (BC), 60 watt maximum globe holder(s).

Width: 760mm Depth: 760mm Height: 630mm + Suspension: 19.050mm × 750mm.







P10U8-3 P10U8S-3

Wakefield three arm pendant shown in polished brass with 3x **G4** polished brass galleries and 3x **SPH200-OG** glass shades. Hand finished in either polished brass (-PB), old brass (-OB), black bronze (-BB), antique bronze (-AB), antique nickel (-AN), bright chrome (-BC), or powder coated (-PC).

Wiring: 3x B22 (BC), 60 watt maximum globe holder(s).

Width: 560mm Depth: 560mm Height: 275mm + Suspension: 19.050mm x 1000mm, Available as a 2 arm (P10U8-2) or as a 5 arm (P10U8-5).

Devonshire three arm pendant shown in polished brass with 3x **\$4745** glass shades. Hand finished in either polished brass (-PB), old brass (-OB), black bronze (-BB), antique bronze (-AB), antique nickel (-AN), or bright chrome (-BC).

Wiring: 3x B22 (BC), 60 watt maximum globe holder(s).

Width: 560mm Depth: 560mm Height: 275mm + **Suspension**: 19.050mm x 1000mm Also available as a 2 arm (P10U8S-2) or as a 5 arm (P10U8S-5).

P8U8-3D

Flinders three arm pendant shown in polished brass with 3x G4 polished brass galleries and 3x SPH200-AE glass shades. Hand finished in either polished brass (-PB), old brass (-OB), black bronze (-BB), antique bronze (-AB), antique nickel (-AN), or bright chrome (-BC).

Wiring: 3x B22 (BC), 60 watt maximum globe holder(s).

Width: 560mm Depth: 560mm

Height: 275mm + Suspension: 19.050mm x 1000mm,

Also available as a 2 arm (P8U8-2D) or as a 5 arm (P8U8-5D).

P7U6-3D

Halifax three arm pendant shown in polished brass with 3x G3 polished brass galleries and 3x SPH150-AE glass shades. Hand finished in either polished brass (-PB), old brass (-OB), black bronze (-BB), antique bronze (-AB), antique nickel (-AN), or bright chrome (-BC).

Wiring: 3x B22 (BC), 60 watt maximum globe holder(s).

Width: 425mm Depth: 425mm Height: 185mm + Suspension: 12.700mm x 750mm,

Available as a 2 arm (P7U6-2D) or as a 5 arm (P7U6-5D).



P8U384-3

Leigh three arm pendant shown in polished brass with 3x **S92426** glass shades. Hand finished in either polished brass (-PB), old brass (-OB), black bronze (-BB), antique bronze (-AB), antique nickel (-AN), bright chrome (-BC), or powder coated (-PC).

Wiring: 3x B22 (BC), 60 watt maximum globe holder(s).

P7U4-3

Morphett three arm pendant shown in polished brass with 3x

G2 polished brass galleries and 3x \$3004 glass shades. Hand finished in either polished brass (-PB), old brass (-OB), black bronze (-BB), antique bronze (-AB), antique nickel (-AN), bright chrome (-BC),

Wiring: 3x B22 (BC), 60 watt maximum globe holder(s).

or powder coated (-PC).

Width: 370mm Depth: 370mm Height: 170mm +

Suspension: 12.700mm x 750mm,

Also available as a 5 arm

(P7U4-5).

Width: 370mm Depth: 370mm Height: 170mm + Suspension: 12.700mm x 750mm.

P7U6-3

Carrington three arm pendant shown in polished brass with 3x **G3** polished brass galleries and 3x **SPH150-OG** shades. Hand finished in either polished brass (-PB), old brass (-OB), black bronze (-BB), antique bronze (-AB), antique nickel (-AN), bright chrome (-BC), or powder coated (-PC).

Wiring: 3x B22 (BC), 60 watt maximum globe holder(s).

Width: 425mm Depth: 425mm Height: 185mm + Suspension: 12.700mm x







P12U12-5

Angas five arm pendant shown in polished brass with 5x **G4** polished brass galleries and 5x SPH250-OG glass shades. Hand finished in either polished brass (-PB), old brass (-OB), black bronze (-BB), antique bronze (-AB), antique nickel (-AN), bright chrome (-BC), or powder coated (-PC).

Wiring: 5x B22 (BC), 60 watt maximum globe holder(s).

Width: 760mm Depth: 760mm Height: 320mm +

Suspension: 19.050mm x 1000mm, Also available as a 3 arm (P12U12-3) or as a 7 arm (P12U12-7) and as a nine arm two tier pendant (P12U12-9, see page 278).



P14U16-5G4GS

Richmond five arm pendant with 5x integrated **G4GS** galleries shown in polished brass with 5x SPH250-AE glass shades. Hand finished in either polished brass (-PB), old brass (-OB), black bronze (-BB), antique bronze (-AB), antique nickel (-AN), or bright chrome (-BC).

ROBERT KITTO

Wiring: 5x B22 (BC), 60 watt maximum globe holder(s). Width: 940mm Depth: 940mm

Height: 320mm + Suspension: 19.050mm x 1000mm.

Also available as a 3 arm (P14U14-3) or as a 7 arm (P14U14-7) and available as a nine arm two tier pendant (P14U14-9) and a twelve arm two tier pendant (P14U14-12).





P12U348-5

Chesser five arm pendant shown in polished brass with 5x G4 polished brass galleries and 5x SPH200-OG glass shades. Hand finished in either polished brass (-PB), old brass (-OB), black bronze (-BB), antique bronze (-AB), antique nickel (-AN), bright chrome (-BC), or powder coated (-PC).

Wiring: 5x B22 (BC), 60 watt maximum globe holder(s).

Width: 620mm Depth: 620mm Height: 300mm +

Suspension: 19.050mm x 750mm, Also available as a 3 arm (P12U348-3)

or as a 7 arm (P12U348-7).

P10U8-5DSC

Nelson five arm pendant shown in polished brass with 5x **G4** polished brass galleries and 5x SPH200-AE glass shades. Hand finished in either polished brass (-PB), old brass (-OB), black bronze (-BB), antique bronze (-AB), antique nickel (-AN), or bright chrome (-BC).

Wiring: 5x B22 (BC), 60 watt maximum globe holder(s).

Width: 600mm Depth: 600mm Height: 265mm + Suspension: 19.050mm x 1000mm

Also available as a 3 arm (P10U8-3).



P8A52-3G2GS

Cleveland three arm pendant with 3x integrated **G2GS** galleries shown in polished brass with 3x **S2170** glass shades. Hand finished in either polished brass (-PB), old brass (-OB), black bronze (-BB), antique bronze (-AB), antique nickel (-AN), or bright chrome (-BC).

Wiring: 3x B22 (BC), 60 watt maximum globe holder(s).

Width: 710mm Depth: 710mm

Height: 330mm + **Suspension**: 12.700mm x 750mm, Also available as a two arm (P8A52-2), a four arm (P8A52-4) and as a five arm (P8A52-5)



ROBERT KITTO

P12H351-5G4GS

Tusmore five arm pendant with 5x integrated **G4GS** galleries shown in polished brass with 5x **SPH200-AE** glass shades. Hand finished in either polished brass (-PB), old brass (-OB), black bronze (-BB), antique bronze (-AB), antique nickel (-AN), or bright chrome (-BC).

Wiring: 5x B22 (BC), 60 watt maximum globe holder(s),

Width: 680mm Depth: 680mm Height: 480mm + Suspension: 19.050mm x 750mm, Also available as a three arm (P12H351-3).



P10CW-3G4GS

Clifton three arm pendant with 3x integrated **G4GS** galleries, shown in polished brass with 3x **\$605** glass shades. Hand finished in either polished brass (-PB), old brass (-OB), black bronze (-BB), antique bronze (-AB), antique nickel (-AN), or bright chrome (-BC).

Wiring: 3x B22 (BC), 60 watt maximum globe holder(s).

Weight: 4.XKg Width: 680mm Depth: 680mm Height: 470mm + Suspension: 12.700mm x 300mm, Also available as a two arm (P10CW-2) and as a four arm (P10CW-4).



P10A51CW-5G2GS

Malvern five arm pendant with 5x integrated **G2GS** galleries, shown in polished brass with 5x **S3133** glass shades. Hand finished in either polished brass (-PB), old brass (-OB), black bronze (-BB), antique bronze (-AB), antique nickel (-AN), or bright chrome (-BC).

Wiring: 5x B22 (BC), 60 watt maximum globe holder(s).

Weight: 6.5Kg Width: 700mm Depth: 700mm
Height: 680mm + Suspension: 12.700mm x 300mm,
Also available as a two arm (P10A51CW-2) and as a three arm (P10A51CW-3).



P12H246-5



P10H221-5

Kensington five arm pendant shown in polished brass with 5x G4G polished brass galleries and 5x **\$603** glass shades. Hand finished in either polished brass (-PB), old brass (-OB), black bronze (-BB), antique bronze (-AB), antique nickel (-AN), or bright chrome (-BC). Wiring: 5x B22 (BC), 60 watt maximum globe holder(s). Weight: 8.5Kg Width: 640mm Depth: 640mm Height: 380mm + Suspension: 19.050mm x 750mm, Also available as a three arm (P10H221-3).



P14H245-5G4GS

Trinity five arm pendant with 5x integrated **G4GS** galleries, shown in old brass with 5x **S602** glass shades. Hand finished in either polished brass (-PB), old brass (-OB), black bronze (-BB), antique bronze (-AB), antique nickel (-AN), or bright chrome (-BC).

Wiring: 5x B22 (BC), 60 watt maximum globe holder(s).

Weight: 11.5Kg Width: 630mm Depth: 630mm Height: 400mm + Suspension: 19.050mm x 750mm, Also available as a three arm (P14H245-3).





Burnside three arm pendant shown in polished brass with 3x G2F polished brass galleries and 3x \$96930 glass shades. Hand finished in either polished brass (-PB), old brass (-OB), black bronze (-BB), antique bronze (-AB), antique nickel (-AN), or bright chrome (-BC).

Wiring: 3x B22 (BC), 60 watt maximum globe holder(s).

Weight: 4.0Kg Width: 470mm Depth: 470mm Height: 400mm + Suspension: 12.700mm x 750mm, Also available as a five arm (P10FH190-5).



P8FH191-3

Norwood three arm pendant shown in polished brass with 3x **\$163** glass shades. Hand finished in either polished brass (-PB), old brass (-OB), black bronze (-BB), antique bronze (-AB), antique nickel (-AN), or bright chrome (-BC).

Wiring: 3x B22 (BC), 60 watt maximum globe holder(s).

Weight: 3.5Kg Width: 470mm Depth: 470mm Height: 370mm + Suspension: 12.700mm x 750mm, Also available as a five arm (P8FH191-5).



P35A50-2G2FS

Hawthorn two arm pendant with 2x integrated G2FS galleries, shown in polished brass with 2x S930 glass shades. Hand finished in either polished brass (-PB), old brass (-OB), black bronze (-BB), antique bronze (-AB), antique nickel (-AN), or bright chrome (-BC).

Wiring: 2x B22 (BC), 60 watt maximum globe holder(s).

Weight: 2.5Kg Width: 640mm Depth: 65mm Height: 190mm + Suspension: 12.700mm x 750mm, Also available as a three, four or five arm pendant. (P35A50-3 P35A50-4, P35A50-5 respectively).



P35A53-3G4GS

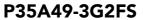
Aldgate three arm pendant with 3x integrated **G4GS** galleries, shown in polished brass with 3x **\$601** glass shades. Hand finished in either polished brass (-PB), old brass (-OB), black bronze (-BB), antique bronze (-AB), antique nickel (-AN), or bright chrome (-BC).

Wiring: 3x B22 (BC), 60 watt maximum globe holder(s).

Weight: 3.0Kg Width: 500mm Depth: 500mm

Height: 380mm +

Suspension: 12.700mm x 750mm, Also available as a two, four or five arm pendant (P35A53-2, P35A53-4, P35A53-5 respectively).



Conway three arm pendant with 3x integrated G2FS galleries, shown in polished brass with 3x \$93036 glass shades. Hand finished in either polished brass (-PB), old brass (-OB), black bronze (-BB),

antique bronze (-AB), antique nickel (-AN), or bright chrome (-BC).

Wiring: 3x B22 (BC), 60 watt maximum globe holder(s).

Weight: 5.5Kg Width: 500mm Depth: 500mm Height: 380mm + Suspension: 12.700mm x 750mm Also available as a two, four or five arm pendant (P35A49-2 P35A49-4, P35A49-5 respectively).





Glenelg three arm pendant shown in polished brass with 3x **G2F** polished brass galleries and 3x **S93039** glass shades. Hand finished in either polished brass (-PB), old brass (-OB), black bronze (-BB), antique bronze (-AB), antique nickel (-AN), or bright chrome (-BC).

Wiring: 3x B22 (BC), 60 watt maximum globe holder(s).

Weight: 6.0Kg Width: 580mm Depth: 580mm Height: 240mm + Suspension: 19.050mm x 1000mm Also available as a five arm pendant (P10FH288-5).



P8FH228-3

(P8FH228-5).

Brighton three arm pendant shown in polished brass with 3x **\$505** glass shades. Hand finished in either polished brass (-PB), old brass (-OB), black bronze (-BB), antique bronze (-AB), antique nickel (-AN), or bright chrome (-BC).

Wiring: 3x B22 (BC), 60 watt maximum globe holder(s).

Weight: 5.0Kg Width: 580mm Depth: 580mm Height: 240mm + Suspension: 12.700mm x 750mm Also available as a five arm pendant



P10H299-3

Ascot three arm pendant shown in old brass with 3x **G2F** old brass galleries and 3x **\$1509** glass shades. Hand finished in either polished brass (-PB),old brass (-OB), black bronze (-BB), antique bronze (-AB), antique nickel (-AN), or bright chrome (-BC).

Wiring: 3x B22 (BC), 60 watt maximum globe holder(s).

Weight: 4.0Kg Width: 520mm Depth: 520mm Height: 250mm + Suspension: 19.050mm x 750mm Also available as a five arm pendant (P10FH299-5).



P10H300-5

Flemington five arm pendant shown in antique bronze with 5x **G4G** antique bronze galleries and 5x **\$706** glass shades. Hand finished in either polished brass (-PB), old brass (-OB), black bronze (-BB), antique bronze (-AB), antique nickel (-AN), or bright chrome (-BC).

Wiring: 5x B22 (BC), 60 watt maximum globe holder(s).

Weight: 7.5Kg Width: 720mm Depth: 720mm Height: 290mm + Suspension: 19.050mm x 750mm





Walkerville three arm pendant shown in old brass with 3x G3 old brass galleries and 3x \$1060 glass shades. Hand finished in either polished brass (-PB), old brass (-OB), black bronze (-BB), antique bronze (-AB), antique nickel (-AN), or bright chrome (-BC).

Wiring: 3x B22 (BC), 60 watt maximum globe holder(s).

Weight: 4.5Kg Width: 295mm Depth: 295mm **Height**: 110mm + **Suspension**: 12.700mm x 750mm



P8H551-3G3GS

Veneto three arm Italian die cast pendant with 3x integrated **G3GS** galleries, shown in old brass with 3x \$1060 glass shades. Hand finished in either polished brass (-PB), old brass (-OB), black bronze (-BB), antique bronze (-AB), antique nickel (-AN), or bright chrome (-BC).

> Wiring: 3x B22 (BC), 60 watt maximum globe holder(s).

Weight: 6.0Kg Width: 360mm Depth: 360mm Height: 240mm + Suspension: 19.050mm x 750mm (patterned),

Available with candle globe holders instead of gas galleries as the Rosaline model, (P8H551-3CB22), suits shade, and as the Juliet model, with E14 globe holders, (P8H551-3CNDL).



P8H553-5G4GS

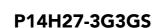
Verona five arm Italian die cast pendant with 5x integrated **G4GS** galleries, shown in old brass with 5x SVL1 glass shades. Hand finished in either polished brass (-PB), old brass (-OB), black bronze (-BB), antique bronze (-AB), antique nickel (-AN), or bright chrome (-BC).

Wiring: 5x B22 (BC), 60 watt maximum globe

Weight: 11.0Kg Width: 680mm Depth: 680mm Height: 320mm + Suspension: 19.050mm x 750mm (patterned),

> Available with candle globe holders instead of gas galleries as the Mercutio model, (P8H553-5CB22), suits shade and with B15 globe holders as the Romeo model, (P8H553-5CNDL)





Winged Siren three light pendant with 3x integrated **G3GS** galleries, shown in bright nickel with 3x \$1060 glass shades. Hand finished in either polished brass (-PB), or bright nickel (-BN). Other finishes available.

Wiring: 3x B22 (BC), 60 watt maximum globe holder(s).

Weight: 11.0Kg Width: 680mm Depth: 680mm

Height: 320mm + Suspension: 19.050 x 1000mm (patterned).



P14H463-3G3S

Millswood three light pendant with 3x integrated **G3GS** galleries shown in black bronze with 3x **\$94029** glass shades. Hand finished in either polished brass (-PB), old brass (-OB), black bronze (-BB), antique bronze (-AB), antique nickel (-AN), or bright chrome (-BC)

Wiring: 3x B22 (BC), 60 watt maximum globe holder(s).

Weight: 7.1Kg Width: 480mm Depth: 480mm **Height**: 340mm + **Suspension**: 19.050 x 750mm





Glossary

Back plate

A metal piece which fixes to a wall or ceiling and is joined to the arm(s) of a wall light or suspension of a ceiling light. Unlike a canopy this piece is not adjustable along a tube, making a rod suspension mounted by a back plate fixed in length.

Canopy

The decorative cover piece which grips to the suspension rod or top stem above chain or cord. The purpose is to hide the terminating wires and suspension hook, at the top of the fitting.

Centre

The round metal piece which is used to terminate the wires and hold the arms of pendant lights. Often this piece is larger for fittings with more or larger arms. The piece often is covered with a decorative cup, a finial below and a column above it.

Column

A metal decorative piece above the centre of a fitting but below the suspension. Can range from tall, elaborate and ornate castings to small pressed pieces, if anything at all, in a pendant fitting.

The metalware piece of a multiple light pendant where the light sources are projected from a centre. Similarly an arm can be from the back plate of a wall bracket.

Gallery

A round metal piece attached to the arms of the fitting. Either in built before the globe holder or held by the shade ring, the round metal piece comes in various sizes and serves the purpose of holding and displaying with the aid of gallery screws a glass shade.

Shade

An attachment to a fitting covering illuminating sources to reduce, diffuse or reflect light from the source. Shades are made from glass, metal or fabric and come in various shapes and sizes sometimes with ornate patterns or decorations.

Shade Ring

A ring which tightens a gallery down, or a shade in the case of a fitting without a gallery.

<u>Suspension</u>

The top of a pendant fitting which drops the centre and arms to the desired height. Suspensions can be in the form of a rod, chain or simply restrained electrical cable. Suspensions can often be shortened upon installation to allow a fitting to correctly hang at the desired height.

Lumen

A standard unit for measuring the total quantity of visible light emitted by a source. Fittings with higher lumen outputs, are brighter than those with lower lumen outputs.

Watt

A standard unit of power or the rate of energy consumed. Fittings with lower wattages use less power for the same amount of use as a fitting with higher wattages. However watts should not be confused with lumens, watts being only a unit of

Kelvin

A standard measure of thermodynamic temperature. Used to measure light sources appearances. Lower temperatures (2000-4000) are warmer and yellower in colour, used mostly for intimate and decorative lighting, whereas higher kelvin temperatures appear whiter or bluer and are used more so in commercial settings for focus and task oriented lighting.

Die Cast

A manufacturing process where molten metal is poured in to a precisely engineered steel mould, resulting in solid and accurate metal pieces which can be extremely detailed and ornate.

Sand Cast

A manufacturing process where molten metal is poured into a mould made of sand. Compared to a die cast this allows for cheaper costs, however pieces can be slightly less precise.

A stamping process where sheet metal is put under great force between two moulding pieces. Pressed metal is stronger thinner and lighter, however it may be more prone to denting or bending.

<u>Spun</u>

A cost effective metal forming process which gives metal similar properties to pressed metal. Spinning lines, however, often have a noticeable pattern in the metalware, unlike pressed metal.

IP rating

An International Protection (IP) marking is a two digit code given to a product upon testing its ability to protect against liquid ingress and solid particles from entering the casing or frame of an object. Solids protection is rated from 0-6, where 0 is no protection and 6 is completely dust tight (no openings at all). Liquid ingress is rated from 0-8 where 0 is no protection and 8 is continuously immersible in water at least 1m deep.

Globe Holder

The base of the fitting which is wired to allow a light source to attach. On pendants there is more than one globe holder, usually fitted to the end of each arm. Ceiling lanterns and float lamps may have clusters of three four or more globe holders, close to each other.

B22 (BC)

A Bayonet Cap globe holder with a 22mm diameter. It is the most commonly used globe holder and globe base for fittings produced in Commonwealth nations including Australia.

B15 (SBC)

A Small bayonet cap globe holder with only a 15mm Powder Coated base diameter. It is less common than the B22 (BC) and usually used in clusters for lanterns and float lamps to allow smaller globes to be closer together.

An Edison Screw globe holder with a 27mm diameter, The standard European style globe holder, more common in our range of imported fittings.

E14 (SES)

A smaller size edison screw globe holder (14mm diameter). Like the small bayonet globe holder, the SES is often used in clusters, and more commonly from imported fittings.

LED

Light Emitting Diode, an energy efficient illuminating source, producing low amounts of heat, allowing for longer life spans and lower watts used per lumens output.

Incandescent

A more traditional style of globe which is low in cost. A filament is burned to produce light, which is less efficient yet can be easily dimmed to suit intimate situations and at full strength, bright enough for task oriented situations like reading.



Electroplated

A complex multi-stage process where a metal is bonded to the outside of another, typically brass in light fittings.

A durable, consistent dry painting process where metal is covered in a coloured powder and then heated to set the colour.

Chemically Treated

A treatment process to brass which darkens the finish. Old brass, black bronze and antique bronze are finishes which we offer by preparing raw brass, then chemically treating it.

Size (Height)

The total height of the fitting which is the sum of the suspension height, the fitting height and possibly the height of any shades if they extrude these dimensions. This calculation can be required to determine where back plates are used instead of a sliding canopy

The final appearance of the metalware in a fitting, resulting from hand skilled processes to the metalware's surface. The majority of our fittings are made of brass, which can be processed in various finishes. The finish includes colour and reflectiveness and can greatly affect the aesthetics of the metalware. Our standard finishes are displayed and described throughout the catalogue.

Region	Order Amount (AUD)	Cost (AUD)	Shipping Method & Time (business days)
Adelaide.	\$ 500+	Free In Store	Same Day Local Delivery
SA, VIC, Sydney and Melbourne.	\$ 500+	Free In Store	Startrack Road Express 1-2 business days ²
Brisbane, Perth and NSW.	\$ 500 - \$ 999 \$ 1000 +	\$ POA Free In Store	Startrack Road Express 3-5 business days ²
WA, QLD, TAS and Hobart.	\$ 500 +	\$ POA	Startrack Road Express 5-10 business days ²
Nation Wide	\$ 100 +	\$ 30 + GST	Startrack Air Premium 1 business day ² Items under 5 Kg & Boxed no larger than 29cm ³

Please allow for Assembly and Processing time. Built to order goods lead time varies by demand.

Pre-Assembled goods may take up to 2 days. All Items will be shipped together, no split deliveries will be made.



We only freight to commercial addresses, please ensure there will be someone available to receive your goods at your place of business,

We provide Startrack Express Pty Limited an Authority to Leave (ATL) for all consignments, so it is your responsibility to make sure someone from your organisation is able to receive goods between the hours of 09:00 - 17:00 local time, otherwise Startrack may leave goods in what they deem a safe and secure location on your premises.

Robert Kitto Pty Ltd *** Terms of Trade. ***

1. Definitions

In these terms "Company" means Robert Kitto Pty Ltd (ABN 58 008 210 526) and the "Customer" means the entity or person receiving goods and/or services from the Company.

2. Application of Terms

These terms govern the supply of goods and services by the Company to the Customer. They supersede all prior representations and agreements unless otherwise agreed in writing by the Company.

3. Delivery and Transportation

The Company will use its best efforts to supply goods or services by the date/s identified in accepted orders but does not represent or warrant that it will do so. The Company will arrange transportation of goods to the Customer at the Customers cost, unless agreed otherwise.

4. Return and Credits

No return of goods will be accepted unless the Company has previously agreed in writing. If the Company agrees to the return of goods, they must be delivered at the cost of the Customer to the Company's premises.

5. Dispatch Errors, Shortages and Breakage

The Company will not be liable for dispatch errors, shortages and breakages unless they are reported to the Company by the Customer in writing within 48 hours of goods being delivered to the address nominated by the Customer.

6. Orders

Orders must be confirmed in writing by the Customer by either by fax or e-mail. The Company will not be liable for dispatch errors for orders placed by the Customer verbally.

7. Payment

The Customer must pay the amount invoiced including any Australian Goods and Services Tax ("GST"), without setoff, within 14 days from the end of the month in which the invoice is sent to the Customer. The Customer will pay interest on overdue amounts compounding daily, at an annual rate being the ATO GIC (Australian Taxation Office General Interest Charge rate for overdue payments) from the due date until the date of payment. In addition to interest a late payment fee of \$15+GST applies to cover the Company's administrative costs. This fee will be charged once for each and every month that a Customer does not pay an invoiced amount in full. The Customer will be responsible for all costs incurred to recover the payment from the Customer on an indemnity basis.

8. Title

Title in goods passes to the Customer on payment in full for the goods. Until full payment is made, the Customer holds the goods as bailee for the Company. At any time before full payment is received, the Company may enter the premises of the Customer and take possession of the goods. If the Customer has sold goods for which the Company has not been paid in full, the Customer holds those proceeds on trust for the Company and will pay to the Company the proceeds of that sale.

9. Warranty and Liability

No warrant is given in respect of the supply or state, quality, condition or purpose of the use of any goods. The Company shall have no liability (including liability in negligence) to any person or entity for failure to supply or loss or damage consequential or otherwise suffered or incurred by any person in relation directly or indirectly to any defect, deficiency, failure or breakdown of any kind of the goods.

10. Force Majeure

Where an event or circumstance beyond the control of the Company occurs, which prevents the Company from complying with any of its obligations under these Terms of Trade, including but not limited to:-

- a force of nature;
- labour shortage;
- the temporary disconnection of power, internet and/or phone services; and
- any act or omission on the part of the Customer, its agents or employees.

The Company will not be considered in breach of these Terms of Trade or any contract between the parties to the extent that performance is prevented in these circumstances.

^{*}This is an expected delivery time frame provided by Startrack, Actual Times may vary.

Robert Kitto Pty Ltd *** Terms of Trade. ***

11.Customer Default

In the event that:

a. The Customer fails to pay when due any amount owing to the Company or breaches any other provision of these terms;

b. The Customer ceases to be able to pay its debts as they become due or to carry on business;-

Then the Company may do any or all of the following (in addition to any other rights the Company may have):

- i. Require the Customer to pay immediately all amounts invoiced or unpaid or to pay in advance of or on delivery of goods;
- ii. Suspend or cease supplying goods and services to the Customer (whether or not the Customer has ordered goods or services that have not yet been supplied): and
 - iii. Enter the Customers premises and take possession of goods for which payment has not been made.

12. Cancellation of Order

Any order placed with us may only be cancelled by the Customer with the written consent of the Company.

13. Export

The Company has no liability for duties, taxes or other amounts charged or levied by third parties on the sale of goods outside of Australia. The Customer is responsible for ascertaining what duties or taxes may be payable and ensuring that they make payment in full of those duties and taxes.

14. Governing Law

These Terms of Trade will be governed by and interpreted according to the laws of South Australia. Both parties agree to submit to the exclusive jurisdiction of South Australia.

15. Severance

If any provision set out in these Terms of Trade is held to be invalid by a Court of law, the other remaining provisions will remain valid.

16. Variation of Terms of Trade

These Terms of Trade may only be amended or varied by written agreement between the Customer and the Company.

17. Non-Assignment

The Customer may not assign any of its rights or obligations under these Terms of Trade without the Company's prior written consent.

The Company's failure, delay or neglect to enforce a term of these Terms of Trade is not to be taken as a waiver of that term or the Company's rights, or a consent to, a waiver of, or any excuse for any different, continuing, or subsequent breach.

Robert Kitto Pty Ltd Privacy Policy

This policy explains how Robert Kitto Pty Ltd collect, store, use and disclose personal information that is provided to us through our operation as a business.

This policy explains our obligations to ensure the privacy of personal information and the steps we take to ensure that the information held by us is kept private.

Please read this policy carefully. Please contact us if you have any questions.

Types of personal information collected

Robert Kitto Pty Ltd collect various types of 'personal information' from clients and third parties.

Personal information is information that identifies of is likely to identify an individual. The types of personal information Robert Kitto Pty Ltd collect includes the following:

- Name
- Address
- Telephone number
- Email address
- · Date of birth
- · Bank account and credit card details

'Sensitive information' is personal information that includes information about racial or ethnic origin, political opinion, religious beliefs, membership to groups, sexual orientation, criminal records etc. If also includes health information or biometric information. Robert Kitto Pty Ltd do not usually collect this type of information in the course of their activity however this information may be collected from time to time inadvertently.

Collection and Storage of personal information

Where possible, Robert Kitto Pty Ltd collect personal information from you directly in the course of our business engagement, usually verbally or in writing.

Personal information is obtained indirectly where it is not practicable or possible to obtain the information from you. Information may be collected through documents, research or other people. We may also collect personal information from external professionals, suppliers, contractors or agents.

We only collect, store and disclose sensitive information where it is necessary for us to do so in order to provide our services to you and if you have consented to us doing so or as the law allows us to do so.

Data storage

We store all personal information within our office in physical format and electronically as appropriate.

We endeavour to keep all information safe by taking all reasonable steps to ensure the protection of information from misuse, loss, unauthorised access, modification or unauthorised disclosure.

Purposes for collecting, storing, using and disclosing personal information

We will only collect, store, use or disclose personal information where it is necessary for us to perform our services for you and in you have consented to the use of the personal information. There may be occasions where we are bound by law to collect and disclose personal information.

Robert Kitto Pty Ltd Privacy Policy

We collect, store, use or disclose personal information to:

- · Provide our distribution and wholesale services;
- · To communicate and contact you;
- · To complete orders and deliveries;
- · For internal record keeping;
- · To provide quotes;
- · To obtain the services of third parties;
- · Where we are otherwise required or authorise to do so by law; and
- · To otherwise run our business.

Disclosures

We may disclose personal information in the following circumstances:

- · In the course of providing order and delivery information to third parties, such as couriers;
- · To insurers:
- · Others where you have provided us consent to do so.

We do not routinely disclose personal information overseas. We only disclose personal information overseas when it is specifically appropriate or relevant to providing our services for a particular customer or client.

In the event that we do have to disclose information, where it is lawful and appropriate, we ensure that the recipient is bound by an obligation of confidentiality.

We do not disclose any personal information (including your email address) to any third party for the purpose of allowing them to market their products or services to you (unless you have provided your prior express consent).

Client/Customer Rights and Access

You have the right to contact Robert Kitto Pty Ltd to correct and update any personal information we hold for you. If we refused to correct the information, we will provide you with a written notice of our refusal and how you can complain about the refusal.

Individuals have the right to contact Robert Kitto Pty Ltd to request what personal information about the individual is collected and how it is stored by Robert Kitto Pty Ltd.

Individuals have the right to contact Robert Kitto Pty Ltd to permit, consent or request to prohibit the use of personal information.

You can contact Robert Kitto Pty Ltd by writing to:

Robert Kitto Pty Ltd 50 Richmond Road Keswick SA 5035

Or emailing:

info@robertkitto.com.au

You can also call the office between 10:30 – 16:00 (ACST) on +61 8 8297 4122 Monday to Friday.

Notes:

<u>Notes:</u>

Notes: